


BOSTON COLLEGE FACT BOOK 1990-1991



BOSTON COLLEGE FACT BOOK 1990-1991



BOSTON COLLEGE FACT BOOK 1990-1991

Table of Contents

	Page
Foreword	
The University Objective	7
A Brief History of Boston College	7
A Boston College Chronology	
Boston College Profile	
Administration & Faculty	
Board of Trustee Membership	14
Board of Trustee Chairmen	
Trustee Associate Membership	
Officers of the University	
Chart of Administration	
Academic Administration	17
Department Chairmen and Chairwomen	
University Administrators	
Professional, Administrative, and Support Staff Personnel	
Faculty:	
by School and Rank	20
Full-Time Equivalent by School	
by School and Tenure Status	20
by School and Gender	21
by Highest Earned Degree and Rank	21
by Highest Earned Degree and Gender	
by Rank and Gender	
Full-Time Faculty, Teaching Fellows, and Teaching Assistants:	
by School and Department	22
Average Faculty Compensation:	
by Rank, 1981–82 through 1990-91	
by Rank, Compared to AAUP Category I Averages for 1990-91	23
Students	
Freshman Enrollment by Year and Gender (Full-Time)	
Freshman Admission Profile	
Freshman Applications, Acceptances, and Enrollment (Full-Time)	
Class of 1995 Applications, Acceptances, and Enrollees – Geographic Distribution	
Top Competitors for Highly-Rated Applicants	
Undergraduate Transfer Students:	
Applications, Acceptances, and Enrollment (Full-Time)	
by Type of Previous Institution and Gender	
Enrollment	
by School, Gender, and Full- and Part-Time, Fall 1991	
Student Credit Hours by School, 1984-85 through 1990-91	
by School, Gender, and Full- and Part-Time, Fall 1984 - 1991	
AHANA and International Enrollment by Gender, Fall 1990 and 1991	
Veteran Enrollment by Gender and Full- and Part-Time, Fall 1991	

Contents 3

	Page
Full-Time Equivalent, by School, Fall 1982 – 1991	
Undergraduate Majors by School, Fall 1980 - 1991	
Geographic Distribution of Newly Enrolled Graduate and Professional Students, Fall 1991	
Graduate Enrollment by Degree Program and Discipline, 1986-87 through 1990-91	
Summer Session Enrollment, 1982 - 1991	35
International Students and Scholars, 1990/91:	
by School	
by Class or Program	
by Gender and Program	
by Country	
Degrees Conferred:	
Undergraduate and Graduate by Degree and Gender, 1987-88 through 1990-91	
Undergraduate by Degree and Number of Majors, 1986-87 through 1990-91	
Undergraduate by Major, 1986-87 through 1990-91	
Undergraduate by School and Major, 1988-89 through 1990-91	
Graduate by School, Degree, and Primary Field, 1990-91	
Undergraduate and Graduate Financial Aid, 1986-87 through 1990/91:	
Dollars of Aid Awarded	
Number of Awards	
Undergraduate Student Graduation Rates	
Senior Survey, Spring 1991:	
Educational Plans, Class of 1991	
Academic Field of Highest Planned Degree, Class of 1991	
Long-Term Career Plans, Class of 1991	
Alumni & Development	
Boston College Alumni Clubs	
Alumni Association Board of Directors	
Alumni Awards 1991	
Regional Analysis	
Geographic Distribution	
Living Alumni by Primary School and Class	
Living Alumni by Gender and Class	
Gifts to the University, 1986-87 through 1990-91	
Individual Donors by Giving Club, 1986-87 through 1990-91	
Alumni Donors by Primary School and Class	
Physical Plant	
Buildings Related to Boston College Operations	58
Boston College Properties	
Facility Capacities	
Dining Facilities	
Offices	
Classrooms	
Summary of Building Use	
Residence Hall Capacities	
	•••••••••••••••••••••••••••••••••••••••

٩

	-	-	1
-	-	п	0
ι.	a	ч	•
		-	

Finance	
Highlights of Financial Operations, 1986-87 through 1990-91	
Condensed Balance Sheet as of May 31, 1991	
Tuition and Fees for the Ten Years Ending May 31, 1992	
Tuition Restated in 1982-84 Dollars, 1981-82 through 1991-92	
Contracts and Grants:	
New Awards Made to the University, 1990-91	
Total Accounted Expenses, 1990-91	
Source and Application of Funding, 1986-87 through 1990-91	71
Selected Awards Received, 1990-91	
Libraries & Information Technology	
Boston College Libraries	
Expenditures for Library Materials, 1986-87 through 1990-91	
Holdings by Individual Libraries	
Library Use Statistics	
Special Library Services	
John J. Burns Library of Rare Books and Special Collections	
Academic Development Center	
University Archives	
Language Laboratory	
Information Processing Support	80
Management Information Systems	81
Network Services	
Computer Center	
Athletics	····
New Athletic Director Chet Gladchuk	
Intercollegiate Athletic Accomplishments, 1990-91	
Intercollegiate Sports Participation, 1990-91	
Intramural Sports Participation, 1990-91	
Varsity Sports Records, 1986-87 through 1990-91	
Varsity Football Schedules, 1991 - 1994	
Varsity Hockey Schedule, 1991-92	
Men's Varsity Basketball Schedule, 1991-92	
Women's Varsity Basketball Schedule, 1991-92	
General Information	
Founder and Presidents	94
Honorary Degrees Awarded, 1952 – 1991	
Types of Degrees Conferred	
Honorary Degrees	
Association Memberships	
Accrediting Agencies	
Academic Department Locations	
Academic Calendars, 1991-92 and 1992–93	
Sources	
Index	
Campus Maps	

Foreword

The *Boston College Fact Book* is a summary of significant statistics gathered from various sources throughout the University. Once again, we wish to extend sincere thanks and appreciation for the excellent cooperation and assistance received from these many sources.

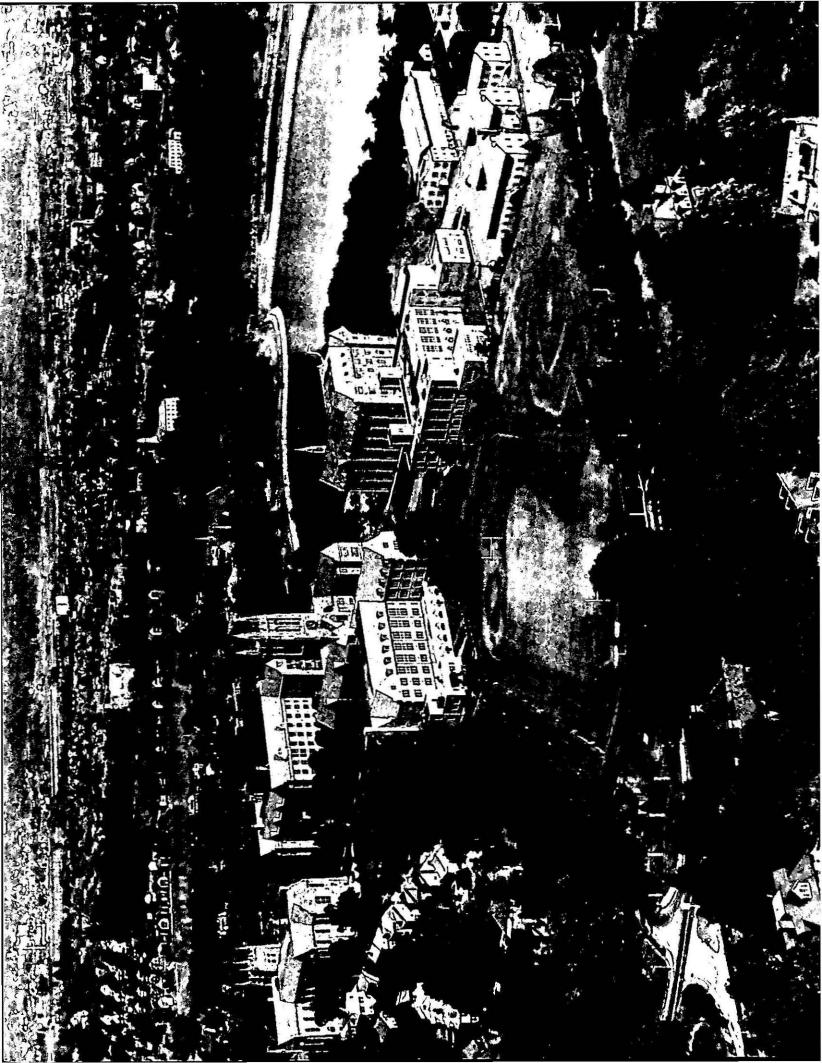
The purpose of the *Fact Book* is to produce a single-source publication and reference document touching upon and integrating all aspects of the institution's people and its operations. We do wish to point out to all users that the information presented herein was compiled at a specific time — July-September, 1991 — to reflect the Academic Year 1990-1991, as well as the most current enrollment statistics for 1991-1992.

The majority of the information is extracted from management reports produced on a regular basis by the various source offices. When reviewing the figures presented we advise you to always note the time frame referenced in the individual tables, and to contact responsible offices should you have further questions.

With this 20th edition, we continue our efforts to produce a *Fact Book* that provides both current information and an historical perspective. We welcome your comments and suggestions for additional information that might be included or improvements in the way information is presented.

James M. O'Neill & Ivy R. Dodge, Editors Office of the Executive Vice President

November, 1991



The University Objective

As a university established by the Society of Jesus, Boston College is devoted to the moral and intellectual education of its students and to the general advancement of human understanding. It is founded on the belief in God the Creator and Redeemer who, by His example and teaching, and by the unique natural faculties He has bestowed upon mankind, provides for the guidance of human life. Its Jesuit faculty, so closely associated with both the religious and humanistic aspects of the University from the beginning, particularly manifests its dedication to this comprehensive quest for truth.

It is the purpose of Boston College to cultivate the attitudes and to provide the means essential to achieve:

- respect for truth as the primary concern of the academic community;
- 2. freedom of inquiry as indispensable for attaining truth;
- 3. a faculty of competent scholars and teachers to direct the process of student development;
- 4. a curriculum that presents the content and the spirit of the liberal arts, in conjunction with academic specialization and professional education;
- 5. an intellectual reflection on religious experience and a respect for its value within the educational enterprise.

Boston College welcomes to its community all persons, regardless of race, creed, color, sex, age, or handicap who respect its vision and desire to share in fulfilling its purpose.

Source: The University Statutes

A Brief History of Boston College

Boston College was founded by the Society of Jesus in 1863, and is one of twenty-eight Jesuit colleges and universities in the United States. With three teachers and twentytwo students, the school opened its doors on September 5, 1864. At the outset and for more than seven decades of its first century, the college remained an exclusively liberal arts institution with emphasis on the Greek and Latin classics, English and modern languages and with more attention to philosophy than to the physical or social sciences. Religion of course had its place in the classroom as well as in the nonacademic life of the college. Originally located on Harrison Avenue in the South End of Boston, where it shared quarters with the Boston College High School, the College outgrew its urban setting toward the end of its first fifty years. A new location was selected in Chestnut Hill, then almost rural, and four parcels of land were acquired in 1907. A design competition for the development of the campus was won by the firm of Maginnis and Walsh, and ground was broken on June 19, 1909, for the construction of Gasson Hall. It is located on the site of the Lawrence farmhouse, in the center of the original tract of land purchased by Father Gasson, and is built largely of stone taken from the surrounding property.

Later purchases doubled the size of the property, with the addition of the upper campus in 1941, and the lower campus with the purchase of the Lawrence Basin and adjoining land in 1949. In 1974 Boston College acquired Newton College of the Sacred Heart, a mile-and-a-half from the main campus. With fifteen buildings standing on forty acres, it is now the site of the Boston College Law School, as well as several academic departments, and dormitories housing over 800 students, primarily freshmen.

Though incorporated as a University since its beginning, it was not until its second half-century that Boston College began to fill out the dimensions of its University charter. The Summer Session was inaugurated in 1924; the Graduate School of Arts and Sciences in 1925; the Law School, 1929; the Evening College, 1929; the Graduate School of Social Work, 1936; the College of Business Administration, 1938. The latter, along with its Graduate School established in 1957, is now known as The Wallace E. Carroll School of Management. The Schools of Nursing and Education were founded in 1947 and 1952, respectively. Weston Observatory, founded in 1928, was accepted as a Department of Boston College in 1947, offering courses in geophysics and geology.

The Graduate School of Arts and Sciences began programs at the doctoral level in 1952. Now courses leading to the doctorate are offered by twelve Arts and Sciences departments plus Education and Nursing. The Carroll Graduate School of Management and the Graduate School of Social Work also offer doctoral programs.

In 1927 Boston College conferred one earned bachelor's degree and fifteen master's degrees on women through the Extension Division, the precursor of the Graduate School of Arts and Sciences, the Evening College, and the Summer Session. By 1970 all undergraduate programs had become coeducational. Today women students comprise more than half of the University's enrollment.

Facing Page: An aerial photo of campus as it appeared in 1951.

Source: University Historian

A Boston College Chronology*

- **1857** Father John McElroy, S.J. purchased property in the South End of Boston for a new college.
- **1860** College building, Jesuit residence and Church of the Immaculate Conception completed.
- 1863 Gov. John A. Andrews signed the charter of Boston College, April 1. First meeting of the Boston College trustees, July 6.
- **1864** Boston College opened on September 5, with Father John Bapst, S.J. as president and Father Robert Fulton, S.J. as dean. Twenty-two students admitted.
- **1877** First Commencement. Nine students received A.B. degrees, June 28.
- 1883 The Stylus, the College literary magazine, founded.
- **1895** Boston College and Georgetown debaters held first American Jesuit intercollegiate debate at Boston College.
- **1907** Father Thomas Gasson, S.J. named president; purchased 31 acre Lawrence farm in Chestnut Hill for new campus.
- **1913** Gasson Hall completed. First graduation held at the Heights, June 18. Four classes enrolled in Gasson in September.
- **1918** Conscription and voluntary enlistment for World War I reduced the College enrollment to 125 in October, down from 671 two years earlier.
- **1919** Boston College's first major football victory, 5-3 over favored Yale at New Haven. First issue of *The Heights*, student weekly, November 17.
- **1923** Baseball team beat Holy Cross 4-1 before 30, 000 at Braves Field, June 18.
- 1924 Summer School started.
- 1925 Graduate School of Arts and Sciences started.
- **1928** Bapst library opened, the fourth of the early Maginnis and Walsh buildings. Weston Observatory, the seismological station, founded.
- **1929** Law School opened at 11 Beacon St., Boston. Evening College started as "Boston College Intown" at 126 Newbury Street, Boston.
- 1935 Greek requirement for the A.B. degree dropped.
- **1936** Graduate School of Social Work opened at Newbury Street.
- **1938** School of Management opened at Newbury Street as the "College of Business Administration."
- 1940 Cotton Bowl vs. Clemson (3-6) first bowl game.
- **1941** Cardinal O'Connell purchased the Liggett estate, the upper campus, and gave it to the College.
- **1946** To accommodate post war enrollment, army surplus barracks became dormitories on the site of present

Campion Hall; a larger office/classroom building was erected on the site of McGuinn, and a recreation building on the site of Cushing Hall.

- **1947** Construction begun on the first permanent building since the completion of Bapst in 1928, to house the College of Business Administration (occupied in September 1948). The School of Nursing opened at 126 Newbury Street.
- **1949** College acquired small reservoir (lower campus). Hockey team won national title at Colorado Springs.
- 1951 Lyons Hall was completed in July.
- **1952** The School of Education opened in September in Gasson Hall. Doctoral programs were begun in Economics, Education, and History, the beginning of increased emphasis on graduate education.
- **1954** Law School moved to St. Thomas More Hall on the Chestnut Hill campus.
- **1955** Claver, Loyola, and Xavier Halls opened, first campus residences constructed by B.C. The School of Education moved into Campion Hall.
- **1957** Graduate School of Management founded. Alumni Stadium dedicated September 21.
- **1958** Father Michael P. Walsh succeeded Father Joseph R. N. Maxwell as president, February 5. Latin no longer required for the A. B. degree. The College of Arts and Sciences Honors Program and the Scholar of the College program were begun. The original gymnasium, Roberts Center, and the first hockey rink, McHugh Forum, were opened.
- **1959** The Board of Regents, advisory to the trustees and administration, was established.
- **1960** The Nursing School occupied its campus building, Cushing Hall. Three more student residences, named for the early bishops of Boston, Cheverus, Fenwick, and Fitzpatrick, were completed.
- 1961 McElroy Commons opened.
- **1963** The Boston College Centennial Convocation was addressed by President John F. Kennedy on April 20. The Self-Study of the College of Arts and Sciences led to a new core curriculum, a reduction in the course load, election of department chairmen, the establishment of Educational Policy committees, and sabbaticals.
- **1964** Carney Hall opened. Welch, Williams, and Roncalli residences were occupied.
- 1966 Higgins Hall was dedicated in November.
- **1968** Father W. Seavey Joyce succeeded Father Michael P. Walsh as president, July 1. The Regents joined the Jesuit trustees to form the Board of Directors, October 8. The Black Talent Program was started, precursor to AHANA Student Programs.

- **1970** Women admitted for degrees in all undergraduate colleges (Sept.). The modular residences were placed on the lower campus. Pulse, an academic/ social action program, was started. The Campus School for multi-handicapped children was begun.
- **1971** The office of president of Boston College and rector of the Boston College Jesuit community were separated on January 1. Installation of Omicron Chapter, Phi Beta Kappa, April 6.
- 1972 Father J. Donald Monan succeeded Father Joyce as president, September 5. The trustees voted to eliminate the Board of Directors and to expand the Board of Trustees to include laymen, November 19. The newly structured Board of Trustees, with 35 members (13 Jesuits), elected Cornelius Owens '36 chairman. The Women's Center was established.
- **1973** The Long-Range Fiscal Planning Committee presented to the Trustees a plan for balanced budgets for the succeeding five years.
- **1974** Newton College of the Sacred Heart became part of Boston College. The announcement was made on March 11.
- **1975** The Law School moved to the Newton Campus. Edmond's Hall was occupied in September.
- **1976** The New Heights Advancement Campaign to raise \$21 million over five years was begun in April. By 1981 it raised more than \$25 million.
- **1979** 1,000 friends of Speaker Thomas P. O'Neill gathered in Washington for a dinner attended by President Carter to establish the O'Neill Chair in American Politics, December 9. The Graduate School of Social Work established a doctoral degree program. The Recreation Complex named for Athletic Director, William J. Flynn.
- **1980** The Jesuit community endowed the Thomas I. Gasson, S.J. Chair for distinguished Jesuit scholars.
- **1982** Walsh Hall residence dedicated to former president Michael P. Walsh, S.J., October 7.
- **1984** O'Neill Library dedicated to Speaker of the House Thomas P. O'Neill, '36, October 14. Doug Flutie awarded Heisman Trophy.
- **1985** Football team defeated Houston (45-28) in the Cotton Bowl, January 1. The E. Paul Robsham, Jr. Theater Arts Center was dedicated on October 25.
- **1986** Rededication of renovated Bapst Library, dedication of Burns Library, April 22. McHugh Forum demolished to make way for new sports complex. Hall of Fame Bowl victory over Georgia (27-24). *Goals for Nineties* (planning document) published. Alumni Association moved to Alumni House (then called Putnam House) on the Newton Campus to make

room for the Commonwealth Avenue student residences. St. Patrick's Day dinner in Washington honoring Speaker Thomas P. O'Neill. Speakers included President Reagan, former President Gerald Ford, and Bob Hope. \$2 million was raised for B.C. scholarships. Five year \$125 million Campaign for Boston College started. The dismantling of McHugh Forum was begun to make way for Conte Forum.

- **1987** The Carroll Graduate School of Management's doctoral program in finance was approved by the Trustees. The Jesuit Institute, funded by a \$1.5 million gift from the Jesuit community, with a matching University subsidy, was founded to promote research on the religious and Jesuit traditions of Boston College. Father Monan established a standing Council on the Catholic and Jesuit Identity of Boston College. Celebration of the acquisition of the millionth volume by the libraries, September 22.
- **1988** The first students enrolled in the new Nursing doctoral program. The Music Program became a department of the College of Arts and Sciences. Vouté Hall and its companion student residence on Commonwealth Avenue were occupied. The Museum of Art (then called the art gallery) was opened in Devlin Hall. Boston College defeated Army in the first American collegiate football game played in Dublin, Ireland, November 19. Father Peter-Hans Kolvenbach, Superior General of the Society of Jesus spoke at celebrations of the University's 125th anniversary, October 5 and 7.
- **1989** Congressman Silvio O. Conte '49 was present for the dedication of Conte Forum on February 18. The School of Management became the Carroll School of Management and the Carroll Graduate School of Management in honor of Wallace E. Carroll '28. Sister Thea Bowman was awarded an honorary degree and AHANA House was named for her in October. Roberts Center was razed to make room for the Chemistry building.
- **1991** New Core Curriculum adopted. Wing added to Campion Hall, with major renovation of the original building. New Chemistry building on Beacon Street opened. Successful completion of \$125 million Campaign for Boston College.


Source: University Historian

^{*} References to presidents and Board of Trustee chairmen are minimized in this chronology since they are listed elsewhere in this *Fact Book*.

THE AMERICAN ARCHITECT

JANUARY 14, 1914

VOL. CV, NO. 1986



NORTH ELEVATION


RECITATION BUILDING OF BOSTON COLLEGE, NEWTON, MASS. MESSRS. MAGINNIS AND_WALSH, ARCHITECTS

Profile 11

Boston College Profile

Undergraduate Admissions (Class of 1995)	50 (K73).
Applicants	11,516
Enrollees:	
Men	1,138
Women	1,440
Total Freshman Class	2,578
Enrollment (Full- and Part-Time; Fall, 1991)	
Undergraduate	10,301
Graduate & Professional	4,256
Total Enrollment	14,557
Degrees Conferred (1990-1991)	
Undergraduate	2,362
Graduate & Professional	1,276
Total Degrees Conferred	3,638
Alumni (Fall, 1991)	101,451
Faculty (1990-1991)	
Full-Time Faculty	579
Part-Time Faculty (FTE)	140
Teaching Fellows	137
Teaching Assistants	199
Professional, Administrative, and Support Staff (Fall, 1991) Total Professional, Administrative Staff	724
Total Secretarial, Clerical, Technical	606
Total Buildings & Grounds, Plant Services	482
Libraries — (Total Holdings) — Volumes (1991)	1,236,330
Physical Plant (Fall, 1991)	
Acres (owned properties):	
Chestnut Hill Campus	115.3
Newton Campus	40.3
Other	29.1
Total Acres	184.7
Buildings (utilized properties):	
Administrative/Academic	33
Student Residence	26
Other	24
Total Buildings	83
Finance (1990-1991)	0000 100 000
Revenues Expenditures and Transfers	\$266,400,000 262,300,000
באפרוטועורכא מוע דרמואורוא	202,300,000

ADMINISTRATION & FACULTY



Board of Trustee Membership[†] 1991-1992

* Joseph F. Abely, Jr., '50 Chairman (Retired) Sea-Land Corporation

Joseph A. Appleyard, S.J., '53 Rector of the Jesuit Community Boston College

* Geoffrey T. Boisi, '69 General Partner Goldman Sachs & Company

Wayne A. Budd, '63 United States Attorney District of Massachusetts

Denis H. Carroll, '64 President American Couplings Company

* James F. Cleary, '50 Managing Director Paine Webber, Inc.

* William F. Connell, '59 Chairman and Chief Executive Officer Connell Limited Partnership

* John M. Connors, Jr., '63 President Hill, Holliday, Connors, Cosmopulos, Inc.

John M. Corcoran, '48 Partner John M. Corcoran & Company

Brian E. Daley, S.J. Associate Professor Weston School of Theology

Michael A. Fahey, S.J., '57, L.Th. '65 Dean, Theology Faculty University of Toronto, St. Michael's College

* Yen-Tsai Feng Roy E. Larsen Librarian (Retired) Harvard College

Charles D. Ferris, Esq., '54, J.D. '61, LL.D. '78 (Hon.) Senior Partner Mintz, Levin, Cohn, Ferris, Glovsky, and Popeo, P.C.

Thomas J. Flatley President The Flatley Company

Samuel J. Gerson, '63 Chairman and Chief Executive Officer Filene's Basement, Inc. Susan M. Gianinno, '70 Executive Vice President/Worldwide Group Director Young & Rubicam, Inc.

John P. Giuggio, '51 Vice Chairman The Boston Globe

Roberta L. Hazard, '56, M.Ed. '57 Rear Admiral, United States Navy Director, Navy Personal Readiness and Community Support

George W. Hunt, S.J. Editor-in-Chief America Magazine

Michael D. Jones, Esq., '72, J.D. '76 Director, Media Information Champion International Corporation

Judith B. Krauss, '68 Dean and Professor of Nursing Yale University

Michael J. Lavelle, S.J., Ph.D. '65 President John Carroll University

Peter S. Lynch, '65 Trustee of Fidelity Group of Funds Fidelity Management and Research, Inc.

Catherine T. McNamee, C.S.J., M.Ed. '55, M.A. '58 President National Catholic Educational Association

John A. McNeice, Jr., '54 Chairman and Chief Executive Officer The Colonial Group, Inc.

* J. Donald Monan, S.J. President Boston College

Robert J. Morrissey, Esq., '60 Partner Morrissey & Hawkins

Robert J. Murray, '62 Executive Vice President The Gillette Company

R. Michael Murray, Jr., '61, M.A. '65 Director McKinsey & Company, Inc.

* Hon. David S. Nelson, '57, J.D. '60, LL.D. '79 (Hon.) United States District Judge

Kevin G. O'Connell, S.J., '62, M.A. '63 President Le Moyne College

Administration & Faculty 15

* Edward M. O'Flaherty, S.J., '59, Th.M. '66 President Weston School of Theology

Thomas D. O'Malley Chairman and Chief Executive Officer Tosco Corporation

Hon. Thomas P. O'Neill, Jr., '36, LL.D. '73 (Hon.) Speaker of the U.S. House of Representatives (Retired)

Nicholas S. Rashford, S.J. President St. Joseph's University

E. Paul Robsham, M.Ed. '83 President (Retired) Robsham Industries, Inc.

Walter T. Rossi, '64 Chairman and Chief Executive Officer Mervyn's

Hon. Warren B. Rudman, J.D. '60 United States Senator

Hon. Marianne D. Short, '72 (Newton College), J.D. '76 Minnesota Court of Appeals

Sylvia Q. Simmons, M.Ed. '62, Ph.D. '90 Senior Vice President Massachusetts Higher Education Assistance Corp.

Richard F. Syron, '66, LL.D. '89 (Hon.) President and Chief Executive Officer Federal Reserve Bank of Boston

Sandra J. Thomson, M.D., '58 (Newton College) The Children's Hospital Medical Center

* Thomas A. Vanderslice, '53 Chairman and Chief Executive Officer M/A-COM, Inc.

William J. Vouté Chairman and Chief Executive Officer Vouté Financial Co.

†Only Boston College degrees listed. *Executive Committee Member Source: President's Office

Board of Trustee Chairmen

Cornelius W. Owens Thomas J. Galligan, Jr. James P. O'Neill William F. Connell David S. Nelson Thomas A. Vanderslice John M. Connors, Jr. 1972-1975 1975-1978 1978-1981 1981-1984 1984-1987 1987-1990 1990-

Trustee Associate Membership[†] 1991-92

Milton C. Borenstein, Esq., '35 Partner Concorde Associates

William L. Brown Chairman of the Board (Retired) Bank of Boston

Raymond J. Callahan, S.J., M.A. '64, B.D. '69 President Loyola Academy

John M. Cataldo, '44 Chairman Materials Development Corporation

Joseph F. Cotter, '49 Director of Business Reporting and Control Bank of Boston

John F. Cunningham, '64 Chairman of the Board and Chief Executive Officer Cunningham and Company

John T. Fallon Chairman of the Board and Chief Executive Officer R.M. Bradley & Co., Inc.

Thomas J. Flanagan, '42 Chairman and Chief Executive Officer The Cislunar Corporation

Thomas J. Galligan, Jr., '41, D.B.A. '75 (Hon.) Chairman and Chief Executive Officer (Retired) Boston Edison Company

Avram J. Goldberg Chairman The AVCAR Group Ltd.

Patricia A. Goler, M.A. '51, Ph.D. '57 Dean of the College of Liberal Arts (Retired) University of Lowell

John J. Higgins, S.J., '59, M.A. '60, S.T.L. '67 Executive Assistant to the President Fairfield University

Denise Latson Janey, '75 (Newton College) Advisory Systems Engineer IBM Corporation

Anne P. Jones, Esq., '58, J.D. '61 Partner Sutherland, Asbill & Brennan

Mary M. Lai Vice President for Finance and Treasurer Long Island University

16 Administration & Faculty

John Lowell Partner Welch & Forbes

Francis C. Mackin, S.J., M.A. '53 Boston College Alumni Association

Joseph E. McCormick, S.J., M.A. '46 Director of Continuing Formation Society of Jesus of New England

John G. McElwee, J.D. '50, LL.D. '87 (Hon.) Director John Hancock Mutual Life Insurance Company

John J. McMullen Chairman John J. McMullen Associates, Inc.

Robert A. Mitchell, S.J. Chancellor University of Detroit Mercy

Thomas M. Moran, '48 President T.M. Moran Co., Inc.

Giles E. Mosher, Jr., '55 Chairman of the Board and President BayBank Middlesex

Emma Jeanne Mudd Boston College Parent

Michael E. Murphy, '58 Executive Vice President and Chief Financial and Administrative Officer Sara Lee Corporation

Cornelius W. Owens, '36, LL.D. '68 (Hon.) Executive Vice President (Retired) AT&T

Clare A. Schoenfeld, '72 Independent Computer Consultant

Helen M. Stanton, M.S.W. '43 Boston College Alumna

Robert L. Sullivan, '50, M.A. '52 International Practice Director (Retired) Management Consulting Peat, Marwick, Mitchell & Co.

Joseph F. Turley President (Retired) The Gillette Company

Blenda J. Wilson, Ph.D. '79 Chancellor University of Michigan-Dearborn

* Only Boston College degrees listed. Source: President's Office

Officers of the University Fall 1991

President J. Donald Monan, S.J.

Executive Vice President Joseph M. Pastore, Jr.

Academic Vice President and Dean of Faculties William B. Neenan, S.J.

Vice President for Administration John T. Driscoll

Vice President, Assistant to the President Margaret A. Dwyer

Financial Vice President and Treasurer Peter C. McKenzie

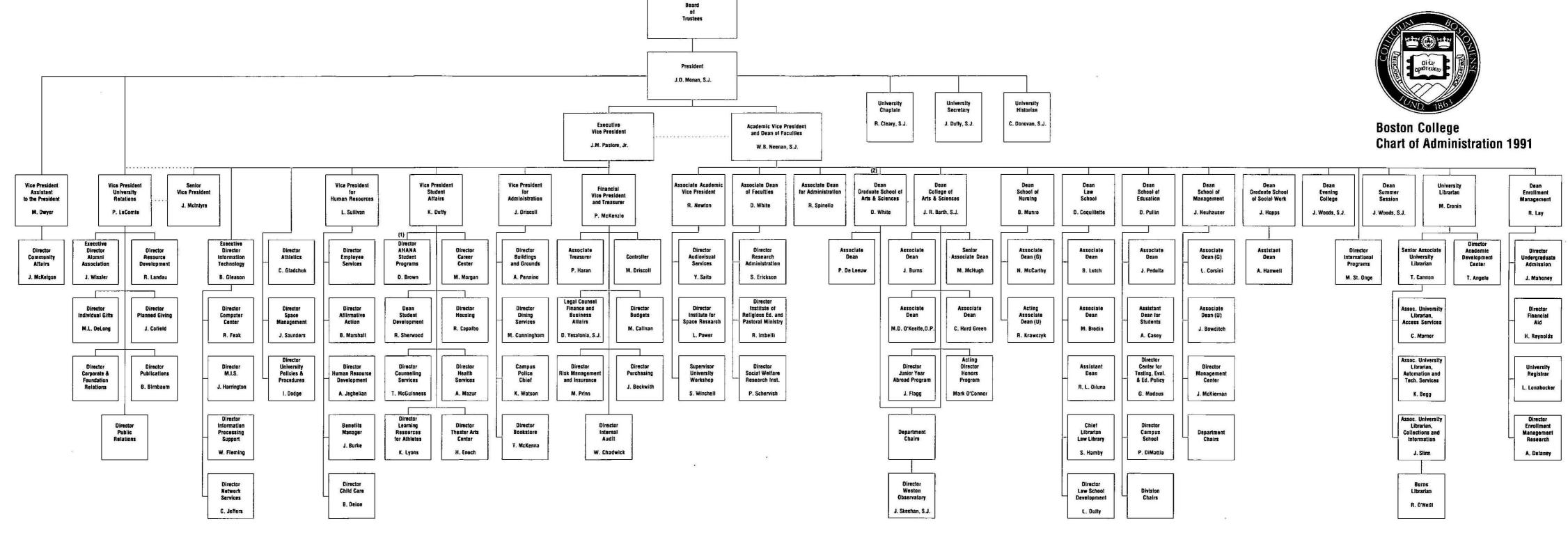
Vice President for Human Resources Leo V. Sullivan

Secretary of the University Joseph P. Duffy, S.J.

Senior Vice President James P. McIntyre

Vice President of Student Affairs Kevin P. Duffy

Vice President for University Relations Paul H. LeComte



(1) AHANA — African-American, Hispanic, Asian, and Native American (2) Includes Graduate Programs in Education and Nursing Source: Office of Human Resources, November 1991



Academic Administration Fall 1991

William B. Neenan, S.J., Academic Vice President and Dean of Faculties
Robert R. Newton, Associate Academic Vice President Donald J. White, Associate Dean of Faculties
Richard A. Spinello, Associate Dean for Administration

The College of Arts and Sciences

J. Robert Barth, S.J., Dean Marie M. McHugh, Senior Associate Dean Joseph J. Burns, Associate Dean Carol Hurd Green, Associate Dean Mary Daniel O'Keeffe, O.P., Associate Dean

The Evening College of Arts, Sciences, and Business Administration James A. Woods, S.J., Dean

The Graduate School of Arts and Sciences Donald J. White, Dean Patricia De Leeuw, Associate Dean

The School of Education

Diana C. Pullin, Dean Joseph Pedulla, Associate Dean Anabel P. Casey, Assistant Dean for Students

The Law School

Daniel R. Coquillette, Dean Mark Brodin, Associate Dean Brian P. Lutch, Associate Dean R. Lisa DiLuna, Assistant Dean

The Carroll School of Management John J. Neuhauser, Dean Louis S. Corsini, Associate Dean (Graduate) James L. Bowditch, Associate Dean (Undergraduate)

The School of Nursing

Barbara H. Munro, Dean Nancy C. McCarthy, Associate Dean (Graduate) Rosemary Krawczyk, Acting Associate Dean (Undergraduate)

The Graduate School of Social Work June G. Hopps, Dean Albert F. Hanwell, Assistant Dean

The Summer Session James A. Woods, S.J., Dean

Department Chairmen and Chairwomen Fall 1991

Accounting Biology Chemistry **Classical Studies** Communication and Theater **Computer Sciences** Economics English Finance Fine Arts **Geology and Geophysics** Germanic Studies History Law Marketing **Mathematics** Music **Operations & Strategic** Management **Organizational Studies** Philosophy **Physics Political Science** Psychology Romance Languages and Literatures Slavic and Eastern Languages Sociology Theology

Kenneth Schwartz William Petri David L. McFadden Charles Ahern, Jr. Donald A. Fishman Howard Straubing Joseph F. Quinn Judith Wilt Hassan Tehranian Jeffery W. Howe David C. Roy Christoph Evkman James Cronin David P. Twomey **Michael Peters** Charles K. Landraitis Anne Dhu Shapiro Jeffrey L. Ringuest

Dalmar Fisher Joseph F. X. Flanagan, S.J. Rein A. Uritam Dennis B. Hale Randolf Easton Matilda Bruckner

Michael J. Connolly

Paul S. Gray Donald Dietrich

Source: Office of the Academic Vice President

Source: Office of Human Resources

University Administrators Fall 1991

Academic Development Center Thomas A. Angelo, Director

Undergraduate Admission John L. Mahoney, Jr., Director

Affirmative Action Barbara Marshall, Director

AHANA Student Programs Donald Brown, Director

Alumni Association John F. Wissler, Executive Director

Athletics Chet S. Gladchuk, Director

University Audiovisual Services Yoshio Saito, Director

Bookstore Thomas McKenna, Director

University Budgets Michael T. Callnan, Director

Buildings and Grounds Alfred G. Pennino, Director

Campus Police Kenneth L. Watson, Chief

Campus School Philip A. DiMattia, Director

Career Center Marilyn S. Morgan, Director

University Chaplain Richard T. Cleary, S.J.

Child Care Center Barbara A. Deion, Director

Community Affairs Jean S. McKeigue, Director

Computer Center Rodney J. Feak, Director

Controller Michael J. Driscoll

University Counseling Services Thomas P. McGuinness, Director

Development Joseph E. Cofield, Director, Planned Giving Mary Lou Delong, Director, Individual Gifts Richard Landau, Director, Resource Development Director (vacant), Corporate & Foundation Relations

Dining Services Michael J. Cunningham, Director

Dean for Enrollment Management Robert S. Lay

Enrollment Management Research Anne Marie Delaney, Director

Financial Aid Helen Reynolds, Director

Freshman Year Experience Programs Neal A. Hartman, Director

Health Services Arnold F. Mazur, M.D., Director

Honors Program, College of Arts & Sciences Mark O'Connor, Acting Director

Housing Robert F. Capalbo, Director

Human Resource Development Alice Jeghelian, Director

Information Processing Support William Fleming, Director

Information Technology Bernard W. Gleason, Jr., Executive Director

Internal Audit William E. Chadwick, Director

International Programs Marian St. Onge, Director

Law School Development Lawrence Duffy, Director

Law School Library Sharon Hamby, Chief Librarian

Learning Resources for Student Athletes Kevin M. Lyons, Director

Legal Counsel, Finance and Business Affairs Dennis J. Yesalonia, S.J.

University Librarian Mary J. Cronin Management Center John McKiernan, Director

Management Information Systems Joseph Harrington, Director

Network Services Clayton Jeffers, Director

University Policies & Procedures Ivy Dodge, Director

Publications Ben Birnbaum, Director

Public Relations Director (vacant)

Purchasing John D. Beckwith, Director

University Registrar Louise M. Lonabocker

Religious Education and Pastoral Ministry Robert P. Imbelli, Director

Research Administration Stephen Erickson, Director

Risk Management & Insurance Michael J. Prinn, Director

Social Welfare Research Institute Paul G. Schervish, Director

Space Management Joyce C. Saunders, Director

Institute for Space Research Leo F. Power, Jr., Director

Dean for Student Development Robert A. Sherwood

Center for Testing, Evaluation, and Educational Policy George F. Madaus, Director

Theater Arts Center Howard Enoch, Director

Associate Treasurer Paul P. Haran

Weston Observatory James W. Skehan, S.J., Director

University Workshop Scott W. Winchell, Supervisor

Source: Office of Human Resources

Professional, Administrative, and Support Staff Personnel

By Gender, Fall 1991

	Full-Time Positions			S	Part-Time Positions				Total
	Men	Women	Open	Total	Men	Women	Open	Total	. Positions
Professional, Administrative									
President's, Executive Vice									
President's Offices*	19	12	1	32	2	-	-	2	34
Dean of Faculties**	66	109	16	191	13	8	2	23	214
Financial and Business Affairs	22	27	1	50	1.00	1	(<u>1993)</u> (1993)	1	51
Administration	64	21	4	89	-	1	_	1	90
Student Affairs	31	36	9	76	10	10	11	31	107
University Relations	21	26	4	51	3	5	1	9	60
Athletics	30	9	2	41	26	9	6	41	82
Human Resources	2	16	1	19	-	-	-	-	19
Information Technology	41	22	1	64	2	-	1	3	67
Total	296	278	39	613	56	34	21	111	724
Secretarial, Clerical, Technical					10.7 <i>2</i> .				
Secretarial, Clerical	26	356	18	400	1	36	12	49	449
Library Assistants	30	38	-	68	1	9	1	11	79
Technical, other	49	12	3	64	11	2	1	14	78
Total	105	406	21	532	13	47	14	74	606
Buildings & Grounds, Plant Services									
Housekeeping	109	30	7	146	-		-	-	146
Grounds & Trades	93	2	5	100	_	2	-	2	102
Gate Attendants, Campus Police	42	2	2	46	17	-	1	18	64
Mailroom, Switchboard	9	7		16	2	4	2	8	24
Dining	91	33	8	132	3	11	-	14	146
Total	344	74	22	440	22	17	3	42	482
Total Positions	745	758	82	1,585	91	98	38	227	1,812

* Includes Senior Vice President's Office, Chaplain's Office, Community Affairs, University Secretary's Office, University Historian's Office, Space Management, and University Policies and Procedures.

** Includes Libraries.

Note: The above figures represent all positions funded by the University as of July 1, 1991. Sponsored research positions are not included. Positions funded partially by the University and partially by outside contracts or grants are counted above as part-time University positions.

Source: Office of Human Resources

	Professor		Assoc	iate	Assistant		Instru	Instructor		al
School	No.	%	No.	%	No.	%	No.	%	No.	%
Arts & Sciences	106	31	158	46	74	21	9	2	347	100
Education	12	25	20	43	14	30	1	2	47	100
Management	14	17	24	30	34	42	9	11	81	100
Nursing	6	13	22	48	11	24	7	15	46	100
Law	16	36	9	21	19	43	-	_	44	100
Social Work	3	21	5	36	6	43	_	-	14	100
Total	157	27	238	41	158	27	26	5	579	100

Faculty by School and Rank 1990-1991

Source: Office of the Academic Vice President

Full-Time Equivalent Faculty by School* 1990-1991

	FTE of Full-Time Faculty			FTE of Part-Time Faculty		eaching Assistants	Total FTE Faculty	
School	No.	%	No.	%	No.	%	No.	%
Arts & Sciences	319.75	59	98.01	62	86.54	87	504.30	63
Education	43.40	8	15.00	9	12.83	13	71.23	9
Management	79.08	15	13.17	8	-	-	92.25	11
Nursing	43.50	8	1.17	1	-	-	44.67	6
Law	38.75	7	8.33	5	_	-	47.08	6
Social Work	13.50	3	23.33	15	-	-	36.83	5
Total	537.98	100	159.01	100	99.37	100	796.36	100

*Method of computation: three courses equal one full-time faculty member.

Note: Figures representing full-time faculty do not include the following: full-time academic administrators or directors, teaching fellows, special contracts; part-time academic administrators or staff. Graduate faculty of the Departments of Education and Nursing of the Graduate School of Arts and Sciences are included in tables with their respective schools.

Source: Office of the Academic Vice President

Faculty by School and Tenure Status 1990-1991

School	Tenured	Faculty	Non-Tenur	ed Faculty	Total		
	No.	%	No.	%	No.	%	
Arts & Sciences	249	72	98	28	347	100	
Education	29	62	18	38	47	100	
Management	37	46	44	54	81	100	
Nursing	27	59	19	41	46	100	
Law	22	50	22	50	44	100	
Social Work	7	50	7	50	14	100	
Total	371	64	208	36	579	100	

Source: Office of the Academic Vice President

School	Wor	Women		len		%		
	No.	%	No.	%	Total No.	Women	Men	
Arts & Sciences	84	46	263	66	347	24	76	
Education	17	9	30	8	47	36	64	
Management	13	7	68	17	81	16	84	
Nursing	46	25	-		46	100	=	
Law	16	9	28	7	44	36	64	
Social Work	7	4	7	2	14	50	50	
Total	183	100	396	100	579	32	68	

Faculty by School and Gender 1990-1991

Source: Office of the Academic Vice President

Faculty by Highest Earned Degree and Rank 1990-1991

	Profe	Professor		Associate		Assistant		Instructor		Total	
Degree	No.	%	No.	%	No.	%	No.	%	No.	%	
Doctorate	156	27	229	40	146	25	6	1	537	93	
Masters	-	-	9	2	7	1	19	3	35	6	
First Professional*	1	-	-	-	5	1	1	-	7	1	
Total	157	27	238	41	158	27	26	5	579	100	

*Including STB, PhL, and STL.

Source: Office of the Academic Vice President

Faculty by Highest Earned Degree and Gender 1990-1991

	Wo	men	M	en	Total		
Degree	No.	%	No.	%	No.	%	
Doctorate	164	90	373	94	537	93	
Masters	19	10	16	4	35	6	
First Professional*	-	-	7	2	7	1	
Total	183	100	396	100	579	100	

*Including STB, PhL, and STL. Source: Office of the Academic Vice President

Faculty by Rank and Gender 1990-1991

	Women		Men		Total	
Rank	No.	%	No.	%	No.	%
Professor	26	14	131	33	157	27
Associate	72	39	166	42	238	41
Assistant	74	41	84	21	158	27
Instructor	11	6	15	4	26	5
Total	183	100	396	100	579	100

Source: Office of the Academic Vice President

Full-Time Faculty, Teaching Fellows, and Teaching Assistants By School and Department, 1990-1991

	Full-Time Faculty	Teaching Fellows	Teaching Assistants
Arts & Sciences			
Biology	19	-	33
Chemistry	17	2	28
Classics	4	-	-
Communication & Theater*	11	-	-
Economics	25	11	8
English	37	25	-
Fine Arts*	13	-	-
Geology	9	-	14
German*	4	.	
History	34	-	16
Mathematics	22	12	
Music*	3	-	-
Philosophy	25	30	-
Physics	9	a de la companya de l	22
Political Science	19	;	9
Psychology	19	4	-
Romance Languages	17	32	-
Slavic/Eastern	3	-	-
Sociology	19	4	16
Theology	38_	8	9
Arts & Sciences Total	347	126	155
Education	47	11	44
Law	44		7 .
Management	- 81	-	-
Nursing	46	-	-
Social Work	14_		<u> </u>
Total	579	137	199

*No graduate program.

Sources: Office of the Academic Vice President; Dean's Office, Graduate School of Arts and Sciences

Year	Professor	Associate	Assistant	Instructor
1981-82	44,500	33,400	25,900	20,700
1982-83	50,900	37,900	30,100	23,600
1983-84	52,600	39,700	32,100	27,000
1984-85	57,000	43,000	37,380	29,380
1985-86	61,990	46,120	38,300	32,380
1986-87	65,700	48,800	40,200	34,900
1987-88	68,800	51,600	40,900	35,300
1988-89	71,200	54,600	43,500	39,400
1989-90	75,200	58,100	46,600	46,600
1990-91	81,200	61,500	52,000	43,500

Faculty Compensation Average by Rank*

*Includes salary and fringe benefits.

Source: Office of the Academic Vice President

Average Faculty Compensation by Rank*

Boston College Compared to AAUP Category I (9-Month Equivalent), 1990-1991

Rank	Boston College	All Combined Category	Church-Related
Professor	\$81,200	\$76,800	\$75,570
Associate	61,500	55,820	56,730
Assistant	52,000	47,000	46,960
Instructor	43,500	34,310	37,960

*Includes salary and fringe benefits.

Sources: Office of the Academic Vice President; Academe, March-April 1991.

STUDENTS

.

.



Full-Time Freshman Enrollment By Year and Gender

Fall	Men	Women	Total
1982	946	1,242	2,188
1983	981	1,357	2,338
1984	1,030	1,276	2,306
1985	984	1,393	2,377
1986	997	1,198	2,195
1987	1,022	1,259	2,281
1988	1,056	1,213	2,269
1989	866	1,252	2,118
1990 .	1,053	1,074	2,127
1991	1,138	1,440	2,578

Freshman Admission Profile

	Percentage in Top 10% of	Middle 5	0% Range o	f SAT Scores
Class	High School	Verbal	Math	Combined
1989	82.1	520 - 620	570 - 660	1,110 - 1,260
1990	81.8	530 - 620	570 - 670	1,110 - 1,280
1991	81.4	520 - 620	580 - 670	1,130 - 1,270
1992	82.8	520 - 610	580 - 680	1,120 - 1,270
1993	84.6	520 - 620	580 - 680	1,130 - 1,280
1994	75.6	510 - 603	590 - 680	1,120 - 1,270
1995	79.4	510 - 610	590 - 680	1,130 - 1,270

Note: Statistics for the Class of 1995 are as of July, 1991. SAT score ranges, 25th percentile - 75th percentile, are now the standard reporting statistic in all major admission guides.

Source: Office of Enrollment Management Research

Source: Office of Undergraduate Admission

Freshman Applications, Acceptances, and Enrollment **Full-Time**

Fail	Applications	Acceptances	Acceptances as a % of Applications	Total Enrollment	Enrollment as a % of Acceptances	Enrollment as a % of Applications
1982	12,110	5,233	43	2,188	42	18
1983	12,414	4,890	39	2,338	48	19
1984	14,398	5,100	35	2,306	45	16
1985	16,163	4,938	31	2,377	48	15
1986	14,986	4,960	33	2,195	44	15
1987	15,593	5,029	32	2,281	45	15
1988	15,523	5,190	33	2,269	44	15
1989	13,526	5,069	37	2,118	42	16
1990	12,403	5,606	45	2,127	38	17
1991	11,516	6,423	56	2,578	40	22

Note: Freshman enrollment reported above is based on deposits received, on or before the deadline set by the Committee on Admission, from students accepting the offer of admission extended by the University. Withdrawals may occur during the summer and the first two weeks in September.

Acceptance and enrollment figures for Fall 1991 are based on deposits received as of June 13, 1991.

Source: Office of Undergraduate Admission

Applications,	Acceptances,	and	Enrollees	- Class o	of 1995
Geographic Di	stribution				

State	Applications	Acceptances	Enrollees	State	Applications	Acceptances	Enrollees
Alabama	15	9	3	Nevada	6	3	1
Alaska	11	5	2	New Hampshire	232	125	44
Arizona	29	11	6	New Jersey	1,256	649	258
Arkansas	4	1	-	New Mexico	8	5	1
California	495	261	93	New York	1,807	1,012	389
Colorado	65	33	12	North Carolina	17	7	-
Connecticut	1,001	548	251	North Dakota	2	1	-
Delaware	30	22	10	Ohio	190	104	27
District of Columbia	41	27	8	Oklahoma	20	14	3
Florida	322	176	71	Oregon	24	18	6
Georgia	46	28	9	Pennsylvania	459	238	86
Hawaii	71	45	20	Rhode Island	279	153	71
Idaho.	5	2	1	South Carolina	15	8	2
Illinois	248	131	54	South Dakota	3	2	-
Indiana	39	22	6	Tennessee	17	5	-
Iowa	18	13	6	Texas	172	99	27
Kansas	18	10	4	Utah	6	2	1
Kentucky	17	10	-	Vermont	56	29	14
Louisiana	58	40	11	Virginia	111	64	21
Maine	135	61	31	Washington	45	25	8
Maryland	243	143	49	West Virginia	5	5	1
Massachusetts	2,935	1,727	755	Wisconsin	71	44	18
Michigan	96	40	12	Wyoming	3	2	1
Minnesota	96	52	26	Guam	6	2	_
Mississippi	4	1	-	Puerto Rico	93	47	16
Missouri	69	48	20	Virgin Islands	7	5	3
Montana	6	4	2	Foreign	467	267	110
Nebraska	22	18	8	Total	11,516	6,423	2,578

Note: Application totals are as of April 19, 1991. Acceptance totals are as of May 3, 1991. Enrollee totals are as of June 13, 1991. The Class of 1995 includes students from 43 states and 38 foreign countries.

Source: Office of Undergraduate Admission

Top Competitors for Highly-Rated Applicants Class of 1994

Home Region of Applicant	Institutions		
Greater Boston	Harvard University, College of the Holy Cross, Tufts University		
Rest of New England	Yale University, Amherst College, University of Connecticut		
Mid Atlantic	Georgetown University, Cornell University, Princeton University, University of Pennsylvania		
South/Southwest	Duke University, University of Virginia, University of North Carolina-Chapel Hill, Emory University		
Midwest	Northwestern University, University of Notre Dame, University of Michigan		
West	Stanford University, University of Washington-Seattle, University of California-Los Angeles		

Note: Competing institutions are ranked within each region by volume of shared applications submitted by students rated in the top five percent of Boston College's freshman applicant pool.

Source: Office of Enrollment Management Research

Undergraduate Transfer Student Applications, Acceptances, and Enrollment Full-Time

Fall*	Applications	Acceptances	Acceptances as a % of Applications	Total Enrollment	Enrollment as a % of Acceptances	Enrollment as a % of Applications
1985	1,742	165	9	84	51	5
1986	1,557	436	28	252	58	16
1987	1,584	455	29	286	63	18
1988	1,621	496	31	308	62	19
1989	1,608	416	26	251	60	16
1990	1,579	535	34	309	58	20
1991	1,465	549	37	297	54	20

Source: Office of Undergraduate Admission

Undergraduate Transfer Student Enrollment

2-Year Public	2-Year Private	4-Year Public	4-Year Private	Total	Men	Women	Total
4	12	20		84	20	64	84
19	9	49	175	252	100	152	252
6	17	73	190	286	114	172	286
27	20	59	202	308	119	189	308
17	4	51	179	251	94	157	251
29	6	57	217	309	135	174	309
37	12	43	205	297	128	172	297
	Public 4 19 6 27 17 29	Public Private 4 12 19 9 6 17 27 20 17 4 29 6	PublicPrivatePublic4122019949617732720591745129657	PublicPrivatePublicPrivate412204819949175617731902720592021745117929657217	PublicPrivatePublicPrivateTotal41220488419949175252617731902862720592023081745117925129657217309	PublicPrivatePublicPrivateTotalMen412204884201994917525210061773190286114272059202308119174511792519429657217309135	PublicPrivatePublicPrivateTotalMenWomen41220488420641994917525210015261773190286114172272059202308119189174511792519415729657217309135174

*Transfer enrollment typically increases 75-125 students second semester. Source: Office of Undergraduate Admission

Enrollment, Fall 1991 By School, Gender, and Full- and Part-Time

		Full-Tim	e		Part-Tim	e		Total	
School	Men	Women	Total	Men	Women	Total	Men	Women	Total
Undergraduate Enrollment									
Arts & Sciences	2,614	2,949	5,563	-	-	-	2,614	2,949	5,563
Management	1,288	829	2,117	-	-	-	1,288	829	2,117
Education	85	670	755	-	-	-	85	670	755
Nursing	8	349	357	2	12	14	10	361	371
Total Day Students	3,995	4,797	8,792	2	12	14	3,997	4,809	8,806
Evening College	200	173	373	452	670	1,122	652	843	1,495
Total Undergraduate	4,195	4,970	9,165	454	682	1,136	4,649	5,652	10,301
Graduate & Professional Enrollment									
Graduate Arts & Sciences	233	533	766	526	912	1,438	759	1,445	2,204
Graduate Management	158	89	247	322	216	538	480	305	785
Graduate Social Work	30	237	267	37	125	162	67	362	429
Law	439	398	837		1	1	439	399	838
Total Graduate & Professional	860	1,257	2,117	885	1,254	2,139	1,745	2,511	4,256
Total University	5,055	6,227	11,282	1,339	1,936	3,275	6,394	8,163	14,557

Source: Registrar

.

Student Credit Hours

. .

by School*

• .: *

School	1984-85	1985-86	1986-87	1987-88	1988-89	1989-90	1990-91
Undergraduate							
Arts & Sciences	150,922	151,582	153,602	155,925	160,413	156,841	153,955
Management	64,985	62,816	60,700	62,105	61,414	59,681	59,720
Education	18,682	19,628	20,461	20,435	19,831	20,951	21,693
Nursing	16,740	14,591	12,422	10,625	9,424	9,992	9,678
Evening College	21,171	20,355	19,329	19,367	20,206	19,794	19,016
Total Undergraduate	272,500	268,972	266,514	268,457	271,288	267,259	264,062
Graduate & Professional							
Graduate Arts& Sciences**	18,272	19,512	18,874	19,003	20,113	21,213	22,465
Graduate Management	8,144	8,394	8,761	9,290	9,927	10,439	11,648
Graduate Social Work	9,153	10,437	9,780	9,956	9,541	10,167	10,866
Law	24,024	21,754	24,108	21,906	22,935	23,593	25,080
Total Graduate & Professional	59,593	60,097	61,523	60,155	62,516	65,412	70,059
Total	332,093	329,069	328,037	328,612	333,804	332,671	334,121

* Most one semester courses at Boston College carry a value of three credit hours. The figures shown are the sum of fall and spring semester enrollments for each academic year. Summer enrollment is excluded.

** Includes graduate course work in Education and Nursing.

Source: Registrar

			Underg	jraduate				Gradua	te & Profe	ssional		Univ
	A&S	Mgt.	Ed.	Nurs.	Eve.	Total	GA&S	GMgt.	GSW	Law	Total	Tota
Fall 1984												
Full-Time	5,138	2,243	623	564	355	8,923	564	167	189	828	1,748	10,67
Part-Time	-	-		33	1,627	1,660	1,318	385	173	3	1,879	3,53
Men	2,409	1,193	53	10	850	4,515	704	332	83	440	1,559	6,07
Women	2,729	1,050	570	587	1,132	6,068	1,178	220	279	391	2,068	8,13
Total	5,138	2,243	623	597	1,982	10,583	1,882	552	362	831	3,627	14,210
Fall 1985												
Full-Time	5,281	2,198	671	516	349	9,015	614	168	224	793	1,799	10,814
Part-Time	-	-	-	25	1,592	1,617	1,481	412	152	-	2,045	3,66
Men	2,451	1,171	49	4	802	4,477	790	340	88	432	1,650	6,12
Women	2,830	1,027	622	537	1,139	6,155	1,305	240	288	361	2,194	8,349
Total	5,281	2,198	671	541	1,941	10,632	2,095	580	376	793	3,844	14,47
Fall 1986					-)*							
Full-Time	5,192	2,108	683	438	350	8,771	520	161	207	776	1.664	10,435
Part-Time	0,100	2,100	-	24	1,436	1,460	1,517	426	152	3	2,098	3,558
Men	2,380	1,172	64	24	698	4,316	745	352	76	389	1562	5,878
Women	2,812	936	619	460	1,088	5,915	1,292	235	283	390	2,200	8,115
Total	5,192	2,108	683	462	1,786	10,231	2,037	587	359	779	3,762	13,993
		2,100			1,100	10,001	2,001	001	000			
Fall 1987 Full-Time	E 412	0 150	706	369	374	9,014	549	190	226	763	1,728	10,742
Part-Time	5,413	2,152				9,014 1,444	1,491	474	152	703	2,124	3,568
	0.400	1 004	 CE	16	1,428 768		718		79	396	1,602	6,140
Men	2,486	1,224	65	1		4,544		409	299		2,250	8,164
Women	2,927	928	641 706	384	1,034	5,914	1,322	255	299 378	374 770	3,852	14,310
Total	5,413	2,152	700	385	1,802	10,458	2,040	664	310	110	3,004	14,51
Fall 1988 Full-Time	E E 70	9 154	604	205	402	0.154	647	208	217	795	1,867	11,02
	5,57 9	2,154	694	325		9,154						3,540
Part-Time	- 0 E C 0	1 000	-	13	1,364	1,377	1,530	491	141	1	2,163	
Men	2,560	1,269	77	1	707	4,614	769	447	76	387	1,679	6,293
Women	3,019	885	617	337	1,059	5,917	1,408 2,177	252	282 358	409 796	2,351 4,030	8,268 1456
Total	5,579	2,154	694	338	1,766	10,531	2,177	699	000	190	4,030	1400
Fall 1989						0.000		101010				
Full-Time	5,493	2,093	705	342	399	9,032	702	222	225	813	1,962	10,994
Part-Time	-	-	—	16	1,278	1,294	1,482	520	158	1	2,161	3,45
Men	2,487	1,262	81	5	717	4,552	779	463	67	403	1,712	6,264
Women	3,006	831	624	353	960	5,774	1,405	279	316	411	2,411	8,18
Total	5,493	2,093	705	358	1,677	10,326	2184	742	383	814	4,123	14,449
Fall 1990												
Full-Time	5,389	2,114	728	343	387	8,961	703	251	246	869	2,069	11,030
Part-Time	-	-	-	12	1,245	1,257	1,501	563	161	3	2,228	3,48
Men	2,510	1,286	74	7	687	4,564	777	514	65	451	1,807	6,37
Women	2,879	828	654	348	945	5,654	1,427	300	342	421	2,490	8,14
Total	5,389	2,114	728	355	1,632	10,218	2,204	814	407	872	4,297	14,515
Fall 1991	2 - 1799 - 201 - 201 - 201 - 201 - 201 - 201 - 201 - 201 - 201 - 201 - 201 - 201 - 201 - 201 - 201 - 201 - 201						A ST DE REFERENCES					
Full-Time	5,563	2,117	755	357	373	9,165	766	247	267	837	2,117	11,282
		2,117			1,122	1,136	1,438	538	162	1	2,139	3,27
Part-Time Men	2,614	1,288	- 85	14 10	652	4,649	759	480	67	439	1,745	6,39
	2,614 2,949	829			652 843	4,649 5,652	1,445	480 305	362	439 399	2,511	8,16
Women			670 755	361					429		4,256	14,55
Total	5,563	2,117	755	371	1,495	10,301	2,204	785	429	838	4,200	14,00

Undergraduate, Graduate, and Professional Enrollment, Fall 1984 to 1991 By School, Gender, and Full- and Part-Time

Source: Registrar

AHANA and International Student Enrollment, Fall 1990 & 1991*

By Gender

i

	M	en	Wor	nen	Total		% of Undergraduat Day School Studen	
Undergraduate Day Schools	1990	1991	1990	1991	1990	1991	1990	1991
African-American	137	128	164	159	301	287	3.5%	3.3%
American Indian	2	5	7	7	9	12	0.1%	0.1%
Asian	199	223	308	337	507	560	5.9%	6.4%
Hispanic	153	163	248	251	401	414	4.7%	4.7%
Subtotal Undergraduate Day Schools	491	519	727	754	1,218	1,273	14.2%	14.5%
International	122	148	81	109	203	257	2.4%	2.9%
Total Undergraduate Day Schools	613	667	808	863	1,421	1,530	16.6%	17.4%

Evening College	M	en	Wor	nen	To	al	% of Total College S	
	1990	1991	1990	1991	1990	1991	1990	1991
African-American	16	12	19	13	35	25	2.1%	1.7%
American Indian	3	6	1	<u> </u>	4	6	0.3%	0.4%
Asian	8	7	15	20	23	27	1.4%	1.8%
Hispanic	13	8	20	11	33	19	2.0%	1.3%
Subtotal Evening College	40	33	55	44	95	77	5.8%	5.2%
International	14	11	12	10	26	21	1.6%	1.4%
Total Evening College	54	44	67	54	121	98	7.4%	6.6%

	M	len	Wo	men	Тс	otal	% of Total & Protession	
Graduate & Professional	1990	1991	1990	1991	1990	1991	1990	1991
African-American	48	45	58	80	106	125	2.5%	2.9%
American Indian	2	5	6	4	8	9	0.2%	0.2%
Asian	42	44	48	52	90	96	2.1%	2.3%
Hispanic	40	34	49	62	89	96	2.1%	2.3%
Subtotal Graduate	132	128	161	198	293	326	6.8%	7.7%
International	161	173	166	176	327	349	7.6%	8.2%
Total Graduate	293	301	327	374	620	675	14.4%	15.9%
	M	len	Wo	men	Τι	otal	% of 1 Enroll	the second s
	1990	1991	1990	1991	1990	1991	1990	1991
Total All Schools	960	1,012	1,202	1,291	2,162	2,303	14.9%	15.9%

* International students include nonresident aliens of all racial and ethnic groups, including caucasian. Source: Registrar -----

Veterans Enrolled at Boston College Fall 1991

School	Men	Women	Full-Time	Part-Time	Total
Arts & Sciences	2	1	3	-	3
Management	2	-	2	-	2
Education	-	<u></u>	-	-	-
Nursing	1	1	2	-	2
Evening College	3	1	1	3	4
Graduate Arts & Sciences	-	-		-	-
Graduate Management	1	-	1	-	1
Graduate Social Work	-	-	-	-	-
Law	9	2	11	-	11
Total	18	5	20	3	23

Source: Registrar

Full-Time Equivalent Enrollment*

By School, Fall 1982 - 1991

1982	1983	1984	1985	1986	1987	1988	1989	1990	1991
5,049	5,172	5,138	5,281	5,192	5,413	5,579	5,493	5,389	5,563
2,203	2,240	2,243	2,198	2,108	2,152	2,154	2,093	2,114	2,117
641	628	623	671	683	706	694	705	728	755
607	576	575	524	446	374	329	347	347	362
8,500	8,616	8,579	8,674	8,429	8,645	8,756	8,638	8,578	8,797
928	837	897	880	829	850	857	825	802	747
9,428	9,453	9,476	9,554	9,258	9,495	9,613	9,463	9,380	9,544
1,039	1,008	1,003	1,108	1,026	1,046	1,157	1,196	1,203	1,245
273	291	295	305	303	348	372	395	439	426
276	255	247	275	258	277	264	278	300	321
843	829	829	793	777	765	795	813	870	837
2,432	2,382	2,374	2,481	2,363	2,436	2,588	2,682	2,812	2,830
11.860	11,836	11.851	12.035	11.621	11.931	12.201	12.146	12.192	12,374
	5,049 2,203 641 607 8,500 928 9,428 1,039 273 276 843 2,432	5,049 5,172 2,203 2,240 641 628 607 576 8,500 8,616 928 837 9,428 9,453 1,039 1,008 273 291 276 255 843 829 2,432 2,382	5,049 5,172 5,138 2,203 2,240 2,243 641 628 623 607 576 575 8,500 8,616 8,579 928 837 897 9,428 9,453 9,476 1,039 1,008 1,003 273 291 295 276 255 247 843 829 829 2,432 2,382 2,374	$\begin{array}{c ccccccccccccccccccccccccccccccccccc$					

* Method of computation: three part-time students equal one full-time equivalent student. Source: Registrar

Undergraduate Majors*

By School

ł

	1980	1981	1982	1983	1984	1985	1986	1987	1988	1989	1990	1991
Arts & Sciences		- 1920		85					te tette	NATION OF	54 CH2	
Art History	40	45	27	24	22	22	21	32	31	27	37	50
Biochemistry					-	38	53	45	49	49	52	61
Biology	770	750	767	755	629	562	491	421	402	396	417	502
Chemistry	155	153	140	130	143	108	78	69	44	28	43	57
Classics	9	16	14	10	7	11	16	11	20	18	18	17
Communication	417	486	536	527	558	592	621	648	624	605	568	515
Computer Science		48	80	104	97	99	104	107	97	76	51	53
Economics	696	704	734	701	689	668	624	620	611	577	531	453
English	635	732	683	669	640	732	735	833	953	980	1,015	1,018
Geology/Geophysics	43	52	59	41	25	12	9	13	23	27	33	55
German	10	14	12	10	12	6	9	10	16	11	16	14
History	276	268	278	280	269	246	247	315	369	387	403	424
Independent	1	4	3	4	6	1	2	4	1	1	5	9
Mathematics	305	337	372	356	349	316	266	228	223	224	221	209
Music	-	-	<u> </u>			-	-	-	-	-	5	8
Philosophy	154	156	126	134	141	143	148	208	201	217	246	252
Physics	46	44	40	35	35	35	32	37	31	29	34	34
Political Science	736	712	753	704	698	686	702	760	869	935	823	846
Psychology	511	513	485	489	490	485	462	550	580	509	516	528
Romance Languages	53	55	73	60	50	128	124	144	143	144	138	120
Slavic Studies	26	25	20	12	9	15	12	19	21	14	15	16
Sociology	280	216	156	120	94	81	98	106	115	136	148	172
Studio Art	57	51	42	45	32	26	28	23	24	24	23	32
Theater	46	51	50	44	34	29	33	27	34	27	27	36
Theology	53	53	35	40	30	26	19	27	21	24	21	25
Education												
Early Childhood	12	37	37	32	32	52	59	60	72	67	74	82
Elementary Education	244	215	144	136	131	146	162	196	208	216	218	236
Human Development	97	124	148	146	130	150	153	172	136	127	134	175
Middle School	-	_			-	8	19	11	16	17	15	15
Moderate Special Needs	÷	_			-	7	26	26	43	33	47	-
Secondary Education	61	53	67	70	62	99	102	112	128	130	141	131
Special Ed/Spec. Needs	275	242	224	179	199	160	129	93	82	78	87	96
Management						8						
Accounting	645	586	567	541	484	468	432	387	390	409	429	411
Computer Science	358	453	442	451	351	209	138	91	59	25	25	21
Economics	142	143	121	120	111	112	108	118	130	129	147	137
Finance	245	319	341	336	394	527	568	609	611	568	578	524
General Management	88	108	250	289	311	264	256	240	342	325	334	316
Human Resource Mgt.	9	60	66	59	50	38	37	38	41	43	40	33
Information Systems	-	-	-		- 50		- JI		10	26	37	48
Marketing	541	512	448	430	484	510	437	442	444	414	433	40
Strategic Management	135	87	440	28	17	19	437	442	17	34	433	423
Nursing	670	648	630	590	598	541	461	386	339	358	355	373

* This chart includes each declared major. Students with double or triple majors are therefore counted two and three times. Thus, adding the numbers in a column does not produce accurate enrollment totals. Evening College students are not included in this table. Source: Registrar

Newly Enrolled Graduate and Professional Students*

Geographic Distribution, Fall 1991

State	Graduate Arts & Sciences	Graduate Manage- ment	Graduate Social Work	Law School	State	Graduate Arts & Sciences	Graduate Manage- ment	Graduate Social Work	Law School
Alabama	-	-	-	-	Nevada	_	-	_	-
Alaska	-	-	-	-	New Hampshire	15	3	7	4
Arizona	1	1	-	1	New Jersey	24	-	5	18
Arkansas	1	-	-	1	New Mexico	2	-	-	-
California	18	5	1	16	New York	35	2	7	38
Colorado	2	-	-	1	North Carolina	7	-	-	-
Connecticut	23	4	9	16	North Dakota	-	-	-	-
Delaware	1	-	-	-	Ohio	8	_	2	3
District of Columbia	-	-	-	2	Oklahoma	_	-	1	-
Florida	6	2	-	3	Oregon	1	-	-	-
Georgia	-	-	-	1	Pennsylvania	23	-	4	17
Hawaii	-	-	1	2	Rhode Island	9	1	3	8
Idaho	-	-	-	-	South Carolina	1	_	-	-
Illinois	5	-	1	8	South Dakota	3	-	-	-
Indiana	2	-	-	1	Tennessee	-	-	-	1
Iowa	-	-	—	-	Texas	9	-	-	4
Kansas	-	-	1	-	Utah	2	_	-	-
Kentucky	-	-	-	-	Vermont	6	1	1	-
Louisiana	2	-	1	2	Virginia	3	-	2	3
Maine	14	3	24	1	Washington	6	-	2	-
Maryland	1	-	-	4	West Virginia	-	-	-	-
Massachusetts	481	121	134	119	Wisconsin	1	1	-	3
Michigan	5	-	-	9	Wyoming	-	-	-	-
Minnesota	6	-	1	1	Guam	-	-	-	-
Mississippi	-	-	1	1	Puerto Rico	3	-	-	1
Missouri	4	-	-	-	Virgin Islands	-	-	-	-
Montana	1	-	-	-	Foreign	61	34	6	1
Nebraska	2	-	-	-	Total	794	178	214	290

* Figures include full-time and part-time students and are based on student address at the time of application to the University.

Source: Admission Offices of the Graduate School of Arts & Sciences, the Carroll Graduate School of Management, the Graduate School of Social Work, and the Law School.

Graduate Enrollment*

By Degree Program and Discipline, Full- and Part-Time

	1986	-87	1987	-88	1988	-89	1989	-90	1990	-91
	Master's	Ph.D.								
American Studies	26		27	-	20	-	21	-	23	_
A&S Unspecified			—	-	—	-	1	-	-	-
Biology	35	22	31	24	28	20	26	21	21	25
Chemistry	33	36	25	34	24	36	22	44	18	48
Economics	7	61	5	62	2	64	2	65	7	71
Education	618	435	667	396	694	383	764	362	536	333
Education/Non-Degree**	-	-	-	-	-	-	-	-	267	-
English	94	26	99	26	115	26	118	28	116	30
Geology	11	—	16	-	15	-	26	-	32	-
Geology-Geophysics	50	-	42	—	30		4	_	1	-
Geophysics	1	-	-	—	—	-	14	—	8	-
History	50	35	45	34	59	37	45	50	46	58
Interdisciplinary	2	5	4	3	3	5	7	11	9	3
Latin & Greek	4	-	6	-	6	-	6	-	7	-
Law	806	-	793	-	813	_	826	—	877	-
Linguistics	2	-	4	-	1		3	-	5	-
Management	729	—	782	-	801	-	900	-	936	-
Mathematics	15	—	17	-	16	-	15		23	-
Nursing	146	—	176	-	190	10	158	21	169	29
Philosophy	42	54	58	57	69	61	62	68	68	67
Physics	6	31	10	26	10	28	3	37	2	37
Political Science	56	34	45	36	49	38	60	39	57	45
Psychology	1	14	4	16	5	18	3	20	4	20
Religious Education	191	9	180	8	173	10	172	10	151	10
Romance Languages	40	19	43	23	41	21	47	25	52	22
Russian	2	-	3	-	2	-	3	-	2	-
Slavic Studies	-	-	1	-	1	-		-	2	-
Social Work	354	43	350	42	329	44	357	41	392	35
Sociology	23	52	29	47	25	57	19	58	22	58
Theology	40	43	39	41	59	45	32	49	37	51
Total	3,384	919	3,501	875	3,580	903	3,716	949	3,890	942

*Figures include students who attended for just one semester, as well as those who attended a full year.

**Prior to 1990-91, Education/Non-Degree students were included with Education Master's students. Source: Registrar

Source: Registrar

Summer Session Enrollment*

Summer	Undergraduate	Graduate/Professional*	Total
1982	1,349	1,784	3,133
1983	1,948	1,473	3,421
1984	1,840	1,589	3,429
1985	1,978	1,899	3,877
1986	1,980	1,699	3,679
1987	2,101	1,805	3,906
1988	2,690	1,375	4,065
1989	2,593	1,335	3,928
1990	2,560	1,261	3,821
1991	2,513	1,507	4,020

* Includes students registered through the Institute of Religious Education and the Carroll Graduate School of Management. Source: Summer Session Office

÷

International Student and Scholar Statistics By School, 1990-1991

88
4
110
-
2
254
52
4
12
526
39
40
605

Source: Office of the Dean for Student Development

International Student and Scholar Statistics By Class or Program, 1990-1991

Freshmen	61
Sophomores	46
Juniors	41
Seniors	54
Evening College	2
Total Undergraduate	204
Graduate/Professional:	
Masters	152
C.A.E.S.	1
Ph.D.	156
J.D.	12
Special Programs	1
Total Graduate/Professional	322
Practical Training	39
Faculty and Postdoctoral Research Scholars	40
Total	605

Source: Office of the Dean for Student Development

International Student and Scholar Statistics By Gender and Program, 1990-1991

Program	Men	Women	Total
Undergraduate	123	81	204
Graduate	172	150	322
Practical Training	18	21	39
Faculty and Postdoctoral Research Scholars	31	9	40
Total	344	261	605

Source: Office of the Dean for Student Development

Students 37

.

Argentina	3	Kuwait	3
Australia	13	Lebanon	7
Bahamas	1	Malaysia	3
Bangladesh	2	Mauritius	2
Belgium	2	Mexico	4
Bermuda	3	Netherlands	8
Bolivia	4	New Zealand	4
Brazil	6	Nigeria	2
Cameroon	1	Norway	4
Canada	49	Pakistan	3
Chile	1	Panama	9
Colombia	18	Paraguay	1
Costa Rica	2	People's Republic of China	68
Dominican Republic	1	Peru	9
Ecuador	7	Philippines	25
Egypt	4	Portugal	1
El Salvador	2	Saudi Arabia	1
France	5	Sierra Leone	1
Germany, Federal Republic	6	Singapore	1
Greece	13	Somalia	2
Guatemala	4	South Africa	2
Haiti	2	Spain	21
Honduras	1	Sri Lanka	1
Hong Kong	7	Sweden	3
Hungary	1	Switzerland	3
Iceland	1	Syria	1
India	21	Taiwan	12
Indonesia	6	Thailand	5
Iran	4	Trinidad & Tobago	3
Ireland	14	Turkey	23
Israel	1	United Kingdom	11
Italy	11	U.S.S.R.	1
Jamaica	3	Venezuela	5
Japan	30	Yugoslavia	1
Jordan	10	Zambia	2
Kenya	1	Total	526
Korea, Republic of	14	Countries Represented	72

mal Ohudanta hu O

Source: Office of the Dean for Student Development

Undergraduate and Graduate Degrees Conferred*

By Degree and Gender

		1987-88			1988-89			1989-90		1990-91			
	Men	Women	Total	Men	Women	Total	Men	Women	Total	Men	Women	Total	
Undergraduate													
Arts & Sciences													
A.B.	528	624	1,152	554	716	1,270	580	667	1,247	543	707	1,250	
B.S.	69	35	104	56	65	121	58	50	108	61	44	105	
Total Arts & Sciences	597	659	1,256	610	781	1,391	638	717	1,355	604	751	1,355	
Education - A.B.	11	148	159	10	172	182	16	145	161	9	143	152	
Management - B.S.	295	253	548	295	237	532	316	200	516	331	254	585	
Nursing - B.S.	-	-	128	-	90	90	-	86	86	-	83	83	
Subtotal Undergraduate													
Day Degrees Conferred	903	1,188	2,091	915	1,280	2,195	970	1,148	2,118	944	1,231	2,175	
Evening College - A.B.	42	98	140	46	83	129	53	103	156	63	124	187	
Total Undergraduate													
Degrees Conferred	945	1,286	2,231	961	1,363	2,324	1,023	1,251	2,274	1,007	1,355	2,362	
Graduate							<i>k</i>			0			
Ph.D.	40	48	88	28	37	65	28	49	77	43	32	75	
D.Ed.	6	3	9	4	7	11	11	3	14	-	8	8	
D.S.W.	2	2	4	1	1	2	2	2	4	-	-		
M.A.	68	96	164	61	101	162	70	146	216	74	175	249	
M.S.	34	90	124	41	103	144	49	174*	* 223*	* 39	85	124	
M.Ed.	24	106	130	36	120	156	30	104	134	27	128	155	
M.A.T.	3	5	8	4	11	15	5	6	11	6	18	24	
M.S.W.	23	105	128	25	98	123	16	100	116	17	108	125	
M.S.T.	-	5	5	2	5	7	2	7	9	2	2	4	
M.B.A.	100	69	169	101	63	164	95	68	163	119	59	178	
C.A.E.S.	3	17	20	4	22	26	6	11	17	8	23	31	
C.A.G.S.					1	1							
Total Graduate													
Degrees Conferred	303	546	849	307	569	876	314	670	984	335	638	973	
Professional													
J.D.	148	120	268	125	132	257	120	130	250	146	157	303	
Total Graduate													
and Professional													
Degrees Conferred	451	666	1,117	432	701	1,133	434	800	1,234	481	795	1,276	
Total Degrees													
Conferred	1,396	1,952	3,348	1,393	2,064	3,457	1,457	2,051	3,508	1,488	2,150	3,638	

*September, January, and May graduations combined.

** The large increase in M.S. degrees granted in 1989-90 was due to a change in the M.S. in Nursing program. In the prior years most students completed this program in the summer and graduated in September. The revised program now allows most students to graduate in May. The 1989-1990 graduation statistics include therefore two "classes" in one year. This was a one-time anomaly.

Source: Registrar

Undergraduate Degrees Conferred* By Degree and Number of Majors

	1986-87	1987-88	1988-89	1989-90	1990-91
Arts and Sciences					
А.В.					
Single Major	1,005	1,001	1,088	1,049	1,040
Double Major	144	151	182	198	209
Triple Major					1
	1,149	1,152	1,270	1,247	1,250
B.S.					
Single Major	145	97	90	96	93
Double Major	4	6	30	11	12
Triple Major		1	1	1	
	149	104	121	108	105
Total Arts & Sciences	1,298	1,256	1,391	1,355	1,355
School of Education-A.B.				n .	
Single Major	84	85	126	118	94
Double Major	57	71	54	43	57
Triple Major	1	3	2	-	1
Total School of Education	142	159	182	161	152
School of Management-B.S.					
Single Major	464	473	446	418	458
Double Major	106	74	85	98	126
Triple Major	1	1	1	-	1
Total School of Management	571	548	532	516	585
School of Nursing-B.S.	141	128	90	86	83
Subtotal-Undergraduate Day Degrees Conferred	2,152	2,091	2,195	2,118	2,175
Evening College-A.B.					
Single Major	144	135	126	150	187
Double Major	-	3	3	6	-
Triple Major		2			
Total Evening College	144	140	129	156	187
Total Undergraduate Degrees Conferred	2,296	2,231	2,324	2,274	2,362

*September, January, and May graduations combined. Source: Registrar

Undergraduate Degrees Conferred By Major*

	1986-87	1987-88	1988-89	1989-90	1990-91
Accounting	144	112	127	114	143
Art History	9	11	11	9	9
Biochemistry	21	9	10	8	13
Biology	104	75	85	82	73
Chemistry	12	16	13	6	5
Classics	3	2	4	3	7
Communication	143	150	139	141	152
Computer Science	34	43	43	36	11
Early Childhood Education	20	17	20	20	20
Early Childhood & Special Education	_	_	1	6	3
Economics	238	239	224	195	186
Education	200	1	1	150	1
Elementary Education	59	60	49	48	50
Elementary Education & Moderate Special Needs	-	-	13	8	7
English	192	223	280	282	267
Environmental Geosciences	192	-	- 200	202	207
Finance	192	214	212	204	222
French	20	214	11	10	14
Geology			4		3
	6	—		5	
Geophysics	-	2	-7	1	- 5
German	-			93	97
History	71	81	76		
Human Development	41	55	71	47	44
Independent		1	2	1	2
Information Systems	-	-	1	3	5
Italian	4	1	-	1	5
Linguistics		-	1	2	1
Management	11	4	6	13	22
Marketing	186	157	151	151	162
Mathematics	81	51	46	39	48
Middle School Education	8	4	5	7	2
Music		-	-	-	2
Nursing	141	128	90	86	83
Operations Management	-	1	1	8	4
Organizational Studies/Human Resource Management	4	11	14	3	9
Philosophy	52	46	43	70	44
Physics	6	7	9	5	10
Political Science	155	139	192	196	215
Psychology	130	121	143	131	143
Quantitative Analysis	-	S 7	2	-	
Russian	-	-	—	<u> </u>	3
Secondary Education	10	19	21	23	24
Severe Special Needs	4	2	1	2	1
Slavic Studies	1	2	7	1	2
Sociology	30	38	38	39	38
Spanish	7	12	6	8	7
Studio Art	3	3	3	1	5
Theater	4	3	8	4	4
Theology	6	9	4	4	-
Total**	2,152	2,091	2,195	2,118	2,175

* Double and Triple majors counted by first major. ** Evening College majors are not included in this total. Source: Registrar

Undergraduate Degrees Conferred By School and Major*

		1988-89							19	89-90				1990-91				
	A	&S	Ed.	Mgt.	Nurs		A	&S	Ed.	Mgt.	Nurs		A	&S	Ed.	Mgt.	Nurs.	
	A.B.	. B.S.	A.B.			Total	A.B.	B.S.		B.S.		Total	A.B.	B.S.		-		Total
Accounting	-	-	-	127	-	127	-	_	-	114	-	114	-	-	_	143	-	143
Art History	11	-	-	-	-	11	9	-	—	-	-	9	9	-	-	_	—	9
Biochemistry	-	10	-	-	-	10	-	8		-	-	8	-	13	-	-	-	13
Biology	-	85	-	-	-	85	-	82	-	-	-	82		73	-	-	-	73
Chemistry	-	13	-	-	-	13	-	6	—	_		6	-	5	-	—	-	5
Classics	4	—	-	-		4	3	_		-	-	3	7	_	-	_	_	7
Communication	139	_	-	-	-	139	141	-	-	-	-	141	152	-	-	-	-	152
Computer Science	35	_		8	_	43	29	-	-	7	-	36	10	-	-	1	_	11
Early Childhood Education	-	_	20	-	_	20	-	_	20	÷.	-	20	-	_	20	<u> </u>	_	20
Early Childhood &			20								20102	20						
Special Education			1			1	-		6			6			3	-	-	3
Economics	214	_	-	10	_	224	182	- 2	-	13		195	169		-	17	-	186
Education	214		1	10	-		102			15	-	155	105			11		
Elementary Education		-	49	-	-	$\frac{1}{49}$	-	-	48	-	-	48	-	-	50	-		$\frac{1}{50}$
	-	_	49	-	-	49	-	-	48	-	-	40	-	-	50	1	-	50
Elementary Education &			10			10			0			0			7			77
Moderate Special Needs	000	—	13	-		13	000	-	8	-	—	8	007	-	7	-	1996	7
English	280	—	-	-	-	280	282	_	-	-	-	282	267	_	-		-	267
Environmental Geosciences		-	-	-			-	1_		-		1	-	2	-			2
Finance		_	-	212	-	212	-	-	-	204	-	204		-	-	222	-	222
French	11		-	-		11	10	-	-	-		10	14	-	—	-	-	14
Geology	-	4	-	-	-	4		5			-	5_	-	3		-	-	3
Geophysics	-	-	-	-	-	-	-	1	—	-	-	1	-	-	—	-	-	-
German	7	-	-	-	-	7	1	-	-	-	-	1	5	—	—	-	-	5
History	76	-	-	-	-	76	93	-	-	-	-	93	97	-	-	-	-	97
Human Development		-	71	-	-	71	-	-	47	-	-	47	-	_	44	-	-	44
Independent	2	—	-	-	-	2	1	-	-	_	-	1	2	_		-	-	2
Information Systems	_	_	-	1	_	1	-	-	-	3	<u> </u>	3	_	-	-	5	_	5
Italian	-	-	-	-	-	-	1	-	-	-	-	1	5	-	-	_	-	5
Linguistics	1	-	-	-	-	1	2	-	-	-	-	2	1	-	-	-	-	1
Management	_	_	-	6	-	6	-	_	_	13	-	13-	-	-	-	22		22
Marketing	-	_	-	151	-	151	-	-		151	-	151	-	_	_	162	_	162
Mathematics	46	_	-	-	-	46	39	-	-	_	_	39	48	-	-	-	-	48
Middle School Education	-	-	5		_	5	-		7		_	7	-		2			
Music			5		-	-			-		-		2		4			22
Nursing					90	90		_	- 2		86	86	4		- 3		83	83
			_	- 7		1		_	_					_	-	4	05	4
Operations Management	-	-	-	1_	-		-	_		8	-	8	-		-	.4_		4
Organizational Studies/Hur	nan			14		14				9		2				0		. 9
Resource Management	-	-	-	14	-	14	-	-	-	3	-	3		-	-	9	-	
Philosophy	43	-	-	-	-	43	70		-	_	_	70	44	-	-		-	44
Physics	-	9	-	-	-	9	-	5	-	-	-	5	1	9	-	—	—	10
Political Science	192	-	-	-	-	192	196	-	-	-	-	196	215	-	-	-	-	215
Psychology	143	-	-	-		143	131	-	-	-	-	131	143	-	-	-	-	143
Quantitative Analysis	-	-	-	2	-	2	-	_	-	-	-	-	-	-	-	-	-	-
Romance Languages	—	—	-	-	-	-	-	-	-	-	-	-	-	-	-	—	-	-
Russian	-	-	-	-	-	-	-	-	-	_	-	-	3	_	-	-	_	3
Secondary Education	-	-	21	-	-	21	-	-	23	-	-	23	-	-	24	_	-	24
Severe Special Needs	-	_	1	-	-	1	-	-	2	-		2	-	-	1	-	—	1
Slavic Studies	7	_	_	-	_	7	1	-	_	-	-	1	2	-	_	-	_	2
Sociology	38	-				38	39	-	-	-	-	39	38	-	-	-	-	2 38
Spanish	6	_	-	_		6	8		- 2	_	_	8	7	_	_	-	_	7
Studio Art	3	_	_	_	_	3	1	_		_	_	1	5	-			_	5
Theater					-	8	4			-	-	- 4	4					- 4
Theology	4	_	-	-	-	4	4	-	-	_	_	4	4	_	_	-	Ξ.	4
			100														23-50	
Total**	1,270	121	182	532	90 2	2,195	1,247	108	161	516	86	2,118	1,250	105	152	585	83	2,175

* Double and Triple majors counted by first major. ** Evening College majors are not included in this total. Source: Registrar

Graduate Degrees Conferred, 1990-91* By School, Degree, and Primary Field

		Doctorates		Master	's/Certific:	ates/J.D.		Total	
	Men	Women	Total	Men	Women	Total	Men	Women	Tota
Graduate School of Arts & Sciences			******						
Humanities									
American Studies	-	<u></u>	-	1	2	3	1	2	3
Classics	—		-	4		4	4	10.11	4
English	-	1	1	11	25	36	11	26	37
Linguistics			2	-		-			-
Mathematics	-	-	-	3	5	8	3	5	8
Philosophy	4	1	5	8	5	13	12	6	18
Romance Languages	1	200	1	2	9	11	3	9	12
Slavic Studies	-	-	-	1	1	2	1	1	2
Theology		-	23 2	2	3	5	2	3	5
Social Sciences							a.		
Economics	2	2	4	3	3	6	5	5	10
History	4	-	4	7	4	11	11	4	15
Political Science	3		3	5	3	8	8	3	11
Psychology	1	_	1	1	-	1	$\overset{\circ}{2}$	-	2
Sociology	5	2	7	3	5	8	8	7	15
	v	2		•	v	Ų	U	9	
Sciences				9		0	0	1	
Biology	- 0	-	-	2	1	3	2	1	3 12
Chemistry Cooleren (Cooleren	3	5	8	2	2	4	5	7	
Geology/Geophysics	-			2	2	4	2	2	4
Physics	5	-	5	1	-	1	6	-	6
Education									
Counseling Psychology	5	2	7	10	61	71	15	63	78
Curriculum & Instruction	9	18	27	30	85	115	39	103	142
Educational Foundations	-	4	4	4	11	15	4	15	19
Special Education & Rehabilitation	1	-	1	5	61	66	6	61	67
Religious Education & Pastoral Ministry	-	-	-	13	51	64	13	51	64
Catholic School Leadership				4	12	16	4	12	16
Nursing	_	5	5	-	63	63	-	68	68
Total - Graduate A&S	43	40	83	124	414	538	167	454	621
Graduate School of Management									
Business Administration	_	_	_	119	59	178	119	59	178
Computer Science	276			3	2	5	3	2	5
Finance		_	_	29	15	44	29	15	44
Total - Graduate Mgt.				151	76	227	151	76	227
	_			101	10	221	101	10	221
Graduate School of Social Work Social Work	_	_	-	17	108	125	17	108	125
Law School	17560				100		2081		
				140	1	202	1.40	107	906
Law (J.D.)		=	-	146	157	303	146	157	303
Total Graduate &	10	10	00	400		1 100	404	-	1.07
Professional Degrees	43	40	83	438	755	1,193	481	795	1,276

* Includes September 1990, January 1991, and May 1991 graduations. Source: Registrar

Undergraduate and Graduate Financial Aid, 1986-1991

Thousands of Dollars

	1986-87	1987-88	1988-89	1989-90	1990-91
Type of Aid - Undergraduate					
University Scholarships and Grants1	\$12,968	\$15,144	\$16,914	\$19,104	\$21,106
State Scholarships ²	1,868	2,809	2,905	2,616	2,087
Pell Grants ³	946	979	1,106	1,259	1,181
Supplemental Educational Opportunity Grants	1,352	1,389	1,278	1,360	1,363
Work-Study	1,799	1,748	1,863	1,730	1,771
Perkins Loans	2,480	2,665	2,868	2,963	2,389
Undergraduate Total ^s	\$21,413	\$24,734	\$26,934	\$29,032	\$29,898
Type of Aid - Graduate			•		
Work-Study	403	438	532	688	545
Perkins Loans ⁴	933	998	1,736	1,516	1,371
Total Undergraduate and Graduate	\$22,749	\$26,170	\$29,202	\$31,237	\$31,814

Number of Awards

1986-87	1987-88	1988-89	1989-90	1990-91
3,468	3,928	3,226	3,657	4,404
1,286	1,897	1,894	1,711	1,343
732	716	808	834	773
972	877	941	997	870
1,501	1,413	1,361	1,383	1,296
2,003	1,910	1,880	1,965	1,707
9,962	10,741	10,110	10,549	10,393
244	289	345	369	318
437	393	508	491	518
10,643	11,423	10,963	11,409	11,229
	3,468 1,286 732 972 1,501 2,003 9,962 244 437	$\begin{array}{c ccccccccccccccccccccccccccccccccccc$	$\begin{array}{c ccccccccccccccccccccccccccccccccccc$	$\begin{array}{c ccccccccccccccccccccccccccccccccccc$

¹This statistic includes regular university scholarships and grants (through the operating budget), faculty kin tuition remission, minority scholarships, athletic grants, Jesuit Reduction, Alumni Association Scholarships, and endowed monies for scholarships. ²State scholarship funds to students from Massachusetts, Vermont, Connecticut, New Jersey, Pennsylvania, Rhode Island, Maryland, Maine, New Hampshire; Gilbert Grants, and Herter Scholarships.

³Pell Grant eligibility is determined directly by the Federal Government.

⁴These loan funds (formerly called "National Direct Student Loans") are obtained by Federal Government contributions, Boston College contributions, and collections of previous loans awarded.

⁵This is a duplicated total since some students receive more than one type of aid.

Note: In an effort to minimize statistical detail, the above data does not include Boston College graduate student assistance (approximately \$5.4 million in 1990-91) administered by the various schools and departments. Also excluded are the Nursing Loan Program (\$137,450 in 1990-91), a variety of government fellowships or scholarships from fraternal organizations and clubs (\$1,624,606 in 1990-91), and Higher Education Loans processed by the Financial Aid Office and disbursed by banks (\$18,469,743 in 1990-91), all of which are open to both undergraduate and graduate students. (In addition, the University processed parental loans totaling \$8,451,189 from banks and the Massachusetts Education Loan Authority.)

Source: Financial Aid Office, Controller's Office

Jndergraduate Student Graduation Rates Freshman Matriculants in Fall 1985									
Rating at Time of Admission	Number of Fall Matriculants	Number of Graduates within Ten Semesters	Graduation Rate						
Тор 5%	214	192	89.7%						
Next 20%	806	704	87.3%						
Remaining 75%	1,226	1,000	81.6%						
Total	2,246	1,896	84.4%						

... . 2 . -

Source: Office of Enrollment Management Research

Educational Plans

Class of 1991

	Imm	ediate	Long-Term		
Highest Degree(s) Planned	Number	Percent	Number	Percent	
Master's Degree - Arts and Sciences (M.A., M.S.)	121	6.5%	270	15.4%	
Master's Degree - Professional (e.g., M.B.A., M.S.W., M.S.E., M.Div., M.Ed.)	106	5.7%	631	35.9%	
Doctorate - (Ph.D., Ed.D., D.B.A.)	24	1.3%	319	18.1%	
Medical Degree - (M.D., D.O., D.D.S., D.V.M.)	55	3.0%	84	4.8%	
Law Degree - (L.L.B. or J.D.)	195	10.6%	360	20.5%	
Other Degree or Certificate	21	1.1%	34	1.9%	
Post-Graduate Degree	522	28.2%	1,698	96.6%	
Bachelor's Degree	1,328	71.8%	60	3.4%	
Total Number of Senior Responses	1,850	100.0%	1,758	100.0%	

Source: Office of Enrollment Management Research, Spring 1991 Senior Survey

Academic Fields of Highest Planned Degree Class of 1991

Long-Term Career Plans Class of 1991

Academic Field	Rank	Percent
Business, management	1	27.5%
Law	2	19.4%
Humanities (e.g., English, history, philosophy, languages)	3	8.8%
Education	4	8.1%
Medicine	5	4.7%
Social sciences	6	4.4%
Other health field	7	3.7%
Public policy, government	8	3.5%
Communications, media	9	3.5%
Social work	10	2.5%
Fine/performing arts	11	1.8%
Computer science	12.5	1.2%
Natural Sciences	12.5	1.2%
Other field not listed		6.0%
Undecided about which field to pursue		3.7%
		100.0%

Source: Office of Enrollment Management Research, Spring 1991 Senior Survey

Career Field	Rank	Percent
Business, industry	1	26.4%
Law	2	14.5%
Medicine (all fields)	3	8.0%
University/college teaching, research	4	6.8%
Communications - media, advertising, journalism	5.5	5.5%
Arts – studio, performing, writing	5.5	5.5%
Teaching, administration (elementary, secondary)	7	5.1%
Human/social services	8	4.3%
Government, politics	9	3.8%
Homemaker	10	1.9%
University/College Administration	11.5	1.3%
Social sciences (nonacademic)	11.5	1.3%
Undecided		7.7%
Other		7.9%
		100.0%

Source: Office of Enrollment Management Research, Spring 1991 Senior Survey

ALUMNI & DEVELOPMENT



Boston College Alumni Clubs

Arizona

California Los Angeles Northern California/San Francisco San Diego Colorado Connecticut Fairfield County Hartford New Haven Florida Miami/Fort Lauderdale Palm Beach Tampa/St. Petersburg Georgia Illinois Maine Maryland Baltimore Massachusetts Cape Cod Merrimack Valley North Shore Western Massachusetts Worcester Michigan Detroit Missouri St. Louis **New Hampshire** NH Seacoast New Jersey New York Albany Buffalo Mid-Hudson New York City Rochester Svracuse North and South Carolina Ohio Cincinnati Cleveland Pennsylvania Philadelphia Western Pennsylvania **Puerto Rico Rhode Island** Texas Dallas Houston Washington Washington, D.C. Wisconsin

Source: Alumni Association

Alumni Association Board of Directors

With Committee Assignments 1991-1992

George A. Downey '61 President

Joseph B. Dowd, M.D. '49 Vice President/President-elect, Awards, Boston College Alumni Scholarship Program, Classes: Non-Anniversary, Long-Range Planning

Joseph V. Marzetti '69, CGSOM'71 Treasurer, Communications

Richard J. O'Brien '58, GSSW'60 Secretary, Clubs

Kathleen B. McMenimen '66, G'74 Past President, Athletic Liaison, Awards, Nominations

William E. Barry '62 Nominations

Leo V. Boyle, Esq. L'71 Law School

Darcel D. Clark, Esq. '83 Nominations

Jay J. Cleary '80 Career Services

William G. Downey, Esq. '62 Clubs

Katherine C. (Renda) Flaherty '74, G'79 Nominations

Susan G. Gallagher '82 Nominations

Scott A. Gieselman '85, CGSOM'88 Athletic Liaison

Irene R. Good, Esq. '86, L'89 Classes: Anniversary

John J. Hanwell, S.J. '78 Career Services, Continuing Learning, Spiritual

Laurie D. Kirkegaard '83 Social Activities, Merchandise Programs, Tours Peter S. Maher, Esq. '72, L'76 Admissions

Karen J. McCabe '87 Career Services, Women

Dennis F. Moran EC'81, CGSOM'88 CGSOM, Second Helping

Maureen O'Halloran, R.S.C.J. NC'74, L'90 Awards, Classes: Non-Anniversary

Helen Garvey O'Meara '45 GSSW

Adalor S. (Chuck) Quinter EC'87 Evening College

Nancy M. Sandman '73, G'85 Boston College Fund

Eileen O'Connell Unitas '81 Career Services, Clubs

Source: Alumni Association

Alumni Association 1991 Awards

The William V. McKenney Award Charles I. Clough, Jr. '64

Awards of Excellence

Arts & Humanities John J. McAleer, Ph.D. '45, G'49

Commerce Patrick T. Stokes '64

Education Mary E. McTernan, Ph.D. G'83

Medicine Eugene G. Laforet, M.D. '44

Public Service Catherine E. Palmer, Esq. '77

Religion Rev. M. Mark Delery, O.C.S.O. '41

Science Richard L. Monaghan, Ph.D. '70

Young Alumni Achievement Award Jeffrey D. Thielman '85

Source: Alumni Association

Alumni Regional Analysis Fall 1991

Massachusetts		
Metropolitan Boston:		
Postal Areas 01701-0	2009	12,848
02101-0	2215	23,129
Total Metropolitan Boston		35,977
Outside Metropolitan Bosto	1	15,698
Total Massachusetts		51,675
Other New England States		
Connecticut		5,436
Maine		1,363
New Hampshire		2,643
Rhode Island		2,248
Vermont		512
Total Other New England	States	12,202
Total New England		63,877
Total Outside New Engla	d	37,574
Total Alumni		101,451*

* With 101,451 members, the Boston College Alumni Association is the largest Catholic alumni organization in the world. Source: Information Services, University Relations

Alumni Geographic Distribution Fall 1991

Alabama	100	Nevada	68
Alaska	77	New Hampshire	2,643
Arizona	296	New Jersey	3,800
Arkansas	34	New Mexico	118
California*	3,657	New York*	7,711
Colorado	431	North Carolina	463
Connecticut	5,436	North Dakota	13
Delaware	174	Ohio	1,033
District of Columbia	678	Oklahoma	71
Florida	2,141	Oregon	178
Georgia	563	Pennsylvania	1,967
Guam	5	Puerto Rico	296
Hawaii	175	Rhode Island	2,248
Idaho	33	South Carolina	161
Illinois	1,461	South Dakota	20
Indiana	211	Tennessee	165
Iowa	89	Texas	943
Kansas	107	Utah	54
Kentucky	133	Vermont	512
Louisiana	182	Virginia	1,896
Maine	1,363	Virgin Islands	33
Maryland	1,804	Washington*	436
Massachusetts	51,675	West Virginia	35
Michigan	582	Wisconsin	320
Minnesota	368	Wyoming	18
Mississippi	29	Total U.S.	97,456
Missouri	343	Foreign Nations	1,807
Montana	35	Address Unknown	2,188
Nebraska	72	Total Alumni	01,451

*California, New York, and Washington include APO addresses. Note: Also included are individuals who attended Boston College for at least one year without graduating. These alumni are referred to as "EX Alumni."

Source: Information Services, University Relations

•

Living Alumni By Primary School and Class, Fall 1991

Class	A&S	Ed.	Mgt.	Nursing	Evening College	Newton College	Grad. A&S	Grad. Mgt.	Social Work	Law	Weston Theo.	Honorary Degrees	EX* Alumni	Total
1916	4	-	-	-	-	-	-	-	1- 1-	-	2 -	-	÷	4
1917	3	-	=	-	-	Ť	-		52	-		-	2	5
1918	4	-	2	-	-	Ξ.	7-	-	34	-		-	1	5
1919	•	-	2		-	H		-	-	-	41 	-		-
1920	5		-	3 - 2	-	-	-	-	-		-	-	7	12
1921	4	-	-	-		-	72 1. 0 1	-	1. 	.=	-	-	5	9
1922	6	•			-		1		•		-	-	2	9
1923	8	÷.	=	-	-	Ξ	-	-	-	-	•	•	3	11
1924	13	<u>14</u>	-	-	-	-	-	-	-	-	2	-	2	17
1925	17	8	5	-	-	8	-		•	-	2	9	5	24
1926	32	-	-	-	-		-	-	-	-	4	-	5	41
1927	32	-	-	-		-	5	-	-	-	5	-	4	46
1928	41	÷	+	-	-	-	4	-	-	-	5	-	3	53
1929	49	-	=	•	1	=	4	•	•	-	3	-	6	63
1930	59	-	H	-	2	-	7) .	-	-	3		6	77
1931	73	-	-	-	3	-	10	-	-	-	8	-	17	111
1932	75	-	-	-	5		9	•	-	6	7	1	20	123
1933	103		-	-	5		20	-	-	4	10	-	21	163
1934	120		-	-	9		23	-	-	7	9	-	25	193
1935	137	-	÷	-	16	Ξ	18	-	-	10	9	-	16	206
1936	121	÷	-	1	10	a A	11) []	9	5	2	21	179
1937	138	-		-	12		14	-	5.	16	3	1	30	214
1938	143	-	-		18		12	•	9	14	1	-	26	223
1939	178	÷ .	-	-	24		20	-	6	20	2	-	35	285
1940	189	1	-	-	16		16	-	9	22	2	-	28	283
1941	165	-	-	-	27	8	15	•	15	18	2	-	21	263
1942	170	÷	36	1 -	28		24	1	8	7	2	-	35	310
1943	185	1	43	-	22	-	9	-	11	12	1.0	-	36	319
1944	149	-	45	-	9		3	-	10	5	1	-	49	271
1945	100		20	-	11		6	-	8	4	2	-	132	283
1946	15	-	1		25	-	19	-	13	12	1	-	35	121
1947	116	-	22	-	16	-	24	-	20	18	4	-	31	251
1948	145	S.	67	3 1	14		26	-	23	39	2	-	2	318
1949	368		85	24	33		45	•	22	57	2		14	650
1950	744	-	285	32	21	30	59	•	24	76	5	-	26	1,302
1951	715	-	318	39	46	27	81	-	28	93	6	2	45	1,400
1952	443		288	68	50	28	53	-	22	71	1	-	27	1,051
1953	388	-	245	73	48	38	107	•	32	55	1	5	25	1,017
1954	323	-	217	105	57	20	125	-	27	49	2	4	43	972
1955	282		192	116	68	36	105	-	24	42	4	4	26	899

Living Alumni

By Primary School and Class, Fall 1991 (Continued)

•

Class	A&S	Ed.	Mgt.	Nursing	Evening College	Newton College	Grad. A&S	Grad. Mgt.	Social Work	Law	Weston Theo.	Honorary Degrees	EX* Alumni	Total
1956	296	132	275	112	70	34	109	•	28	56	8	4	64	1,188
1957	313	96	252	124	60	49	96		27	62	4	3	60	1,146
1958	361	130	339	162	58	55	124	-	21	55	4	6	99	1,414
1959	355	118	335	147	76	75	116		30	67	15	2	86	1,422
1960	313	129	337	199	124	97	188	2	30	58	15	5	33	1,530
1961	282	91	284	155	74	102	151	8	32	78	35	2	24	1,318
1962	317	126	239	182	87	121	100	25	39	87	23	4	43	1,393
1963	471	167	328	166	60	139	246	28	32	75	27	7	38	1,784
1964	472	183	352	132	74	184	216	25	45	78	30	5	48	1,844
1965	424	179	352	145	76	135	225	31	49	103	37	3	47	1,806
1966	436	180	343	213	70	157	256	40	49	112	33	10	39	1,938
1967	456	196	377	179	77	147	409	50	55	91	30	3	42	2,112
1968	552	280	415	142	61	182	362	49	51	114	28	5	43	2,284
1969	533	233	401	119	82	185	500	44	50	136	36	3	52	2,374
1970	527	234	352	144	91	205	473	97	59	115	-	6	43	2,346
1971	533	284	383	161	64	175	516	76	84	145	•	6	46	2,473
1972	611	285	390	138	76	246	563	58	87	174	21	6	50	2,705
1973	611	249	316	153	73	241	496	59	78	194	-	4	43	2,517
1974	960	322	384	152	80	202	403	62	96	198		5	36	2,900
1975	913	295	327	207	99	209	529	72	107	174	-	6	6	2,944
1976	1,156	363	493	229	80	5	578	74	99	203		6	5	3,291
1977	1,031	292	453	161	74	-	417	69	102	219		3	6	2,827
1978	1,218	256	455	168	93	-	479	75	92	192	-	2	2	3,032
1979	1,108	220	506	196	104	-	452	109	112	216	-	3	7	3,033
1980	1,183	171	470	201	94	-	479	116	119	226		2	1	3,062
1981	1,174	209	562	173	92		492	125	88	235	-	4	3	3,157
1982	1,242	196	560	178	106	•	516	120	94	210	-	2	6	3,230
1983	1,264	168	560	184	137	-	417	117	132	226	•	3		3,208
1984	1,375	144	547	141	124	-	363	125	118	233	-	6	5	3,181
1985	1,155	143	578	142	136	-	421	134	95	262		5	2	3,073
1986	1,256	150	581	149	133		424	135	127	220		6	2	3,183
1987	1,295	143	575	138	122		416	115	117	240	<u>1</u> -1	1	2	3,164
1988	1,300	159	541	126	90	-	447	184	117	233		6	1	3,204
1989	1,406	182	537	88	82	-	443	173	119	221		1	2	3,254
1990	1,355	166	508	86	83	-	502	179	105	204		-	2	3,190
1991	1,296	151	565	79	135	1	366	178	112	258	-	-	-	3,141
Total	35,412	7,024	17,136	6,028	3,813	3,125	14,165	2,754	3,108	6,436	461	164	1,825 1	01,451

*EX Alumni are individuals who attended Boston College for at least one year without graduating. Source: Information Services, University Relations

Living Alumni By Gender and Class, Fall 1991

Class	Women	Мел	Total	Class	Women	Men	Total
1916	×.	4	4	1955	262	637	899
1917		5	5	1956	364	824	1,188
1918	-	5	5	1957	331	815	1,146
1919	-	-	-	1958	443	971	1,414
1920	1	11	12	1959	422	1,000	1,422
1921		9	9	1960	561	969	1,530
1922	-	9	9	1961	462	856	1,318
1923	.	11	11	1962	535	858	1,393
1924	2	15	17	1963	641	1,143	1,784
1925		24	24	1964	660	1,184	1,844
1926	•	41	41	1965	603	1,203	1,806
1927	5	41	46	1966	735	1,203	1,938
1928		51	53	1967	779	1,333	2,112
1929	2 7	56	63	1968	812	1,472	2,284
1930	7	70	77	1969	882	1,492	2,374
1931	15	96	111	1970	957	1,389	2,346
1932	14	109	123	1971	1,005	1,468	2,473
1933	19	144	163	1972	1,116	1,589	2,705
1934	29	164	193	1973	1,083	1,434	2,517
1935	28	178	206	1974	1,358	1,542	2,900
1936	20	159	179	1975	1,572	1,372	2,944
1937	21	193	214	1976	1,699	1,592	3,291
1938	26	197	223	1977	1,535	1,292	2,827
1939	35	250	285	1978	1,550	1,482	3,032
1940	26	257	283	1979	1,672	1,361	3,033
1941	34	229	263	1980	1,707	1,355	3,062
1942	43	267	310	1981	1,761	1,396	3,157
1943	36	283	319	1982	1,869	1,361	3,230
1944	19	252	271	1983	1,956	1,252	3,208
1945	26	257	283	1984	1,826	1,355	3,181
1946	44	77	121	1985	1,837	1,236	3,073
1947	40	211	251	1986	1,868	1,315	3,183
1948	41	277	318	1987	1,927	1,237	3,164
1949	93	557	650	1988	1,881	1,323	3,204
1950	125	1,177	1,302	1989	1,924	1,330	3,254
1951	152	1,248	1,400	1990	1,844	1,346	3,190
1952	156	895	1,051	1991	1,833	1,308	3,141
1953	217	800	1,017			_,	
1954	244	728	972	Total	45,799	55,652	101,451

Source: Information Services, University Relations

Source	·	1986-87		1987-88		1988-89		1989-90		1990-91
Alumni	\$ 7,	258,561	\$	7,650,676	\$	9,020,402	\$	8,647,358	\$	13,461,828
Parents	1,	095,528		1,222,494		1,559,132		3,985,236		2,131,730
Friends		772,397		787,775		997,007		2,721,000		1,537,865
Corporations	3	768,351		1,717,728		2,922,620		1,757,705		2,264,229
Matching Gifts		598,997		710,238		675,083		830,295		810,653
Foundations		405,758		453,560		1,692,297		1,953,000		2,226,506
Associations		330,541		1,622,357		140,933	**	126,000		58,085
Total	\$11,2	30,133	\$1	4,164,828	\$1	7,007,474	\$2	0,020,594	\$2	2,490,896

Gifts to the University* 1006 1001

* Gifts represent cash received during the fiscal year which runs from June 1 to May 31. Source: Information Services, University Relations

Individual Donors* By Giving Club

Giving Club	Level of Gift	1986-87	1987-88	1988-89	1989-90	1990-91
President's Circle Patron	\$10,000 +	93	98	125	154	142
President's Circle	\$5,000 - \$9,999	129	145	174	159	175
FIDES Patron	\$2,500 - \$4,999	87	128	141	122	122
FIDES	\$1,000 - \$2,499	922	1,018	1,112	1,071	1,079
Tower Builders	\$500 - \$999	459	541	681	703	650
John Bapst Associates	\$250 - \$499	1,139	1,426	1,688	1,776	1,721
McElroy Associates	\$100 - \$249	5,032	5,424	6,889	7,178	6,758
Other Annual Fund	\$1 - \$99	17,262	17,333	17,969	17,126	19,669
Total Individual Donors		25,123	26,113	28,779	28,289	30,316

* Includes alumni, parents, and friends. Excludes corporations and foundations. Source: Information Services, University Relations

Alumni Donors By Primary School and Class, 1990-91

Class	A&S	Ed.	Mgt.	Nursing	Evening College	Newton College	Grad. A&S	Grad. Mgt.	Social Work	Law	Weston Theo.	Honorary Degrees	EX* Alumni	Total
1916	4	-	-	-	-	•		-		-	14	-	÷	4
1917	-	-	2	-	-	H	-	-	3	-	-	-	8	-
1918	2	÷	-	- 	-	-	-	-	-	-	•		-	2
1919	1	-	-	51 5 2		-	-)=st	-			.=0	1	2
1920	1	-	-	-	-	-	-	-	-	-			1	2
1921	1								3 4	2 2	1946 1947	-	•	1
1922	1	-	-		-	-	141	-	1 1	-	-	-	<u> 1</u>	1
1923	4	÷	8	-	-	÷.	-	-	-	-	-	-		4
1924	7	-	-	-	-	-	-	-	-	-	-	- :		7
1925	6	-	-		. .	-		.=	-	-	-) , =0	1	7
1926	17	-		-	-	-		s 1925 1 1 10	50 (CD) (*			90). 1911	-	17
1927	16	-	2 - -	-	-	-	-	-		-	-	-	1	17
1928	21	-	-	-	-1	<u>1</u>	1	-	-	-	-	-	1	23
1929	23	<u>-</u>			-	-	1	-	-	-	-	-	1	25
1930	29				-	•	-	-	-	-	-	- 3	1	30
1931	44					-	2	.		-	1	-	3	50
1932	38	_	-	-	-	-	1		2	2		- 1	5	46
1933	42	-	-		2	-	4	-		1	-		5	54
1934	60	-	-	=	1	4	7	2	-	2	-	-	7	77
1935	58	_		-	1	-	5	-	-	3	-	-04	3	70
1936	59				1			-	-	2	-	1	1	64
1937	73	-	-	-	ī	-	3	-	-	- 6	-	_	6	89
1938	65	_	-		4	_	•		6	3		-	4	82
1939	97	-	-		6	-	1		5	5	-		9	123
1940	91	1	-	-	6	2	3	2	3	5	(H	-	7	116
1941	90		1	-	1	-	5	-	7	5			5	113
1942	85	-	15	-	4	-	7	-	4	2	-	-	11	128
1943	84	-	28	-		-	1	-	4	3	-	-	11	131
1944	69	-	26	-	4	7-	-		6	-	-	-	15	120
1945	57	÷	9	-		-	-	-	3	-	-	-	18	87
1946	2	-	1		4	14	3	2	9	2		<u>-</u>	1	22
1947	37	-	7	_	3		5	-	11	2	-	-	3	68
1948	58	_	33	-	4	-	6	-	8	10	-		-	119
1949	160	_	35	8	9	-	10		8	15	-		2	247
1950	252	_	115	10	6	10	10	-	9	29	-	-	7	448
1951	270	-	102	9	12	7	20		9	23	-	2	8	460
1952	128	-	102	15	19	10	6	2	12	28		- 	4	328
1953	120	-	90	21	11	8	15	-	11	20	1	_	5	309
1954	127	_	77	31	18	5	28	_	6	18	-		4	308
1955	100	-	48	36	17	9	15	_	7	13	-	-	3	248

ē.

Alumni Donors

By Primary School and Class, 1990-91 (Continued)

Class	A&S	Ed.	Mgt.	Nursing	Evening College	Newton College	Grad. A&S	Grad. Mgt.	Social Work	Law	Weston Theo.	Honorary Degrees	EX* Alumni	Total
1956	110	41	89	34	20	6	25		5	12		-	8	350
1957	103	29	78	37	21	13	14	-	8	24			5	332
1958	114	31	99	49	11	15	26	-	4	19	-		6	374
1959	91	32	100	51	18	16	21	-	13	17	1	-	4	364
1960	104	40	92	50	21	24	32	1	14	12	-		6	396
1961	65	28	79	48	14	18	25	3	10	17	1		7	315
1962	102	32	77	63	16	31	12	9	14	27	-	-	13	396
1963	139	52	88	51	23	18	33	5	14	23	1	-	5	452
1964	140	53	119	30	19	41	37	8	18	23	1		8	497
1965	136	47	108	33	22	35	40	7	17	26	5	-	8	484
1966	128	63	113	62	17	26	40	11	12	39	2		1	514
1967	145	53	112	49	19	41	58	14	18	37	3	-	3	552
1968	205	82	127	36	13	47	62	15	20	42	2	1	7	659
1969	185	56	136	30	17	41	. 79	9	17	54	2		5	631
1970	189	75	119	42	22	46	79	27	21	43	-	ι.	4	667
1971	169	87	132	36	12	47	94	21	26	59	-	-	2	685
1972	205	83	125	35	17	46	76	25	24	54	2		4	696
1973	203	56	110	40	16	38	81	15	19	78	-	-	4	660
1974	292	78	138	40	26	36	71	13	26	74		-	. 2	796
1975	234	80	91	60	32	49	69	13	26	58	-	-	2	714
1976	299	94	142	53	16	1	66	24	25	45	-	-		765
1977	291	72	169	45	20	-	65	14	15	78		-	1	770
1978	332	57	156	49	14		64	30	20	61	-		-	783
1979	308	51	168	55	18	-	47	33	39	61	-	-	-	780
1980	328	39	151	55	22	-	79	37	17	62	-	-	-	790
1981	344	51	200	59	27		72	35	19	80		-	-	887
1982	326	39	178	46	33	-	64	31	19	67			1	804
1983	344	38	172	46	45		61	44	22	69		-	-	841
1984	391	29	167	36	33	-	39	31	25	61	-		-	812
1985	332	20	167	39	15	-	54	42	12	77		-	-	758
1986	282	36	156	30	31	-	33	38	18	61	-	1	-	686
1987	303	34	195	41	25	-	45	32	16	75	-	1	-	767
1988	308	30	145	36	18	-	34	50	25	95				741
1989	326	43	180	29	26		18	40	18	48		-		728
1990	313	38	147	18	19	-	2	33	15	63	-			648
1991	4	-	4	1	3	-	-	-	5	-	-		-	17
Total	10,290	1,770	5,321	1,644	875	684	1,876	710	764	1,940	22	4	260	26,160

Note: Double- and triple-degreed alumni are counted by their primary (or first-received) degree only. Source: Information Services, University Relations

PHYSICAL Plant



Buildings Related to Boston College Operations Location and Primary Use, Fall 1991

NameLocationPrimary UseAlumni House&85 Centre StreetAdministrativeAlumni StadiumLower CampusSportsBapst LibraryMiddle CampusLibraryBart House&85 Centre StreetJesuit Res. & AdministrativeBart Fine Arts Pavilion&85 Centre StreetJesuit Res. & AdministrativeBourneuf House18 Old Colony RoadAdministrativeBourneuf House84 College RoadAdministrativeBrock House78 College RoadAdministrativeBrock House78 College RoadAdministrativeCarnon HallMiddle CampusAcademic & AdministrativeCarney HallMiddle CampusAcademic & AdministrativeChemistry Building2609 Beacon StreetAcademic & AdministrativeCheverus Hall127 Hammond StreetAcademicConnolly Carriage House300 Hammond StreetAcademicConnolly Carriage House300 Hammond StreetStorageSlivio O. Conte Forun ² Lower CampusAcademic & AdministrativeCottage and Garage885 Centre StreetResidenceDayl House ⁴ 262 Beacon StreetJesuit ResidenceDayl House90 College RoadAdministrativeDonaldson House90 College RoadAdministrativeDonaldson House90 College RoadAdministrativeDonaldson House90 College RoadAdministrativeBart Hall102 College RoadAdministrativeGasson HallMiddle CampusAcademic & AdministrativeGu	Date Constructed or Acquired	Gross Square Footage
Alumni StadiumLower CampusSportsBapst LibraryMiddle CampusLibraryBart House& SC Centre StreetJesuit Res. & AdministrativeBarty Fine Arts Pavilion& SS Centre StreetAcademic & AdministrativeBotolph House18 Old Colony RoadAdministrativeBotolph House18 Old Colony RoadAdministrativeBourneuf House& A College RoadAdministrativeBorck House72 College RoadAdministrativeCampon HallMiddle CampusAcademic & AdministrativeCarney HallMiddle CampusAcademic & AdministrativeChewistry Building2609 Beacon StreetAcademic & AdministrativeChewistry Building2609 Beacon StreetAcademic & AdministrativeChewistry Building200 Hammond StreetStudent ResidenceConnolly Faculty Center300 Hammond StreetStudent ResidenceConnolly Faculty Center300 Hammond StreetSports & AdministrativeCottage and Garage& S5 Centre StreetResidenceCushing House& S6 Centre StreetStudent ResidenceDavilde CampusAcademic & AdministrativeCushing House& S6 Centre StreetStudent ResidenceDevlin HallMiddle CampusAcademic & AdministrativeDonaldson House90 College RoadAdministrativeDonaldson House90 College RoadAdministrativeDonaldson House90 College RoadAdministrativeFenwick Hall137 Hammond StreetStudent ResidenceFaber Hous	1974	15,822
Bapst LibraryMiddle CampusLibraryBart House885 Centre StreetJesuit Res. & Admin.Barty Fine Arts Pavilion885 Centre StreetAcademic & AdministrativeBotoneuf House18 Old Colony RoadAdministrativeBourneuf House18 Old Colony RoadAdministrativeBourneuf House18 Old Colony RoadAdministrativeThea Bowman AHANA Center72 College RoadAdministrativeBrock House78 College RoadAdministrativeCamisin HallMiddle CampusAcademic & AdministrativeCansius House ¹ 67 Lee RoadJesuit ResidenceCarney HallMiddle CampusAcademic & AdministrativeChewary Hall127 Hammond StreetStudent ResidenceClaver Hall40 Tudor RoadStudent ResidenceConnolly Faculty Center300 Hammond StreetStorageSilvio O. Conte Forum ² Lower CampusSports & AdministrativeCushing HallMiddle CampusAcademic & AdministrativeCushing HallMiddle CampusAcademic & AdministrativeDaly House ¹ 262 Beacon StreetJesuit ResidenceDaly House885 Centre StreetStudent ResidenceDaly House90 College RoadAdministrativeDaly HallMiddle CampusAcademic & AdministrativeDaly House885 Centre StreetStudent ResidenceDaly House102 College RoadAdministrativeDuchesne East/West885 Centre StreetStudent ResidenceFitzpatrick Hall137 Hammond Str	1974	243,000
Barat House885 Centre StreetJesuit Res. & Admin.Barry Fine Arts Pavilion885 Centre StreetAcademic & AdministrativeBear House'176 Commonwealth Ave.Jesuit ResidenceBotolph House18 Old Colony RoadAdministrativeBourneuf House84 College RoadAdministrativeBrock House72 College RoadAdministrativeCampion HallMiddle CampusAcademic & AdministrativeCansius House'67 Lee RoadJesuit ResidenceCarney HallMiddle CampusAcademic & AdministrativeChernistry Building2609 Beacon StreetAcademic & AdministrativeCheverus Hall127 Hammond StreetStudent ResidenceConnolly Carriage House300 Hammond StreetAcademic & AdministrativeConnolly Carriage House300 Hammond StreetStudent ResidenceCoushing HallMiddle CampusAcademic & AdministrativeCushing HallMiddle CampusAcademic & AdministrativeCushing HallMiddle CampusAcademic & AdministrativeDaving House885 Centre StreetStudent ResidenceDaving HallMiddle CampusAcademic & AdministrativeDaving HallMiddle CampusAcademic & AdministrativeDaving HallMiddle CampusAcademic & AdministrativeDaving HallMiddle CampusAcademic & AdministrativeSilvio O. Conte Forum²Lower CampusSports & AdministrativeCushing HallMiddle CampusAcademic & AdministrativeDaving HallMiddle Campus	1928	73,048
Barry Fine Arts Pavilion885 Centre StreetÁcademic & AdministrativeBea House'18 Old Colony RoadAdministrativeBotolph House84 College RoadAdministrativeBrock House72 College RoadAdministrativeCampion HallMiddle CampusAcademic & AdministrativeCarney HallMiddle CampusAcademic & AdministrativeChemistry Building2609 Beacon StreetAcademic & AdministrativeCherverus Hall127 Hammond StreetStudent ResidenceConnolly Faculty Center300 Hammond StreetStudent ResidenceConnolly Faculty Center300 Hammond StreetAcademic & AdministrativeConnolly Faculty Center300 Hammond StreetStorageSilvio O. Conte Forun ² Lower CampusSports & AdministrativeCushing HallMiddle CampusAcademic & AdministrativeCushing HallMiddle CampusAcademic & AdministrativeDaly House'262 Beacon StreetJesuit ResidenceDaly House'262 Beacon StreetJesuit ResidenceDaly House'262 Beacon StreetJesuit ResidenceDonaldson House90 College RoadAdministrativeDuchesne East/West885 Centre StreetStudent ResidenceEabord102 College RoadAdministrativeDuchesne East/West852 Centre StreetStudent ResidenceFaber House102 College RoadAdministrativeGamond's Hall200 St. Thomas More Dr.Student ResidenceFaber House102 College RoadAcademic & Admini	1928	25,392
Bea House ¹ 176 Commonwealth Ave.Jesuit ResidenceBotolph House18 Old Colony RoadAdministrativeBotorneuf House84 College RoadAdministrativeThea Bowman AHANA Center72 College RoadAdministrativeBrock House78 College RoadAdministrativeCampion HallMiddle CampusAcademic & AdministrativeCansius House ¹ 67 Lee RoadJesuit ResidenceCarney HallMiddle CampusAcademic & AdministrativeChemistry Building2609 Beacon StreetAcademic & AdministrativeCheverus Hall127 Hammond StreetStudent ResidenceConnolly Faculty Center300 Hammond StreetAcademic & AdministrativeConnolly Faculty Center300 Hammond StreetAcademic & AdministrativeCotage and Garage885 Centre StreetResidenceCushing HallMiddle CampusAcademic & AdministrativeCushing House885 Centre StreetJesuit ResidenceDavil HallMiddle CampusAcademic & AdministrativeDonaldson House90 College RoadAcademicDonaldson House90 College RoadAcademicFaber House102 College RoadAcademicFaber House137 Hammond StreetStudent ResidenceFaber House102 College RoadAcademicFaber House102 College RoadAcademicFaber House102 College RoadAcademicFaber House137 Hammond StreetStudent ResidenceFaber House102 College RoadAcademic & A	1974	23,392 39,357
Botolph House18 Old Colony RoadAdministrativeBourneuf House84 College RoadAdministrativeThea Bowman AHANA Center72 College RoadAdministrativeBrock House78 College RoadAdministrativeCampion HallMiddle CampusAcademic & AdministrativeCarney HallMiddle CampusAcademic & AdministrativeChewistry Building2609 Beacon StreetAcademic & AdministrativeCheverus Hall127 Hammond StreetAcademic & AdministrativeCheverus Hall127 Hammond StreetAcademicConnolly Faculty Center300 Hammond StreetAcademicConnolly Carriage House300 Hammond StreetAcademic & AdministrativeCottage and Garage885 Centre StreetResidenceCushing HallMiddle CampusAcademic & AdministrativeCushing House885 Centre StreetJesuit ResidenceDavily House'262 Beacon StreetJesuit ResidenceDavily House90 College RoadAdministrativeDuchesne East/West885 Centre StreetStudent ResidenceFaber House102 College RoadAcademic & AdministrativeFutorich Hall46 Tudor RoadStudent ResidenceFutorich Hall46 Tudor RoadStudent ResidenceGonaga Hall137 Hammond StreetStudent ResidenceFaber House102 College RoadAcademic & AdministrativeGonaga Hall46 Tudor RoadStudent ResidenceFutorich Hall46 Tudor RoadStudent ResidenceGonaga Hall	1974	
Bourneuf House84 College RoadAdministrativeThea Bowman AHANA Center72 College RoadAdministrativeBrock House78 College RoadAdministrativeCampion HallMiddle CampusAcademic & AdministrativeCansey HallMiddle CampusAcademic & AdministrativeChemistry Building2609 Beacon StreetAcademic & AdministrativeCheverus Hall127 Hammond StreetStudent ResidenceConnolly Faculty Center300 Hammond StreetStudent ResidenceConnolly Carriage House300 Hammond StreetScorageSilvio O. Corte Forum²Lower CampusSports & AdministrativeCushing HallMiddle CampusAcademic & AdministrativeCushing HallMiddle CampusAcademic & AdministrativeDushing House885 Centre StreetStudent ResidenceDavilson House90 College RoadAdministrativeDuchesne East/West885 Centre StreetStudent ResidenceEdmond's Hall200 St. Thomas More Dr.Student ResidenceFaber House102 College RoadAdministrativeWilliam J. Flynn StudentMiddle CampusAcademic & AdministrativeRecreation Complex ⁴ Lower CampusAcademic & AdministrativeFullMiddle CampusAcademicGames102 College RoadAdministrativeGushing Hall46 Tudor RoadStudent ResidenceEdmond's Hall137 Hammond StreetStudent ResidenceFaber House102 College RoadAcademic & AdministrativeG		4,685
Thea Bowman AHANA Center72 College RoadAdministrativeBrock House78 College RoadAdministrativeCampion HallMiddle CampusAcademic & AdministrativeCanisus House ¹ 67 Lee RoadJesuit ResidenceCarney HallMiddle CampusAcademic & AdministrativeChewerus Hall127 Hammond StreetStudent ResidenceClaver Hall40 Tudor RoadStudent ResidenceClaver Hall40 Tudor RoadStudent ResidenceConnolly Faculty Center300 Hammond StreetAcademic & AdministrativeConnolly Faculty Center300 Hammond StreetStorageSilvio O. Conte Forum ² Lower CampusSports & AdministrativeCottage and Garage885 Centre StreetResidenceUshing HallMiddle CampusAcademic & AdministrativeCushing HallMiddle CampusAcademic & AdministrativeDaldson House885 Centre StreetJesuit ResidenceDay House ¹ 262 Beacon StreetJesuit ResidenceDay House ¹ 200 St. Thomas More Dr.Student ResidenceEdmond's Hall200 St. Thomas More Dr.Student ResidenceFaber House102 College RoadAcademic & AdministrativeFenwick Hall46 Tudor RoadStudent ResidenceFitzpatrick Hall137 Hammond StreetStudent ResidenceFuench HallMiddle CampusAcademic & AdministrativeGoraga Hall149 Hammond StreetStudent ResidenceGoraga Hall149 Hammond StreetStudent ResidenceGor	1967	7,136
Brock House78 College RoadAdministrativeCampion HallMiddle CampusAcademic & AdministrativeCanisius House'67 Lee RoadJesuit ResidenceCarney HallMiddle CampusAcademic & AdministrativeChemistry Building2609 Beacon StreetAcademic & AdministrativeChewrus Hall127 Hammond StreetStudent ResidenceClaver Hall40 Tudor RoadStudent ResidenceConnolly Faculty Center300 Hammond StreetAcademicConnolly Carriage House300 Hammond StreetSports & AdministrativeCottage and Garage885 Centre StreetResidenceCushing HallMiddle CampusAcademic & AdministrativeCushing House885 Centre StreetJesuit ResidenceDaly House'262 Beacon StreetJesuit ResidenceDaly House'262 Beacon StreetJesuit ResidenceDaly House'200 St. Thomas More Dr.Student ResidenceEdmond's Hall200 St. Thomas More Dr.Student ResidenceFaber House102 College RoadAcademic & AdministrativeWilliam J. Flynn StudentTecreation Complex ⁴ Lower CampusFulton HallMiddle CampusAcademic & AdministrativeGarage Hall137 Hammond StreetStudent ResidenceWilliam J. Flynn StudentMiddle CampusAcademic & AdministrativeRecreation Complex ⁴ Lower CampusAcademic & AdministrativeFulton HallMiddle CampusAcademic & AdministrativeGonzaga Hall149 Hammond StreetStuden	1985	4,460
Campion HallMiddle CampusAcademic & AdministrativeCanisus House ¹ 67 Lee RoadJesuit ResidenceCarney HallMiddle CampusAcademic & AdministrativeChemistry Building2609 Beacon StreetAcademic & AdministrativeCheverus Hall127 Hammond StreetStudent ResidenceClaver Hall40 Tudor RoadStudent ResidenceConnolly Faculty Center300 Hammond StreetAcademic & AdministrativeConnolly Carriage House300 Hammond StreetSports & AdministrativeCottage and Garage885 Centre StreetResidenceCushing HallMiddle CampusAcademic & AdministrativeCushing HallMiddle CampusAcademic & AdministrativeCushing HallMiddle CampusAcademic & AdministrativeDuchese885 Centre StreetStudent ResidenceDaly House ¹ 262 Beacon StreetJesuit ResidenceDevlin HallMiddle CampusAcademic & AdministrativeDonaldson House90 College RoadAdministrativeDuchesne East/West885 Centre StreetStudent ResidenceFaber House102 College RoadAcademicFaber House102 College RoadAcademicFulton HallMiddle CampusAcademic & AdministrativeGasson HallMiddle CampusAcademic & AdministrativeGurter HallMiddle CampusAcademic & AdministrativeFulton HallMiddle CampusAcademic & AdministrativeGozagag Hall149 Hammond StreetStudent ResidenceGreyc	1970	3,528
Canisius House167 Lee RoadJesuit ResidenceCarney HallMiddle CampusAcademic & AdministrativeChemistry Building2609 Beacon StreetAcademic & AdministrativeCheverus Hall127 Hammond StreetStudent ResidenceClaver Hall40 Tudor RoadStudent ResidenceConnolly Faculty Center300 Hammond StreetStorageSilvio O. Conte Forum2Lower CampusSports & AdministrativeCotage and Garage885 Centre StreetResidenceCushing House885 Centre StreetStudent ResidenceDaly House1262 Beacon StreetJesuit ResidenceDaly House4262 Beacon StreetJesuit ResidenceDevlin HallMiddle CampusAcademic & AdministrativeDonaldson House90 College RoadAdministrativeDuchesne East/West885 Centre StreetStudent ResidenceEdmond's Hall200 St. Thomas More Dr.Student ResidenceFaber House102 College RoadAcademicFaber House102 College RoadAcademicFenwick Hall137 Hammond StreetStudent ResidenceWilliam J. Flynn StudentRecreation Complex'Lower CampusRecreation Complex'Lower CampusAcademic & AdministrativeGasson HallMiddle CampusAcademic & AdministrativeGasson HallMiddle CampusAcademic & AdministrativeGoragg Hall149 Hammond StreetStudent ResidenceGreycliff Hall2051 Commonwealth Ave.Student ResidenceHaley House <td< td=""><td>1972</td><td>4,146</td></td<>	1972	4,146
Carney HallMiddle CampusAcademic & AdministrativeChemistry Building2609 Beacon StreetAcademic & AdministrativeCheverus Hall127 Hammond StreetStudent ResidenceClaver Hall40 Tudor RoadStudent ResidenceConnolly Faculty Center300 Hammond StreetAcademicConnolly Carriage House300 Hammond StreetAcademicSilvio O. Conte Forum²Lower CampusSports & AdministrativeCottage and Garage885 Centre StreetResidenceCushing HallMiddle CampusAcademic & AdministrativeCushing House885 Centre StreetStudent ResidenceDaly House¹262 Beacon StreetJesuit ResidenceDevlin HallMiddle CampusAcademic & AdministrativeDonaldson House90 College RoadAdministrativeDuchesne East/West885 Centre StreetStudent ResidenceEdmond's Hall200 St. Thomas More Dr.Student ResidenceFaber House102 College RoadAcademicFitzpatrick Hall137 Hammond StreetStudent ResidenceWilliam J. Flynn StudentMiddle CampusAcademic & AdministrativeRecreation Complex⁴Lower CampusSports & AdministrativeFulton HallMiddle CampusAcademic & AdministrativeGasson HallMiddle CampusAcademic & AdministrativeGuagaga Hall149 Hammond StreetStudent ResidenceHaley House314 Hammond StreetStudent ResidenceHaley House149 Hammond StreetChild Care Center <td>1955</td> <td>64,981</td>	1955	64,981
Chemistry Building2609 Beacon StreetAcademic & AdministrativeCheverus Hall127 Hammond StreetStudent ResidenceClaver Hall40 Tudor RoadStudent ResidenceConnolly Faculty Center300 Hammond StreetAcademicConnolly Carriage House300 Hammond StreetStorageSilvio O. Conte Forum²Lower CampusSports & AdministrativeCottage and Garage885 Centre StreetResidenceCushing HallMiddle CampusAcademic & AdministrativeCushing House885 Centre StreetJesuit ResidenceDaly House¹262 Beacon StreetJesuit ResidenceDevlin HallMiddle CampusAcademic & AdministrativeDuchesne East/West885 Centre StreetStudent ResidenceEdmond's Hall200 St. Thomas More Dr.Student ResidenceFaber House102 College RoadAcademicFitzpatrick Hall137 Hammond StreetStudent ResidenceWilliam J. Flynn StudentMiddle CampusAcademic & AdministrativeGasson HallMiddle CampusAcademic & AdministrativeGuston HallMiddle CampusAcademic & AdministrativeGuston HallMiddle CampusAcademic & AdministrativeFulton HallMiddle CampusAcademic & AdministrativeGasson HallMiddle CampusAcademic & AdministrativeGuston HallMiddle CampusAcademic & AdministrativeGuston Complex⁴Lower CampusSports & AdministrativeFulton HallMiddle CampusAcademic & Administrative<	1966	3,595
Cheverus Hall127 Hammond StreetStudent ResidenceClaver Hall40 Tudor RoadStudent ResidenceConnolly Faculty Center300 Hammond StreetAcademicConnolly Carriage House300 Hammond StreetStorageSilvio O. Conte Forum²Lower CampusSports & AdministrativeCottage and Garage885 Centre StreetResidenceCushing HallMiddle CampusAcademic & AdministrativeCushing HallMiddle CampusAcademic & AdministrativeDaly House¹262 Beacon StreetJesuit ResidenceDaly House¹262 Beacon StreetJesuit ResidenceDay House¹200 St. Thomas More Dr.Student ResidenceEdmond's Hall200 St. Thomas More Dr.Student ResidenceFaber House102 College RoadAcademicFitzpatrick Hall137 Hammond StreetStudent ResidenceWilliam J. Flynn StudentRecreation Complex¹Lower CampusRecreation Complex¹Lower CampusAcademic & AdministrativeGonzaga Hall149 Hammond StreetStudent ResidenceGreycliff Hall205 I Commonwealth Ave.Student ResidenceHaley House314 Hammond StreetChild Care CenterHaley House885 Centre StreetStudent ResidenceHaley House149 Hammond StreetChild Care CenterHaley House856 Centre StreetStudent ResidenceHaley House149 Hammond StreetCademic & AdministrativeHallMiddle CampusAcademic & AdministrativeGorzaga Hall<	1962	101,059
Claver Hall40 Tudor RoadStudent ResidenceConnolly Faculty Center300 Hammond StreetAcademicConnolly Carriage House300 Hammond StreetStorageSilvio O. Conte Forum²Lower CampusSports & AdministrativeCottage and Garage885 Centre StreetResidenceCushing HallMiddle CampusAcademic & AdministrativeCushing House885 Centre StreetStudent ResidenceDay House¹262 Beacon StreetJesuit ResidenceDevlin HallMiddle CampusAcademic & AdministrativeDonaldson House90 College RoadAdministrativeDuchesne East/West885 Centre StreetStudent ResidenceEdmond's Hall200 St. Thomas More Dr.Student ResidenceFaber House102 College RoadAcademicFaber House102 College RoadAcademicFitzpatrick Hall137 Hammond StreetStudent ResidenceWilliam J. Flynn StudentMiddle CampusAcademic & AdministrativeRecreation Complex4Lower CampusAcademic & AdministrativeGonzaga Hall149 Hammond StreetStudent ResidenceGreycliff Hall2051 Commonwealth Ave.Student ResidenceHaley House314 Hammond StreetStudent ResidenceHaley Garriage House314 Hammond StreetChild Care CenterHaley House314 Hammond StreetChild Care CenterHaley House314 Hammond StreetStudent ResidenceHaley Garriage House314 Hammond StreetStudent ResidenceHa	1991	117,791
Connolly Faculty Center300 Hammond StreetAcademicConnolly Carriage House300 Hammond StreetStorageSilvio O. Conte Forum²Lower CampusSports & AdministrativeCottage and Garage885 Centre StreetResidenceCushing HallMiddle CampusAcademic & AdministrativeCushing House885 Centre StreetStudent ResidenceDaly House1262 Beacon StreetJesuit ResidenceDevlin HallMiddle CampusAcademic & AdministrativeDonaldson House90 College RoadAdministrativeDuchesne East/West885 Centre StreetStudent ResidenceEdmond's Hall200 St. Thomas More Dr.Student ResidenceFaber House102 College RoadAcademicFitzpatrick Hall46 Tudor RoadStudent ResidenceWilliam J. Flynn StudentRecreation Complex4Lower CampusFulton HallMiddle CampusAcademic & AdministrativeGasson HallMiddle CampusAcademic & AdministrativeGonzaga Hall149 Hammond StreetStudent ResidenceHaley House314 Hammond StreetStudent ResidenceHaley House314 Hammond StreetChild Care CenterHardey House116 College RoadAdaministrativeHaley House116 College RoadAdaministrativeHaley House116 College RoadAdaministrativeHaley House116 College RoadAcademic & AdministrativeHaley House116 College RoadAcademic & AdministrativeHopkins House116	1960	32,102
Connolly Carriage House300 Hammond StreetStorageSilvio O. Conte Forum²Lower CampusSports & AdministrativeCottage and Garage885 Centre StreetResidenceCushing HallMiddle CampusAcademic & AdministrativeCushing House885 Centre StreetJesuit ResidenceDaly House'262 Beacon StreetJesuit ResidenceDevlin HallMiddle CampusAcademic & AdministrativeDonaldson House90 College RoadAdministrativeDuchesne East/West885 Centre StreetStudent ResidenceEdmond's Hall200 St. Thomas More Dr.Student ResidenceFaber House102 College RoadAcademicFenwick Hall46 Tudor RoadStudent ResidenceFitzpatrick Hall137 Hammond StreetStudent ResidenceWilliam J. Flynn StudentMiddle CampusAcademic & AdministrativeRecreation Complex4Lower CampusSports & AdministrativeGaraga HallMiddle CampusAcademic & AdministrativeGreycliff Hall2051 Commonwealth Ave.Student ResidenceHaley House314 Hammond StreetChild Care CenterHaley House885 Centre StreetStudent ResidenceHaley House16 College RoadAdministrativeHaley House16 College RoadAdministrativeHaley House16 College RoadAcademic & AdministrativeHaley Carriage House314 Hammond StreetStudent ResidenceHaley House885 Centre StreetStudent ResidenceHaley House	1955	12,980
Silvio O. Conte Forum²Lower CampusSports & AdministrativeCottage and Garage885 Centre StreetResidenceCushing HallMiddle CampusAcademic & AdministrativeCushing House885 Centre StreetStudent ResidenceDaly Housei262 Beacon StreetJesuit ResidenceDevlin HallMiddle CampusAcademic & AdministrativeDonaldson House90 College RoadAdministrativeDuchesne East/West885 Centre StreetStudent ResidenceEdmond's Hall200 St. Thomas More Dr.Student ResidenceFaber House102 College RoadAcademicFrenwick Hall46 Tudor RoadStudent ResidenceFitzpatrick Hall137 Hammond StreetStudent ResidenceWilliam J. Flynn StudentMiddle CampusAcademic & AdministrativeGasson HallMiddle CampusAcademic & AdministrativeGorzaga Hall149 Hammond StreetStudent ResidenceGreycliff Hall2051 Commonwealth Ave.Student ResidenceHaley House314 Hammond StreetChild Care CenterHardey House116 College RoadAdministrativeHoykins House116 College RoadAdministrativeHoykins House116 College RoadAdministrativeKeyes North/South885 Centre StreetStudent Residence	1975	12,965
Cottage and Garage885 Centre StreetResidenceCushing HallMiddle CampusAcademic & AdministrativeCushing House885 Centre StreetStudent ResidenceDaly House'262 Beacon StreetJesuit ResidenceDevlin HallMiddle CampusAcademic & AdministrativeDonaldson House90 College RoadAdministrativeDuchesne East/West885 Centre StreetStudent ResidenceEdmond's Hall200 St. Thomas More Dr.Student ResidenceFaber House102 College RoadAcademicFaber House102 College RoadAcademicFitzpatrick Hall137 Hammond StreetStudent ResidenceWilliam J. Flynn StudentRecreation Complex'Lower CampusFulton HallMiddle CampusAcademic & AdministrativeGonzaga Hall149 Hammond StreetStudent ResidenceGreycliff Hall2051 Commonwealth Ave.Student ResidenceHaley House314 Hammond StreetChild Care CenterHardey House144 Hammond StreetChild Care CenterHardey House16 College RoadAdministrativeHovey House258 Hammond StreetStudent ResidenceHiggins Hall100 Commonwealth Ave.Student ResidenceIngracio Hall100 Commonwealth Ave.Student ResidenceKeryes North/South885 Centre StreetStudent Residence & Administrative	1975	4,330
Cushing HallMiddle CampusAcademic & AdministrativeCushing House885 Centre StreetStudent ResidenceDaly House ¹ 262 Beacon StreetJesuit ResidenceDevlin HallMiddle CampusAcademic & AdministrativeDonaldson House90 College RoadAdministrativeDuchesne East/West885 Centre StreetStudent ResidenceEdmond's Hall200 St. Thomas More Dr.Student ResidenceFaber House102 College RoadAcademicFenwick Hall46 Tudor RoadStudent ResidenceFitzpatrick Hall137 Hammond StreetStudent ResidenceWilliam J. Flynn StudentRecreation Complex ⁴ Lower CampusRecreation Complex ⁴ Lower CampusAcademic & AdministrativeGonzaga Hall149 Hammond StreetStudent ResidenceGonzaga Hall149 Hammond StreetStudent ResidenceHaley House314 Hammond StreetChild Care CenterHardey House116 College RoadAcademic & AdministrativeHardey House116 College RoadAcademic & AdministrativeHoykins House116 College RoadAcademic & AdministrativeHoykins House116 College RoadAcademic & AdministrativeHoyey House258 Hammond StreetAcademic & AdministrativeIn College RoadAcademic & AdministrativeKenny-Cottle Library885 Centre StreetStudent ResidenceKeyes North/South885 Centre StreetStudent Residence	1988	409,452
Cushing House885 Centre StreetStudent ResidenceDaly House1262 Beacon StreetJesuit ResidenceDevlin HallMiddle CampusAcademic & AdministrativeDonaldson House90 College RoadAdministrativeDuchesne East/West885 Centre StreetStudent ResidenceEdmond's Hall200 St. Thomas More Dr.Student ResidenceFaber House102 College RoadAcademicFenwick Hall46 Tudor RoadStudent ResidenceFitzpatrick Hall137 Hammond StreetStudent ResidenceWilliam J. Flynn StudentKecreation Complex ⁴ Lower CampusRecreation Complex ⁴ Lower CampusAcademic & AdministrativeFulton HallMiddle CampusAcademic & AdministrativeGonzaga Hall149 Hammond StreetStudent ResidenceGreycliff Hall2051 Commonwealth Ave.Student ResidenceHaley House314 Hammond StreetChild Care CenterHardey House885 Centre StreetStudent ResidenceHigins HallMiddle CampusAcademic & AdministrativeHovey House258 Hammond StreetStudent ResidenceHiggins HallMiddle CampusAcademic & AdministrativeHovey House258 Hammond StreetStudent ResidenceHovey House258 Hammond StreetAcademic & AdministrativeInocole Hall100 Commonwealth Ave.Student Residence & AdministrativeKeyes North/South885 Centre StreetLibrary	1974	4,342
Daly Housel262 Beacon StreetJesuit ResidenceDevlin HallMiddle CampusAcademic & AdministrativeDonaldson House90 College RoadAdministrativeDuchesne East/West885 Centre StreetStudent ResidenceEdmond's Hall200 St. Thomas More Dr.Student ResidenceFaber House102 College RoadAcademicFenwick Hall46 Tudor RoadStudent ResidenceFitzpatrick Hall137 Hammond StreetStudent ResidenceWilliam J. Flynn StudentKacademic & AdministrativeRecreation Complex ⁴ Lower CampusSports & AdministrativeFulton HallMiddle CampusAcademic & AdministrativeGonzaga Hall149 Hammond StreetStudent ResidenceGreycliff Hall2051 Commonwealth Ave.Student ResidenceHaley House314 Hammond StreetChild Care CenterHardey House885 Centre StreetStudent ResidenceHiggins HallMiddle CampusAcademic & AdministrativeHopkins House116 College RoadAdministrativeHopkins House116 College RoadAdministrativeHovey House258 Hammond StreetAcademic & AdministrativeHovey House258 Scentre StreetStudent Residence & AdministrativeIgnacio Hall100 Commonwealth Ave.Student Residence & AdministrativeKeyes North/South885 Centre StreetStudent Residence & Administrative	1960	67,303
Devlin HallMiddle CampusAcademic & AdministrativeDonaldson House90 College RoadAdministrativeDuchesne East/West885 Centre StreetStudent ResidenceEdmond's Hall200 St. Thomas More Dr.Student ResidenceFaber House102 College RoadAcademicFenwick Hall46 Tudor RoadStudent ResidenceFitzpatrick Hall137 Hammond StreetStudent ResidenceWilliam J. Flynn StudentEccreation Complex ⁴ Lower CampusFulton HallMiddle CampusAcademic & AdministrativeGonzaga Hall149 Hammond StreetStudent ResidenceGreycliff Hall2051 Commonwealth Ave.Student ResidenceHaley House314 Hammond StreetChild Care CenterHardey House885 Centre StreetStudent ResidenceHardey House116 College RoadAdministrativeHoykins House116 College RoadAdministrativeHovey House258 Hammond StreetAcademic & AdministrativeHowey House258 Hammond StreetAcademic & AdministrativeHovey House258 Hammond StreetAcademic & AdministrativeHorey House258 Hammond StreetAcademic & AdministrativeHovey House258 Hammond StreetAcademic & AdministrativeKeyes North/South885 Centre StreetLibraryKeyes North/South885 Centre StreetLibrary	1974	25,709
Donaldson House90 College RoadAdministrativeDuchesne East/West885 Centre StreetStudent ResidenceEdmond's Hall200 St. Thomas More Dr.Student ResidenceFaber House102 College RoadAcademicFenwick Hall46 Tudor RoadStudent ResidenceFitzpatrick Hall137 Hammond StreetStudent ResidenceWilliam J. Flynn StudentEccreation Complex ⁴ Lower CampusFulton HallMiddle CampusAcademic & AdministrativeGonzaga Hall149 Hammond StreetStudent ResidenceGreycliff Hall2051 Commonwealth Ave.Student ResidenceHaley House314 Hammond StreetChild Care CenterHardey House885 Centre StreetStudent ResidenceHardey House116 College RoadAdministrativeHoyey House258 Hammond StreetAcademic & AdministrativeHovey House258 Hammond StreetAcademic & AdministrativeHorey House258 Hammond StreetAcademic & AdministrativeKeyes North/South885 Centre StreetLibraryKeyes North/South885 Centre StreetStudent Residence	1981	5,584
Duchesne East/West885 Centre StreetStudent ResidenceEdmond's Hall200 St. Thomas More Dr.Student ResidenceFaber House102 College RoadAcademicFenwick Hall46 Tudor RoadStudent ResidenceFitzpatrick Hall137 Hammond StreetStudent ResidenceWilliam J. Flynn StudentExercation Complex ⁴ Lower CampusFulton HallMiddle CampusAcademic & AdministrativeGasson HallMiddle CampusAcademic & AdministrativeGonzaga Hall149 Hammond StreetStudent ResidenceGreycliff Hall2051 Commonwealth Ave.Student ResidenceHaley House314 Hammond StreetChild Care CenterHardey House116 College RoadAdministrativeHopkins House116 College RoadAdministrativeHovey House258 Hammond StreetAcademic & AdministrativeIn College RoadAdministrativeAcademic & AdministrativeHovey House258 Hammond StreetAcademic & AdministrativeKeyes North/South885 Centre StreetStudent Residence & Admin.	1924	95,264
Edmond's Hall200 St. Thomas More Dr.Student ResidenceFaber House102 College RoadAcademicFenwick Hall46 Tudor RoadStudent ResidenceFitzpatrick Hall137 Hammond StreetStudent ResidenceWilliam J. Flynn StudentEower CampusSports & AdministrativeRecreation Complex ⁴ Lower CampusAcademic & AdministrativeFulton HallMiddle CampusAcademic & AdministrativeGonzaga Hall149 Hammond StreetStudent ResidenceGreycliff Hall2051 Commonwealth Ave.Student ResidenceHaley House314 Hammond StreetChild Care CenterHardey House885 Centre StreetStudent ResidenceHiggins HallMiddle CampusAcademic & AdministrativeHopkins House116 College RoadAdministrativeHovey House258 Hammond StreetAcademic & AdministrativeIgnacio Hall100 Commonwealth Ave.Student Residence & AdministrativeKeyes North/South885 Centre StreetStudent Residence & Administrative	1975	3,910
Faber House102 College RoadAcademicFenwick Hall46 Tudor RoadStudent ResidenceFitzpatrick Hall137 Hammond StreetStudent ResidenceWilliam J. Flynn StudentIower CampusSports & AdministrativeRecreation Complex ⁴ Lower CampusAcademic & AdministrativeFulton HallMiddle CampusAcademic & AdministrativeGasson HallMiddle CampusAcademic & AdministrativeGonzaga Hall149 Hammond StreetStudent ResidenceGreycliff Hall2051 Commonwealth Ave.Student ResidenceHaley House314 Hammond StreetChild Care CenterHardey House885 Centre StreetStudent ResidenceHiggins HallMiddle CampusAcademic & AdministrativeHopkins House116 College RoadAdministrativeHovey House258 Hammond StreetAcademic & AdministrativeIgnacio Hall100 Commonwealth Ave.Student Residence & AdministrativeKeyes North/South885 Centre StreetStudent Residence & Administrative	1974	54,193
Fenwick Hall46 Tudor RoadStudent ResidenceFitzpatrick Hall137 Hammond StreetStudent ResidenceWilliam J. Flynn StudentIower CampusSports & AdministrativeRecreation Complex ⁴ Lower CampusAcademic & AdministrativeFulton HallMiddle CampusAcademic & AdministrativeGosson HallMiddle CampusAcademic & AdministrativeGonzaga Hall149 Hammond StreetStudent ResidenceGreycliff Hall2051 Commonwealth Ave.Student ResidenceHaley House314 Hammond StreetAcademic & AdministrativeHaley Garriage House314 Hammond StreetChild Care CenterHardey House885 Centre StreetStudent ResidenceHiggins HallMiddle CampusAcademic & AdministrativeHovey House116 College RoadAdministrativeHovey House258 Hammond StreetAcademic & AdministrativeIgnacio Hall100 Commonwealth Ave.Student Residence & AdministrativeKenny-Cottle Library885 Centre StreetLibraryKeyes North/South885 Centre StreetStudent Residence	1975	245,078
Fenwick Hall46 Tudor RoadStudent ResidenceFitzpatrick Hall137 Hammond StreetStudent ResidenceWilliam J. Flynn Student137 Hammond StreetSports & AdministrativeRecreation Complex ⁴ Lower CampusSports & AdministrativeFulton HallMiddle CampusAcademic & AdministrativeGasson HallMiddle CampusAcademic & AdministrativeGonzaga Hall149 Hammond StreetStudent ResidenceGreycliff Hall2051 Commonwealth Ave.Student ResidenceHaley House314 Hammond StreetAcademic & AdministrativeHaley Garriage House314 Hammond StreetChild Care CenterHardey House885 Centre StreetStudent ResidenceHiggins HallMiddle CampusAcademic & AdministrativeHovey House116 College RoadAdministrativeHovey House258 Hammond StreetAcademic & AdministrativeIgnacio Hall100 Commonwealth Ave.Student Residence & AdministrativeKenny-Cottle Library885 Centre StreetLibraryKeyes North/South885 Centre StreetStudent Residence	1938	3,081
William J. Flynn Student Recreation Complex ⁴ Lower CampusSports & AdministrativeFulton HallMiddle CampusAcademic & AdministrativeGasson HallMiddle CampusAcademic & AdministrativeGonzaga Hall149 Hammond StreetStudent ResidenceGreycliff Hall2051 Commonwealth Ave.Student ResidenceHaley House314 Hammond StreetAcademic & AdministrativeHaley House314 Hammond StreetChild Care CenterHardey House885 Centre StreetStudent ResidenceHiggins HallMiddle CampusAcademic & AdministrativeHopkins House116 College RoadAdministrativeHovey House258 Hammond StreetAcademic & AdministrativeIgnacio Hall100 Commonwealth Ave.Student Residence & AdministrativeKenny-Cottle Library885 Centre StreetLibraryKeyes North/South885 Centre StreetStudent Residence	1960	34,008
William J. Flynn Student Recreation Complex ⁴ Lower Campus Middle CampusSports & AdministrativeFulton HallMiddle CampusAcademic & AdministrativeGasson HallMiddle CampusAcademic & AdministrativeGonzaga Hall149 Hammond StreetStudent ResidenceGreycliff Hall2051 Commonwealth Ave.Student ResidenceHaley House314 Hammond StreetAcademic & AdministrativeHaley House314 Hammond StreetChild Care CenterHardey House885 Centre StreetStudent ResidenceHiggins HallMiddle CampusAcademic & AdministrativeHopkins House116 College RoadAdministrativeHovey House258 Hammond StreetAcademic & AdministrativeIgnacio Hall100 Commonwealth Ave.Student Residence & AdministrativeKenny-Cottle Library885 Centre StreetLibraryKeyes North/South885 Centre StreetStudent Residence	1960	36,039
Recreation Complex4Lower CampusSports & AdministrativeFulton HallMiddle CampusAcademic & AdministrativeGasson HallMiddle CampusAcademic & AdministrativeGonzaga Hall149 Hammond StreetStudent ResidenceGreycliff Hall2051 Commonwealth Ave.Student ResidenceHaley House314 Hammond StreetAcademic & AdministrativeHaley Garriage House314 Hammond StreetChild Care CenterHardey House885 Centre StreetStudent ResidenceHiggins HallMiddle CampusAcademic & AdministrativeHopkins House116 College RoadAdministrativeHovey House258 Hammond StreetAcademic & AdministrativeIgnacio Hall100 Commonwealth Ave.Student Residence & AdministrativeKenny-Cottle Library885 Centre StreetLibraryKeyes North/South885 Centre StreetStudent Residence		
Fulton HallMiddle CampusAcademic & AdministrativeGasson HallMiddle CampusAcademic & AdministrativeGonzaga Hall149 Hammond StreetStudent ResidenceGreycliff Hall2051 Commonwealth Ave.Student ResidenceHaley House314 Hammond StreetAcademic & AdministrativeHaley Carriage House314 Hammond StreetChild Care CenterHardey House885 Centre StreetStudent ResidenceHiggins HallMiddle CampusAcademic & AdministrativeHopkins House116 College RoadAdministrativeHovey House258 Hammond StreetAcademic & AdministrativeIgnacio Hall100 Commonwealth Ave.Student Residence & AdministrativeKenny-Cottle Library885 Centre StreetLibraryKeyes North/South885 Centre StreetStudent Residence	1972	213,380
Gasson HallMiddle CampusAcademic & AdministrativeGonzaga Hall149 Hammond StreetStudent ResidenceGreycliff Hall2051 Commonwealth Ave.Student ResidenceHaley House314 Hammond StreetAcademic & AdministrativeHaley Carriage House314 Hammond StreetChild Care CenterHardey House885 Centre StreetStudent ResidenceHiggins HallMiddle CampusAcademic & AdministrativeHopkins House116 College RoadAdministrativeHovey House258 Hammond StreetAcademic & AdministrativeIgnacio Hall100 Commonwealth Ave.Student Residence & AdministrativeKenny-Cottle Library885 Centre StreetLibraryKeyes North/South885 Centre StreetStudent Residence	1948	80,839
Gonzaga Hall149 Hammond StreetStudent ResidenceGreycliff Hall2051 Commonwealth Ave.Student ResidenceHaley House314 Hammond StreetAcademic & AdministrativeHaley Carriage House314 Hammond StreetChild Care CenterHardey House885 Centre StreetStudent ResidenceHiggins HallMiddle CampusAcademic & AdministrativeHopkins House116 College RoadAdministrativeHovey House258 Hammond StreetAcademic & AdministrativeIgnacio Hall100 Commonwealth Ave.Student Residence & Admin.Kenny-Cottle Library885 Centre StreetLibraryKeyes North/South885 Centre StreetStudent Residence	1913	74,881
Greycliff Hall2051 Commonwealth Ave.Student ResidenceHaley House314 Hammond StreetAcademic & AdministrativeHaley Carriage House314 Hammond StreetChild Care CenterHardey House885 Centre StreetStudent ResidenceHiggins HallMiddle CampusAcademic & AdministrativeHopkins House116 College RoadAdministrativeHovey House258 Hammond StreetAcademic & AdministrativeIgnacio Hall100 Commonwealth Ave.Student Residence & AdministrativeKenny-Cottle Library885 Centre StreetLibraryKeyes North/South885 Centre StreetStudent Residence	1958	35,960
Haley House314 Hammond StreetAcademic & AdministrativeHaley Carriage House314 Hammond StreetChild Care CenterHardey House885 Centre StreetStudent ResidenceHiggins HallMiddle CampusAcademic & AdministrativeHopkins House116 College RoadAdministrativeHovey House258 Hammond StreetAcademic & AdministrativeIgnacio Hall100 Commonwealth Ave.Student Residence & Admin.Kenny-Cottle Library885 Centre StreetLibraryKeyes North/South885 Centre StreetStudent Residence	1969	12,318
Haley Carriage House314 Hammond StreetChild Care CenterHardey House885 Centre StreetStudent ResidenceHiggins HallMiddle CampusAcademic & AdministrativeHopkins House116 College RoadAdministrativeHovey House258 Hammond StreetAcademic & AdministrativeIgnacio Hall100 Commonwealth Ave.Student Residence & Admin.Kenny-Cottle Library885 Centre StreetLibraryKeyes North/South885 Centre StreetStudent Residence	1969	9,294
Hardey House885 Centre StreetStudent ResidenceHiggins HallMiddle CampusAcademic & AdministrativeHopkins House116 College RoadAdministrativeHovey House258 Hammond StreetAcademic & AdministrativeIgnacio Hall100 Commonwealth Ave.Student Residence & Admin.Kenny-Cottle Library885 Centre StreetLibraryKeyes North/South885 Centre StreetStudent Residence	1969	5,700
Higgins HallMiddle CampusAcademic & AdministrativeHopkins House116 College RoadAdministrativeHovey House258 Hammond StreetAcademic & AdministrativeIgnacio Hall100 Commonwealth Ave.Student Residence & Admin.Kenny-Cottle Library885 Centre StreetLibraryKeyes North/South885 Centre StreetStudent Residence	1974	40,152
Hopkins House116 College RoadAdministrativeHovey House258 Hammond StreetAcademic & AdministrativeIgnacio Hall100 Commonwealth Ave.Student Residence & Admin.Kenny-Cottle Library885 Centre StreetLibraryKeyes North/South885 Centre StreetStudent Residence	1966	135,903
Hovey House258 Hammond StreetAcademic & AdministrativeIgnacio Hall100 Commonwealth Ave.Student Residence & Admin.Kenny-Cottle Library885 Centre StreetLibraryKeyes North/South885 Centre StreetStudent Residence	1968	4,274
Ignacio Hall100 Commonwealth Ave.Student Residence & Admin.Kenny-Cottle Library885 Centre StreetLibraryKeyes North/South885 Centre StreetStudent Residence	1971	10,398
Kenny-Cottle Library885 Centre StreetLibraryKeyes North/South885 Centre StreetStudent Residence		125,550
Keyes North/South 885 Centre Street Student Residence	1974	70,620
	1974	65,266
Kostka Hall 149 Hammond Street Student Residence	1957	38,137
Lawrence House 122 College Road Administrative	1968	3,909
Loyola Hall 42 Tudor Road Student Residence	1955	17,046

4,795,636

Buildings Related to Boston College Operations Location and Primary Use, Fall 1991 (Continued)

			Date Constructed	Gross Square
Name	Location	Primary Use	or Acquired	Footage
Lyons Hall	Middle Campus	Academic & Administrative	1951	100,214
Mary House	885 Centre Street	Academic & Administrative	1974	4,376
McElroy Commons	Middle Campus	Student Services & Admin.	1960	157,505
McGuinn Hall	Middle Campus	Academic & Administrative	1968	145,932
Medeiros Townhouses	60 Tudor Road	Student Residence	1971	25,546
Mill Street Cottage	29 Mill Street	Residence	1974	2,879
Modular Apartments	Lower Campus	Student Residence	1970	111,880
Murray House	292 Hammond Street	Commuter Center	1967	8,490
Murray Carriage House	292 Hammond Street	Storage	1967	2,716
O'Connell House	185 Hammond Street	Student Union	1938	32,781
Thomas P. O'Neill, Jr. Library	Middle Campus	Central Research Library	1984	198,349
Parking Garage	Lower Campus	General Parking Facility	1979	146,400
Quonset Hut	885 Centre Street	Gymnasium	1974	5,964
Rahner House	96 College Road	Administrative	1952	2,799
Robsham Theater Arts Center	Lower Campus	Student Services & Academic	1981	43,445
Roncalli Hall	182 Hammond Street	Student Residence	1965	32,841
Rubenstein Hall	90 Commonwealth Ave.	Student Residence & Admin.	1973	126,755
Service Building	Middle Campus	Academic & Administrative	1948	36,988
Shaw House	377 Beacon Street	Student Residence	1962	10,856
Commander Shea Field	Lower Campus	Baseball Diamond/Soccer Field	1960	٠
Southwell Hall	38 Commonwealth Ave.	Administrative	1937	12,338
St. Mary's Hall ³	Middle Campus	Jesuit Residence	1917	138,646
St. Thomas More Hall	2150 Commonwealth Ave.	Administrative	1955	64,584
Stuart House and the				
James W. Smith Wing	885 Centre Street	Academic & Administrative	1974	108,426
Trinity Chapel (Newton)	885 Centre Street	Chapel	1974	26,238
Vouté Hall	110 Commonwealth Ave.	Student Residence	1988	89,243
Michael P. Walsh Hall	150 St. Thomas More Dr.	Student Res. & Dining Fac.	1980	205,801
Welch Hall	200 Hammond Street	Student Residence	1965	32,876
Weston Observatory	Weston, MA	Research & Administrative	1948	22,182
Williams Hall	143 Hammond Street	Student Residence	1965	32,868
Xavier Hall	44 Tudor Road	Student Residence	1955	12,938
	36 College Road	Administrative	1974	3,766
	66 Commonwealth Ave.	Student Residence & Admin.	1989	67,560
	80 Commonwealth Ave.	Student Residence	1988	70,853
	31 Lawrence Avenue	Academic	1979	5,105
	55 Lee Road	Residence	1978	7,363

Total Gross Square Footage

¹Rented to the Jesuit Community of Boston College.

²Includes "open to below" atrium space of 138,846 sq. ft.

³Owned by the Jesuit Community of Boston College.

⁴Includes "open to below" atrium space of 82,714 sq. ft.

Note: The above statistics do not include leased properties used in University operations.

Source: Space Management

Boston College Properties Fall 1991

	Building Gross Square Footage	Acres
Upper Campus		
Roncalli, Welch, and Williams Halls	98,585	3.1
O'Connell House and Upper Campus Dormitories	288,393	10.9
Total Upper Campus	386,978	14.0
Middle Campus		
Area bounded by Beacon Street, Lower Campus Road, College Road, and		
Commonwealth Avenue - including the Ignacio and Rubenstein Residence Halls,		
66 and 80 Commonwealth Avenue Residence Halls, Vouté Hall, Southwell Hall,		
and the Chemistry Building	2,081,002	43.2
B6 College Road	3,766	0.2
72 College Road (Thea Bowman AHANA Center)	3,528	0.2
78 College Road (Brock House)	4,146	0.1
84 College Road (Bourneuf House)	4,460	0.2
90 College Road (Donaldson House)	3,910	0.2
96 College Road (Rahner House)	2,799	0.1
102 College Road (Faber House)	3,081	0.2
116 College Road (Hopkins House)	4,274	0.1
122 College Road (Lawrence House)	3,909	0.1
176 Commonwealth Avenue (Bea House)	4,685	0.2
18 Old Colony Road (Botolph House)	7,136	0.4
Total Middle Campus	2,126,696	45.2
Lower Campus		
Area bounded by Lower Campus Road, Beacon Street, and		
St. Thomas More Drive (excluding MDC property)	1,618,436	52.7
2150 Commonwealth Avenue (St. Thomas More Hall)	64,584	3.4
Total Lower Campus	1,683,020	56.1
Total Chestnut Hill Campus	4,196,694	115.3
Newton Campus	488,736	40.3
Total Chestnut Hill and Newton Campuses	4,685,430	155.6
Outlying Properties		
Newton		
262 Beacon Street (Daly House)	5,584	0.5
258 Hammond Street (Hovey House)	10,398	4.1
292 Hammond Street (Murray House)	8,490	1.2
292 Hammond Street (Murray Carriage House)	2,716	÷
300 Hammond Street (Connolly Faculty Center)	12,965	1.6
300 Hammond Street (Connolly Carriage House)	4,330	-
314 Hammond Street (Haley House)	9,294	1.3
314 Hammond Street (Haley Carriage House)	5,700	-
31 Lawrence Avenue	5,105	0.3
55 Lee Road	7,363	0.4
67 Lee Road (Canisius House)	3,761	0.2
	75,706	9.6
Boston 2051 Commonwealth Avenue (Greycliff Hall)	12,318	0.1
	12,310	U.1
Weston Weston Observatory	22,182	19.4
Total Outlying Properties	110,206	29.1
		0.20
Total Properties Owned by Boston College	4,795,636	184.7

Note: The above statistics do not include rented properties used in University operations. Source: Space Management (square footage); Buildings and Grounds (acreage)

Facility Capacities Fall 1991

Facility	Location	Lecture Seating	Dinner Seating	Reception/ Standing
Athletics		554h		2412
Alumni Stadium:	Lower Campus			
Sporting Events	Lower Cumpus	32,000	2 -	_
Field Seating		3,000	-	_
Silvio O. Conte Forum	Lower Campus	0,000		
Basketball Seating	Lower cumpus	8,500	-	2
Hockey Seating	8	7,600		-
Practice Court		975		-
William J. Flynn Student Recreation Complex	Lower Campus	2,809	2,500	4,000
Auditoriums	20 ver oumpub	2,000	2,000	1,000
Barry Fine Arts Pavilion 223	Newton Campus	330	-	-
Chemistry Building 127	Middle Campus	150	-	
Cushing Hall 001	Middle Campus	160		-
Devlin Hall 012	Middle Campus	322	-	-
Fulton Hall 412	Middle Campus	322 224	-	-
Gasson Hall 305	Middle Campus	104	-	-
Higgins Hall 304	Middle Campus	160	7	#* 20
Higgins Hall 307	Middle Campus	160	-	-
McGuinn Hall 121		266	30 0)	
Robsham Theater Arts Center	Middle Campus Lower Campus	200 591	-	200
Stuart Hall 411			10 -	200
Stuart Hall 315	Newton Campus	130		
	Newton Campus	178	8 1	
Conference Rooms				
Murray Conference Room*	McElroy Commons	100	. 	-
Trustees' Board Room	McElroy Commons	40	50	<u>-</u>
Dining Halls**				
Eagle's Nest	McElroy Commons	-	450	-
Faculty Dining Room	McElroy Commons		150	-
Lyons Cafeteria	Lyons Hall	_	550	_
McElroy Dining Hall	McElroy Commons		900	-
Newton Campus Cafeteria	Stuart House	241	250	2
Newton Campus Snack Bar	Stuart House	98.0	175	_
Walsh Hall Dining Facilities:	Michael P. Walsh Hall		458	
Dining Room	Wienael I. Waish Han		(300)	-
Golden Lantern		-	(108)	
Function Rooms			(25/25)	
	2-007	-	(23/23)	•
Houses	N + C	50		100
Barat House	Newton Campus	50	64	100
Haley House	314 Hammond Street	25	20	-
Hovey House	258 Hammond Street	25		-
O'Connell House	185 Hammond Street	-		200
Lounges				
McGuinn 3rd Floor Lounge*	Middle Campus	-	50	75
McGuinn 5th Floor Lounge	Middle Campus	-	50	75
Multi-Purpose				
The Shea Room	Conte Forum	250	150	350
Gasson T-100	Middle Campus	300	140	250
Kresge Room & Lobby	Robsham Theater Arts Center	-	-	200
Newton Chapel	Newton Campus	500		

 * Murray Conference Room and the McGuinn 3rd Floor Lounge are being used as a temporary classrooms during the 1991-92 academic year. Murray Conference Room is available for other uses after 4:00 P.M. The McGuinn 3rd Floor Lounge is available after 6:00 P.M.
 **Capacities shown for dining facilities are those used for function seating, and therefore differ from capacities for student dining.
 Note: University facilities are available for function purposes through the Bureau of Conferences and/or the primary user responsible for the facility. All facilities are not available to all groups. The capacity figures are those used by the Bureau of Conferences in determining appropriate space needs for scheduled functions.

Source: Buildings and Grounds

Dining Facilities Fall 1991

Name	Location	Capacity
The Club	O'Connell House	56
Eagle's Nest Snack Bar	McElroy Commons	446
Faculty Dining Room	McElroy Commons	146
Lyons Cafeteria	Lyons Hall	550
McElroy Dining Hall	McElroy Commons	774
McElroy Cafe	McElroy Commons	91
Newton Campus Cafeteria	Stuart House	290
Newton Campus Snack Bar	Stuart House	185
Walsh Hall Dining Facilities	Michael P. Walsh Hall	468
Total Capacity		3,006

Source: Dining Department

Offices

Building	Offices	Building	Offices	Building	Offices	Building	Offices
Chestnut Hill Campu	JS					Newton Campus	
Bea House	1	Donaldson House	8	Murray House	2	Alumni House	9
Bapst Library	5	Faber House	3	O'Neill Library .	55	Barat House	6
Botolph House	12	Fulton Hall	118	Rahner House	7	Barry Fine Arts	
Bourneuf House	8	Gasson Hall	40	Robsham Theater	7	Pavilion	26
Thea Bowman		Haley House	7	Rubenstein Hall	23	Kenny-Cottle Library	/ 21
AHANA Center	7	Haley Carriage Hous	se 2	Service Building	37	Mary House	1
Brock House	7	Higgins Hall	65	Southwell Hall	12	Stuart House	101
Campion Hall	62	Hopkins House	9	St. Thomas More Ha	dl 127		
Carney Hall	237	Hovey House	13	31 Lawrence Avenue	13	Subtotal	164
Chemistry Building	31	Lawrence House	9	36 College Road	8	Weston Observatory	17
Conte Forum	54	Lyons Hall	112	0.1		•	
Cushing Hall	77	McElroy Commons	32	Subtotal	1,433	Total Offices	1,614
Devlin Hall	42	McGuinn Hall	181				

•

Note: The above statistics do not include leased properties used in University operations. Source: Space Management

Classrooms Fall 1991

Building	Number of Classrooms	Number of Stations
Barry Fine Arts Pavilion	5	490
Campion Hall	12	561
Carney Hall	25	1,107
Chemistry Building	3	246
Cushing Hall	11	736
Devlin Hall	2	373
Fulton Hall	13	945
Gasson Hall	18	883
Higgins Hall	6	536
Kenny-Cottle Library	1	125
Lyons Hall	7	318
McElroy Commons	1	45
McGuinn Hall	13	546
O'Neill Library	9	441
Robsham Theater Arts Center	2	606
Stuart House	9	578
Total	137	8,536

Source: SpaceManagement

Summary of Building Use Fall 1991

Building Use	Number of Buildings
Student Residence ¹	26
Administrative	13
Academic and Administrative ²	20
Jesuit Residence	5
Miscellaneous Use ³	19
Total	83

¹ Keyes North and South = 1, Duchesne East and West =1,

Modulars = 1

² Includes Weston Observatory.

³ Includes gymnasiums, libraries, student union, etc.

Note: The above statistics do not include leased properties used in University operations.

Source: Space Management

•

Residence Hall Capacities Fall 1991

Residence Hall	Address	Living Units	Students	Staff*	Total	
Chestnut Hill Campus	· · · · ·					
Upper Campus			10210			
Cheverus Hall	127 Hammond Street	68	134	3	137	
Claver Hall	40 Tudor Road	40	76	3	79	
Fenwick Hall	46 Tudor Road	74	142	3	145	
Fitzpatrick Hall	137 Hammond Street	73	141	3	144	
Gonzaga Hall	149 Hammond Street	79	151	3	154	
Kostka Hall	149 Hammond Street	80	154	3	157	
Loyola Hall	42 Tudor Road	52	95	3	98	
Medeiros Townhouses	60 Tudor Road	51	98	2	100	
Roncalli Hall	182 Hammond Street	70	134	3	137	
Shaw Hall	377 Beacon Street	7	23	1	24	
Welch Hall	200 Hammond Street	78	156	3	159	
Williams Hall	142 Hammond Street	72	141	3	144	
Xavier Hall	44 Tudor Road	40	74	3	77	
		784	1,519	36	1,555	
Lower Campus						
Commonwealth Avenue Dormitories -						
Building B	80 Commonwealth Avenue	42	156	6	162	
Edmond's Hall	200 St. Thomas More Drive	206	784	10	794	
Greycliff Hall	2051 Commonwealth Avenue	28	38	2	40	
Ignacio Hall	100 Commonwealth Avenue	64	358	5	363	
Modulars	St. Thomas More Drive	86	498	9	507	
Rubenstein Hall	90 Commonwealth Avenue	65	356	5	361	
Michael P. Walsh Hall	150 St. Thomas More Drive	139	784	16	800	
Vouté Hall	110 Commonwealth Avenue	57	216	6	222	
66 Commonwealth Avenue	66 Commonwealth Avenue					
		812	3,336	62	3,398	
Newton Campus		2-4- W				
Cushing House	885 Centre Street	65	119	4	123	
Duchesne East	885 Centre Street	65	127	4	131	
Duchesne West	885 Centre Street	72	131	4	135	
Hardey House	885 Centre Street	96	173	4	177	
Keyes North	885 Centre Street	77	141	5	146	
Keyes South	885 Centre Street	57	105	3	108	
		432	796	24	820	
Total		2,028	5,651	122	5,773	
	and the second s					

i

:

* Assistant Directors and Hall Directors are not included. Source: Office of University Housing

FINANCE



Highlights of Financial Operations

For the Five Years Ending May 31, 1991 (Dollars in Millions)

	1987	1988	1989	1990	1991	
Revenues						
Tuition and Fees	\$ 104.9	\$ 114.2	\$ 126.2	\$ 136.9	\$ 147.0	
Contracts and Grants	13.0	14.0	15.0	15.5	16.8	
Gifts and Investment Income*	22.6	28.0	36.7	43.2	46.1	
Auxiliary Enterprises**	36.8	40.6	48.1	52.1	56.5	
Total Revenue	\$177.3 \$19		\$226.0	\$247.7	\$266.4	
Expenditures and Transfers						
Instruction	\$ 53.0	\$ 57.7	\$ 61.5	\$ 65.4	\$ 72.1	
Libraries	8.0	8.8	9.8	9.9	11.1	
Sponsored Research	3.8	4.5	4.3	5.7	7.2	
Student Services	6.7	7.1	7.9	8.4	9.3	
Plant Maintenance	10.2	10.6	11.5	13.1	13.2	
General Administration	20.4	23.0	28.0	30.0	31.8	
Student Aid/Loans	18.8	22.1	25.3	27.5	28.9	
Auxiliary Enterprises**	35.1	38.1	47.0	48.0	52.2	
Other Transfers*	19.8	23.4	27.8	37.5	36.5	
Total Expenditures and Transfers	\$175.8	\$195.3	\$223.1	\$245.5	\$262.3	

*Gifts and Other Transfers include gifts restricted to Endowments and Plant Funds.

**Auxiliary Enterprises have been restated to include Organized Activities for 1987.

Source: Office of the Controller

Condensed Balance Sheet

As of May 31, 1991 (Dollars in Millions)

	Current Funds	Student Loan Funds	Endowment & Similar Funds	Plant Funds	Total
Assets					
Cash & Investments (at Market)	\$ 35.4	\$ 3.7	\$ 275.0	\$ 7.6	\$ 321.7
Trustee Deposits	0.7	-	37.4	29.2	67.3
Receivables & Other	8.2	30.1	0.4	7.7	46.4
Physical Plant	Η.	-	-	373.3	373.3
Depreciation	-	-	-	(91.5)	(91.5)
Total Assets (Net)	\$44.3	\$33.8	\$312.8	\$326.3	\$717.2
Liabilities & Equity					
Payables	\$ 27.1		-	\$ 6.0	\$ 33.1
Bonds & Mortgages	-	-	-	213.3	213.3
	27.1	_	-	219.3	246.4
Equity (Net)	17.2	33.8	312.8	107.0	470.8
Total Liabilities & Equity	\$44.3	\$33.8	\$312.8	\$326.3	\$717.2

Source: Office of the Controller

Tuition and Fees For the Ten Years Ending May 31, 1992

	1983	1984	1985	1986	1987	1988	1989	1990	1991	1992
Undergraduate Schools										
Arts & Sciences, Education,										
Management, Nursing	\$6,000	\$6,800	\$7,475	\$8,200	\$9,120			\$11,720	\$12,700	\$13,690
Evening College (per course)	305	335	355	380	412	442	474		546	586
Summer Session (per credit hour)	120	134	143	155	168	180	194	208	224	240
Graduate Schools										
Arts & Sciences (per credit hour)	194	218	238	258	280	300	324	350	380	412
Law School (1st year)	6,575	7,450	8,200	8,920	9,820	10,560	11,460	12,510	13,670	15,570
Law School (2nd & 3rd year)	6,575	7,450	8,200	8,920	9,820	10,560	11,460	12,510	13,670	14,830
Management (per credit hour)	210	240	265	288	318	342	372	404	438	474
Social Work	5,900	6,540	7,135	7,730	8,350	8,975	9,700	10,500	11,370	12,280
MSW part-time (per credit hour)	170	185	200	214	230	240	260	285	308	332
DSW part-time (per credit hour)	190	210	228	245	265	280	302	330	356	382
Room Charge Per Student										
Upper Campus	1,510	1,645	1,775	1,940	2,300	2,450	2,770	2,980	3,180	3,360
Modulars	1,850	2,015	2,180	2,400	2,820	3,000	3,390	3,650	3,900	4,120
Hillside-3 bedroom	1,840	2,005	2,160	2,360	2,750	2,930	3,320	3,570	3,780	3,980
Hillside 2-bedroom	1,880	2,050	2,200	2,400	2,820	3,000	3,390	3,650	3,900	4,120
Edmond's Hall	1,880	2,050	2,200	2,400	2,820	3,000			3,900	4,120
Newton	1,510	1,645	1,775	1,940	2,300	2,450	2,770	2,980	3,180	3,360
66 Commonwealth Avenue	_	_	_	1,940	2,500	2,660	2,770	2,980	3,180	3,360
Walsh Hall	1,680	1,830	1,960	2,150	2,520	2,680	3,030	3,260	3,450	3,620
Commonwealth Ave. Apartments	_	_	_	—	_	_	3,590		4,090	4,290
Commonwealth Ave. Townhouses			_	-	_	_	3,690	3,970	4,250	4,500
Board Per Student	1,600	1,725	1,840	1,950	2,070	2,200	2,380	2,530	2,650	2,790
Representative Fees										
Laboratory (Science)	144	154	220	230	240	250	260	270	280	290
Undergraduate Government	30	32	32	32	32	39	41	44	50	52
Graduate Student Association	7	10	10	12	12	12	20	20	20	20
Health/Infirmary	112	120	130	140	150	166	182	198	210	222
Recreation	60	65	65	70	76	85	95	110	120	130

Source: Boston College Policies and Procedures Manual

Boston College Tuition Restated in 1982-84 Dollars

Effect of Inflation and Real Growth

Academic Year	Tuition in Absolute Dollars	Consumer Price Index*	Tuition in Constant 1982-84 Dollars
1981-82	\$5,180	94.0	\$5,511
1982-83	\$6,000	97.6	\$6,148
1983-84	\$6,800	101.3	\$6,713
1984-85	\$7,475	105.3	\$7,099
1985-86	\$8,200	109.3	\$7,502
1986-87	\$9,120	110.5	\$8,253
1987-88	\$9,920	115.4	\$8,596
1988-89	\$10,760	120.5	\$8,929
1989-90	\$11,720	126.1	\$9,294
1990-91	\$12,700	133.8	\$9,492
1991-92	\$13,690	138.5 **	\$9,884

* CPI measured at December 31st of academic year. (1982-84 = 100)

**Estimate

Sources: Bureau of Labor Statistics and the Office of the Controller

Summary of Contract and Grant Awards* 1990-1991

-	Number of Awards	Award Total		Number of Awards	Award Total
Biology	7	\$ 599,762	Psychology	5	206,936
Chemistry	28	2,150,956	School of Education:	6	460,657
Economics	3	70,444	Campus School	5	1,365,201
English	1 75,775		Center for Testing	8	890,408
Fine Arts	1	20,000	Special Education	4	314,649
Geology and Geophysics**	6	538,639	School of Management	4	420,778
Institute for Space Research	16	4,091,978	School of Nursing	12	226,241
Law School	2	46,485	Graduate School of Social Work	. 7	417,120
Mathematics	ics 2 48,108		Theology	1	113,700
Physics	7	464,818	Other	4	281,939
Political Science	Political Science 4 82,362		Grand Total	133	\$12,886,956

* These amounts represent funds awarded to the University during the 1990-91 fiscal year. They do not include the full amount of multiyear projects.

**Includes Weston Observatory.

Source: Office of Research Administration

Contracts and Grants by Department*

Total Accounted Expense 1990-91 (Thousands of Dollars)

	Total Expense		Total Expense
Art Museum	\$ 20	Philosophy	11
Athletic Association	54	Physics	708
Biology	615	Political Science	73
Center for Testing	1,071	Psychology	76
Chemistry	2,264	School of Education	2,224
College of Arts and Sciences	10	School of Management	481
Economics	122	School of Nursing	188
Geology and Geophysics**	428	Social Welfare Research Institute	73
Graduate School of Social Work	336	Student Affairs	119
History	56	Student Aid	4,938
Institute for Space Research	3,862	Theology	121
Law School	213	Other	11
Mathematics	40	Total	\$18,114

* The amounts represent actual accounted expenditures for the referenced fiscal year. They do not reflect awards made to the University for that year.

** Includes Weston Observatory.

Source: Office of the Controller

Contracts and Grants*	
Source and Application of Funding (Thousands of Dollars)	

	1987	1988	1989	1990	1991
Source					
Government:					
Federal	\$ 9,799	\$ 11,116	\$ 11,595	\$ 12,392	\$ 13,818
State	2,083	1,689	2,092	1,697	1,278
Local	976	1,095	1,267	1,268	1,570
Non-Government	704	563	747	1,324	1,448
Total	\$13,562	\$14,463	\$15,701	\$16,681	\$18,114
Application					
Sponsored Research	\$ 5,418	\$ 6,339	\$ 6,110	\$ 7,770	\$ 9,850
Other Sponsored Programs	2,681	3,012	3,557	3,310	3,326
Student Aid	5,463	5,112	6,034	5,601	4,938
Total	\$13,562	\$14,463	\$15,701	\$16,681	\$18,114

* The amounts represent actual accounted expenditures for the referenced fiscal year. They do not reflect awards made to the University for that year.

Source: Office of the Controller

Selected Contract and Grant Awards* 1990-1991

Title	Source of Funding	Amount
Biology Department Histone-DNA Interactions During Chromatin Biosynthesis	National Institutes of Health	\$ 191,941
Chemistry Department Molecular Basis of Cellular Control Mechanisms Structural and Biochemical Implications of PAH Modified DNA Synthesis of Pradimincin A and Related Anti-HIV Agents	National Science Foundation American Cancer Society National Institutes of Health	201,633 205,000 208,152
Geology and Geophysics Monitoring Earthquake and Explosion Sources in the Soviet Union	U.S. Air Force	207,000
Institute for Space Research Ionospheric Structure Specification and Systems Effects Research of Space Science Analysis with Applications to Infrared, Particle and Field Measurements	U.S. Air Force U.S. Air Force	378,766 420,000
Physics Department The Earth's Radiation Belts, Auroral Zones Polar Caps: Particle Models, Event Studies and Effects on Materials	U.S. Air Force	212,490
Psychology Department Theory of Mind Deficits in Adult Stroke Patients	National Institutes of Health	102,529
School of Education Boston Public School Chapter 636 Collaborative Program National Commission on Testing and Public Policy	City of Boston Ford Foundation	275,676 350,000
School of Social Work Providing Professional Managerial Training to Minority Personnel in the Aging Network	National Institutes of Health	212,496

*Selected awards are greater than \$100,000. Source: Office of Research Administration

Finance 73

LIBRARIES & INFORMATION TECHNOLOGY



Boston College Libraries

Bapst Library	Law Library	School of Social Work Library
Middle Campus	Kenny-Cottle Library, Newton Campus	McGuinn Hall, Lower Level
The John J. Burns Library of	Newton Resource Center (Undergraduate)	Educational Resource Center
Rare Books and Special Collections	Chapel Basement, Newton Campus	Campion Hall
Burns Library, Middle Campus	O'Neill Library	Academic Development Center O'Neill Library
Geophysics Library Weston Observatory, Weston, MA	Central Library, Middle Campus	Source: University Librarian

.

Expenditures for Library Materials

Library	1986-87	1987-88	1988-89	1989-90	1990-91
Law	\$ 456,738	\$ 455,511	\$ 519,385	\$ 520,877	\$ 631,871
O'Neill*	1,443,148	1,644,721	1,909,336	2,071,738	2,496,418
Social Work	33,253	33,306	34,601	41,505	52,786
Total	\$1,933,139	\$2,133,538	\$2,463,322	\$2,634,120	\$3,181,075

*Includes Special Collections and other general expenditures recorded as "University Librarian." Source: Office of the Controller

Holdings by Individual Libraries

1991

Library	Volumes	Serial Subscriptions	Microform Units	Gov't. Document Volumes	Media Units
Bapst	8,486	12	-	÷	
Burns Special Collections	93,142	10	250	_	5,910
Dormitory Libraries	400	10			-
Educational Resource Center	13,606	76	5,400	-	1,100
Law	177,629	4,123	727,096	-	-
O'Neill & Newton Resource Center	901,720	9,313	1,368,656	132,034	11,940
Social Work	33,533	309	3,093	511	120
Weston Geophysics	7,814	52	2,192	-	line dae
Total	1,236,330	13,905	2,106,687	132,545	19,070

Source: University Librarian

Library Use Statistics

Library	General Circulation	Reserves Circulation	Computer Searches	Interlibrary Loans	Reference Questions
Bapst	6,960	-	-	-	-
Burns	-	<u> </u>	_	_	649
Educational Resource Center	8,080	5,600	-	_	-
Law	2,316	14,486	-	1,082	9,036
O'Neill and Newton Resource Center	211,738	78,960	62,252	17,122	125,662
O'Neill Government Documents	718			-	5,629
Social Work	7,555	13,383	2,126	511	5,242
Weston Geophysics	896			64	180
Total	238,263	112,429	64,378	18,779	146,398

Source: University Librarian

Special Library Services

Quest - Library Information System

The Quest Computer system of the Boston College Libraries provides access to 1.2 million volumes including books, media materials, microforms, newspapers and periodicals. Quest may be searched by author, title, subject or key word from terminals in the libraries or by dialing in to the system from other locations on campus. Also, major periodical indexes in the humanities, social sciences and the sciences may be searched by selecting the QWIL database when using the system.

Computer Searching

A state of the art CD-ROM network in the O'Neill Library gives patrons immediate on-site access to many important and high use databases in the fields of education, psychology, business, the social sciences, nursing and medicine, and public affairs. Dial-in access to this network is planned from other campus libraries. Additional CD-ROM databases are available on individual workstations in the O'Neill Library. New databases are added regularly and patrons should check with the Reference Department for a list of current titles.

In addition to the search capabilities available through Quest and CD-ROM, the Libraries offer patrons and researchers access to several hundred on-line databases that may be used for the retrieval of bibliographic information, text, and statistical information. To use these databases, a researcher may plan a search strategy with a reference librarian and have the librarian perform the search, or the researcher may choose from among a smaller number of on-line services, such as Dow Jones or BRS/After Dark, and, after training, perform the search himself/herself for a lesser fee. The Law School Library has on-line access to LEXIS and WESTLAW as well as other databases. Access to some of these files may be limited by contract to members of the Law School community.

The Libraries also facilitate access to many computerized databases in business, economics, and the social sciences on magnetic tape. The tapes are purchased by the Libraries and are housed in the University computing facility.

Contact the Reference Department for more information, and to arrange for demonstrations, workshops, or presentations to classes or departments.

Interlibrary Loan

The Interlibrary Loan Service is offered to students, faculty, administrators, and staff to facilitate obtaining materials not available in the Boston College Libraries. Books, photocopies of journal articles, microfilm, theses, and government documents may be borrowed from other libraries. Except for unusual items, the waiting period is from one to four weeks; for anyone willing to use the material at the holding library, a computerized system at the reference desk will provide locations. Request forms and further information are available from the Interlibrary Loan staff in each library.

Boston Library Consortium

The library is a member of the Boston Library Consortium, a group of area libraries which includes Brandeis, Boston University, Tufts, Wellesley, Northeastern, MIT, Massachusetts State Library, Boston Public Library, and the University of Massachusetts System. Faculty and graduate students may apply for a Consortium borrower's card at the Reference Department in the O'Neill Library. The Consortium maintains a central office at the Boston Public Library. Further information may be found in the User Guide and the Consortium Handbook, available in all libraries.

United States Government Publications

In 1964, Boston College was designated as one of the Federal Depository Libraries for this congressional district. This status entitles the O'Neill Library to receive, on a selective basis, United States government publications at no cost with the stipulation that they be made available to the general public. Most of the material circulates in the same manner as books. Inquiries related to the use of government documents should be directed to the Government Documents Department on the first floor of the O'Neill Library.

Media Department

The Media Department on the second floor of the O'Neill Library houses information in many formats — videocassettes, videodiscs, 16mm films, phonodiscs, audiocassettes, compact discs, sound filmstrips, and slides. All materials may be used by patrons in individual carrels or, when accompanied by a faculty member, in meeting rooms. Loans are restricted to BC faculty members and librarians. The Department collects nonprint materials in all subject areas within the University's teaching and research interests. The Vision Resources area within the Department has adaptive computer hardware and software for students with vision impairments.

New England Library Information Network/OCLC

Through membership in the New England Library Information Network (NELINET), our users have on-line access to publishing, cataloging, and interlibrary loan location information from the data bank of OCLC, Inc. which contains over 18 million bibliographic records from the Library of Congress and from 4,000 other libraries in North America.

Source: University Librarian

John J. Burns Library of Rare Books and Special Collections

The University's special collections, including the University's Archives, are housed in the magnificently appointed John J. Burns Library, located in the Bapst Library Building, north entrance. The distinguished and varied collections of the Honorable John J. Burns Library speak eloquently of the University's commitment to the preservation and dissemination of human knowledge. The Burns Library is home to nearly one hundred thousand volumes, more than three million manuscripts, and important collections of architectural records, maps, art works, photographs, films, artifacts, and ephemera. These materials are housed in the climate-controlled, secure environment of Burns either because of their rarity or because of their importance as part of a special collection. While treated with special care, these resources are available for use at Burns to all gualified students, faculty, and researchers. Indeed, their use is strongly encouraged, and visitors to Burns are always welcome, either simply to browse or to make use of the collections.

Though its collections cover virtually the entire spectrum of human knowledge, the Burns Library has achieved international recognition in several specific areas of research, most notably: Irish studies; British Catholic authors; Jesuitana; fine print; Catholic liturgy and life in America, 1925-1975; Boston history; Caribbeana; and Congressional archives. It has also won acclaim for significant holdings on nursing, detective fiction, Thomas Merton, Japanese prints, Colonial and early Republic Protestantism, and banking.

Some of the significant named collections at Burns include:

Hilaire Belloc Collection and Archives, 1870-1953
Banking Archives: Hibernia Savings Bank, Union Warren, The Provident Institution for Savings, the Yankee Bank for Finance and Savings, and the Savings Banks Association of Massachusetts
The Honorable Edward Boland Papers
Bookbuilders of Boston Archives, 1938British Catholic Authors
Burns, Oates and Washbourne Collection, 1847-1954
Gilbert Keith Chesterton Collection, 1874-1936
Citywide Coordinating Council Archives, 1975-1978
Josephine A. Dolan Collection
The Rev. Robert F. Drinan, S.J. Papers
Eire Society of Boston Archives
Fine Print Collection Howard B. Gill Papers Seamus Heaney Collection Irish Collection Jesuitana Collection, 1540-1773 **Rita Kelleher Collection** Peter Levi Collection and Papers, 1931-Liturgy and Life Collection, 1925-1975 McNiff Collection of the Stanbrook Abbey Press **Thomas Merton Collection** Meynell Family Collection Morrisey Collection of Japanese Prints, 18th-19th centuries **Nursing Archives** The Honorable Thomas P. O'Neill, Jr. Papers Salem Divines Collection Joseph Coolidge Shaw, S.J., 1821-1851, Collection **Rex Stout Collection and Archives** Francis Sweeney, S.J. Collection Francis Thompson Collection, 1859-1907 Typography and Design **University Archives** Sr. Madeleine Clemence Vaillot, O.P., Papers Nicholas M. Williams Memorial Collection of Caribbeana

The John J. Burns Library is open Monday through Friday, 9:00 a.m. to 5:00 p.m. The Library is closed on all University holidays. Visitors are always welcome and are encouraged to view the permanent exhibition areas of the Library. Guided tours are also available upon request. Patrons using the collections must do so in the Burns Reading Room where specialized reference and copy services are provided.

Source: University Librarian

Academic Development Center

The new Academic Development Center (ADC) is designed to support and enhance all aspects of academic excellence — Boston College's number one priority for the 1990's — by helping undergraduates, graduate students, and faculty improve learning quality and teaching effectiveness. The ADC, which opened its doors in September 1991, is located on the second floor of O'Neill Library in the Eileen M. and John J. Connors, Jr. Learning Center.

The ADC is a comprehensive, inclusive resource serving <u>all</u> of the University's students and faculty. To address the needs of the great majority of Boston College students, the Center provides tutoring and supplemental instruction in courses such as calculus, statistics, biology, chemistry, physics, nursing, accounting, and classical and foreign languages — along with training workshops in useful study skills and learning strategies. Graduate tutors in English help students strengthen their writing skills. (All ADC tutors are recommended and certified by their relevant academic departments; most are graduate students or outstanding seniors.)

The Center offers programs designed to challenge the most academically talented, highest achieving students — as well as programs designed to support those who are least prepared and most academically challenged. One member of the ADC's professional staff serves the needs of special populations, particularly those students with learning disabilities, helping to ensure their academic success at Boston College.

The Center also sponsors seminars, workshops, and discussions for faculty and graduate teaching fellows on strategies for successful teaching and learning. Through these and other activities, the new Academic Development Center will play an increasingly important role in enhancing the quality of teaching and learning at Boston College.

Source: University Librarian

University Archives

Archives are the official noncurrent papers and records of an institution that are deemed worthy of preservation for their legal, fiscal, or historical values. The University Archives contain the office records and documents of the various University offices, academic and otherwise, copies of all University publications, including student publications, movie footage of Boston College football, some audiovisual materials, and tape recordings of the University Lecture Series and other significant events. A significant collection of photographs documents the pictorial history of Boston College. Alumni, faculty, and Jesuit records are also preserved. In addition, the Archives are the repository for the documents of Newton College of the Sacred Heart (1946-1975); The Jesuit Education Association (1934-1970): the Catholic International Education Office (1952-1976); and the documents of the Jesuit Community of Boston College (1863-1 Location-The Burns Library

Source: University Librarian

The Language Laboratory

The Language Laboratory, serving all the language departments, English for Foreign Students, and the Boston College community at large, is located in Lyons 313. In addition to its state-of-the-art listening/recording stations and dual-teacher console, the facility includes video and film viewing rooms, microcomputers, and a short-wave radio. The Lab's audio and videotape collection, computer software, and other audiovisual learning aids directly support and/or supplement the curriculum requirements in foreign language, foreign literature, and foreign music. Lab materials are designed to assist users in the acquisition and maintenance of aural comprehension, oral and written proficiency, and cultural awareness. Prominent among the Lab's holdings are SCOLA (Satellite Communications for Learning) international news broadcasts. These live or near-live news broadcasts in Chinese, French, German, Greek, Italian, Japanese, Portuguese, Russian, Spanish and other languages are received via satellite at Boston College, videotaped by the Audiovisual Department, and stored and viewed in the Language Lab. The Language Laboratory Director and student lab assistants are available during the day and evening to assist students (undergraduate and graduate) and faculty in the operation of equipment and selection of appropriate materials for their course-related or personal language needs.

Source: Language Laboratory

Information Processing Support

The department of Information Processing Support (IPS) provides computing and communications support services to the Boston College community. Among the multitude of service and support functions that IPS offers, the three most significant areas are the Workstation program; the Training program; and basic Consulting services. The Workstation program organizes the distribution of microcomputers and terminals to faculty and staff throughout the university. It is responsible for soliciting workstation requests, determining user needs, designing workstation configurations, ordering systems, and scheduling distribution. The Training program offers more than 100 different classes each year on a wide variety of applications and topics. IPS Consulting services provide advisement, consulting, and problem resolution services to Boston College faculty, staff, and students. The following tables present a cumulative summary of the number of workstations (microcomputers and terminals) owned by the university; the number of people attending IPS training classes annually; and the annual number of user requests for assistance received by IPS staff.

Information Processing Support Service Statistics

	Academic Vice President	Executive Vice President	Vice President Human Resources	Financial Vice President	Vice President Administration	President	Vice President University Relations	Vice President Student Affairs	Information Technology	Other	Tota
1987-1988	799	16	*	82	69	7	51	67	236	14	1,341
1988-1989	1,171	32	*	119	67	14	68	89	352	24	1,936
1989-1990	1,496	35	*	122	86	18	99	128	362	29	2,375
1990-1991	1,711	13	27	137	97	23	100	142	379	52	2,681

Workstations (cumulative, by vice presidential area)

*Previously counted under the Executive Vice President's group.

Users Trained (annually, by vice presidential area)

	Academic Vice President	Executive Vice President	Vice President Human Resources	Financial Vice President	Vice President Administration	President	Vice President University Relations	Vice President Student Affairs	Information Technology	Other	Total
1987-1988	456	25	*	40	60	30	61	43	127	6	848
1988-1989*	* 1,287	89	*	112	168	84	153	122	357	20	2,392
1989-1990	505	35	*	44	66	33	60	48	140	8	939
1990-1991	641	14	56	122	30	35	83	83	238	35	1,357

*Previously counted under the Executive Vice President's group.

**1988-1989 includes U-Buy information and training sessions made possible by the addition of trainers from other departments.

User Contacts (annually, by vice presidential area)*

	Academic Vice President	Executive Vice President	Financial Vice President	Vice President Administration	President	Vice President University Relations	Vice President Student Affairs	Information Technology	Other	Total
1987-1988	6,492	288	264	132	60	456	504	780	24	9,000
1988-1989	7,368	96	204	168	168	336	576	1,620	24	10,560
1989-1990	8,364	36	156	216	468	252	660	3,360	36	13,548

*Data on user contacts is not available for the 1990-1991 academic year. Source: Information Processing Support

Management Information Systems

The department of Management Information Systems (MIS) develops and maintains the University's information systems. Each year MIS receives nearly 1,000 requests for changes or enhancements to existing programs and development of new systems. The time needed to complete these changes, enhancements, and new systems can range from two hours to many months. The Boston College information systems environment is dynamic, complex, and constantly open to change. Users of CICS (IBM's Customer Information Control System), across the university, access over 1,900 different screen formats in the on-line production system. Each night more than 195 scheduled computer jobs plus special requests are run in "batch" producing grade reports, paychecks, registration forms, bills, labels, and other vital documents. The table below presents a summary of selected performance statistics for fiscal years 1987-88, 1989-90, and 1990-91.

Management Information Systems

	1987-88	1989-90	1990-91
Connected Administrative Terminals (Coax)	275	342	370
Connected Administrative Terminals (Dial-up)	_	741	869
CICS Users	745	1,134	1,530
Administrative Computer Files	160	203	221
Special Requests (Monthly)	600	800	1,100
Programs in Library	2,200	2,430	3,125
Test Files	170	195	197
Staff	17	21	23
On-Line Transactions Under Development	100	155	140
Batch Programs Under Development	100	59	80

Source: Management Information Systems

Network Services

The Network Services department is responsible for the installation, repair, and troubleshooting of all voice and data communication networks on the various campuses of the university. The table below presents a summary of the work accomplished by Network Services during fiscal years 1989-90 and 1990-91. Several significant projects were accomplished this last year. The large proportion of project time allocated to the academic area (see below, right) reflects in part the effort devoted to networking Carney Hall and the Law School. The significant increase in project time allocated to information technology this past year is primarily a result of the engineering studies made to determine how to protect campus communication networks from lightning damage.

Network Services

Selected Projects	1989-90	1990-91	Proportion of Project Time by Area	1989-90	1990-91
Workstations Connected	250	128	Academic (excluding Libraries)	20%	44%
Voice Lines Installed	172	135	Libraries	6%	3%
DEC Data Lines Installed (Removed)	23	(7)	Finance	14%	2%
IBM Data Lines Installed	97	120	University Relations	8%	1%
Northern Telecom Data Lines Installed	125	136	Student Affairs	14%	2%
Networks Installed	34	20	Athletics	14%	10%
Networking Projects	100	62		14%	17%
Voice Trouble Calls Handled	1,900	2,342	Operations*		1000 A
Microcomputer Trouble Calls Handled	2,454	3,902	Information Technology	9%	19%
Network Service Trouble Calls Handled	1,700	874	All Other Areas	3%	2%

*Operations includes Buildings and Grounds, Dining Services, Campus Police, and the Bookstore. Source: Network Services

Computer Center

The Boston College Computer Center is responsible for the operation and support of the IBM and Digital mainframe computers, located on the fifth floor of the O'Neill Library. The Operations department of the Computer Center maintains a twentyfour hour per day, seven day per week operations schedule in support of academic and administrative computing and printing needs. The IBM and Vax Systems Programming Staff is responsible for the installation, maintenance, and support of the operating systems software, and for hardware problem detection and reporting. Support is also provided for the activities of Management Information Systems, Network Services, and Information Processing Support, as well as limited support directly to mainframe computing users.

	0993					and a second	
	1984-85	1985-86	1986-87	1987-88	1988-89	1989-90	1990-91
June	524,726	484,915	557,652	791,119	933,363	1,098,606	1,427,130
July	385,521	505,926	581,815	686,182	769,058	1,161,579	1,198,564
August	582,230	464,156	533,779	665,433	900,613	1,437,353	1,443,748
September	707,323	766,132	881,052	1,058,694	1,205,252	1,752,357	1,904,501
October	600,759	566,585	651,573	789,745	970,269	1,730,430	1,843,787
November	522,520	544,944	626,686	746,530	1,052,648	1,624,901	1,812,016
December	401,094	472,133	542,953	631,745	802,909	1,142,023	1,308,458
January	765,119	817,777	940,444	919,948	1,065,414	1,785,243	1,949,465
February	606,508	677,724	779,383	828,965	911,994	1,597,879	1,648,494
March	732,009	729,059	838,418	1,016,217	1,060,994	1,716,360	1,676,527
April	584,114	742,138	853,459	741,848	1,016,564	1,550,587	2,033,330
May	591,824	628,931	723,271	852,840	1,094,437	1,795,311	2,095,809
Total	7,003,747	7,400,420	8,510,483	9,729,266	11,783,515	18,392,629**	20,341,829

Computer Center Transaction Statistics, 1985–1991 CICS Transactions per Month*

*CICS (IBM's Customer Information Control System) is the University's integrated, on-line administrative information system.

** The 56% growth in the volume of transactions from 1988-89 to 1989-90 is largely due the implementation of U-Buy, the University's online requisition system.

Source: Computer Center

Libraries & Information Technology 83

:


ATHLETICS

ч.

.

.

•



In the "B", Chet Gladchuk, c. In the "O", Al Lukachik, le. In the "S", John Yauckoes, rt. In the "T", Dave White, lg. In the "O", Joe Manzo, lt. In the "N", Joe Zabilski, lg. In the "4", Gene Goodreault, re. In the "1", Tom Mahon, lt.

: 1 -

Boston College Names Chet Gladchuk, Jr. Director of Intercollegiate Athletics

President J. Donald Monan, S.J. announced the appointment of Chet S. Gladchuk, Jr. as the University's new Director of Intercollegiate Athletics on December 10, 1990. Gladchuk, 40, a 1973 Boston College graduate who had been Director of Athletics at Tulane University, succeeds William J. Flynn who retired after serving as Boston College's athletic director since 1957.

In announcing Gladchuk's appointment, Father Monan said: "Against a field of candidates who will be the next decade's outstanding athletic directors, Chet Gladchuk has become the clear choice to lead Boston College's athletic programs. Chet has brilliantly successful experience in each of the challenging responsibilities of the position. He resonates with Boston College's standards of accomplishments in both academics and on the playing field and he has the experience and imagination to bring those standards to a new level of fulfillment. His direction of the athletic program of a distinguished AAU University has won the admiration and affection of all who know him in New Orleans."

Gladchuk served as Director of Intercollegiate Athletics and Assistant to the Chancellor at Tulane from April 1988 through December 1990. In that time he successfully headed a \$25 million capital campaign for Tulane athletics, and planned and implemented construction of a 76,000 square foot athletic center, baseball stadium, track and tennis complex, and the renovation of the school's basketball arena. His reorganization of Tulane's athletic department resulted in a \$1 million savings while providing additional personnel and services for student-athletes. His tenure also saw the reinstatement of Tulane's Division I basketball program which had been suspended in 1985.

Chet was Associate Director of Athletics at Syracuse University from 1985 to 1988. His duties there included operations management, NCAA policy enforcement, financial aid administration, and computer operations. From 1978 through 1985, Chet was employed at the University of Massachusetts at Amherst where he was Assistant Department Head, Assistant Director of Athletics, Director of General Physical Education, and Director of Summer Sports Camps Programs. He also coached the UMass women's softball team to an undefeated regular season and the New England championship. Chet began his administrative career as Director of Athletics and Physical Education and Head Football Coach at New Hampton Prep School in New Hampton, New Hampshire from 1974 to 1978.



A native of Amherst, Massachusetts, Chet was a scholarship football player at Boston College (1969-73), and also a Dean's List student in business management. He was a recipient of the "Unsung Hero" football award given by the New England Football Writers' Association in 1972 and also won the 1972 Tim Mara Scholarship Award presented by the New York Football Giants. He obtained his master's degree in sports administration from the University of Massachusetts at Amherst in 1974.

Chet has been active in numerous civic activities in both Syracuse and New Orleans, and was awarded the Governor's Certificate of Merit for his service and dedication to Louisiana sports. In 1989 he was presented with the Mayor's Award for outstanding contributions to the City of New Orleans.

Intercollegiate Athletic Accomplishments 1990-1991

Men's Baseball

Third year coach Moe Maloney's team finished with a record of 20-14, earning their first ever Big East Tournament berth. In addition, Brian Looney, Doug MacNeil, and Brian Kelley were all named to the All-Big East Team.

Men's Basketball

Coach Jim O'Brien's team had a difficult season, finishing 11-19, but the season was brightened by their big win over Maryland in the ACC-Big East Challenge. Freshman Bill Curley, named Big East Rookie of the Year, will be the key man on the court for the Eagles.

Women's Basketball

Coach Margo Plotzke's Lady Eagles finished with a record of 12-16 coming off a grueling schedule with a young team. The 90-91 season saw senior Carla Wenger score her 1000th point against Northern Illinois, and sophomore Sarah Behn score her 1000th point against Villanova. As the ninth woman ever to score 1000 points at Boston College, Behn will surely set prestigious records during her next two seasons.

Men's Cross-Country

Coach Randy Thomas's squad had a very successful season, taking the Greater Boston Championships, placing second in the National Catholic Championships, and third in the New Englands. Senior Dermot Fitzpatrick earned Greater Boston Champion.

Women's Cross-Country

Randy Thomas' women's squad was likewise very successful, capturing the National Catholic and Greater Boston Championships, and taking second in the New Englands. Senior Jennifer Rolfe went to the NCAAs, the first Eagle to do so in eight years.

Field Hockey

Coach Sherren Granese came away from a difficult season with a record of 4-15-0. Leading scorer Joelle Kozman was named the Boston 4 All-Star and Margaret Walsh was named Boston 4 Rookie of the Year.

Football

Coach Jack Bicknell's Eagles finished with a 4-7 record in 1990. The Eagles' home game against Penn State was televised nationally by CBS Sports. First-year quarterback Glenn Foley passed for 2,189 yards, a new freshman record at the school.

Men's Golf

Coach Ed Carroll's golfers had a very successful season, led by two standouts on last year's squad. Peter Keller became the first Boston College golfer to win the New England Championship in nearly 40 years. In addition, Keller was the Big East champion and was named to the All-New England First Team. Dan Mulkern was named to the All-New England Second Team, as well as chosen for the Big East All-Academic Squad.

Women's Golf

Coach Bobbi Carson led her golfers to a 10th place finish at the ECAC Championships and defeated the perennial power and rival Princeton for the first time.

Hockey

Coach Len Ceglarski had an outstanding season, winning the Hockey East regular season championship for the sixth time, with a final record of 27-12-0. Captain David Emma had a stellar year, becoming the first Eagle to win the Hobey Baker Award as the premier hockey player in the country.

Men's Lacrosse

Coach Ed Moy's team improved in the 90-91 season, finishing with a 6-8-0 record. Standout Mark Gaffney was one of the top scorers in the country, netting 43 goals in 14 games.

Women's Lacrosse

Coach Sherren Granese's squad finished with a 6-7 record. The team was led by tri-captain Lexy Denney who scored 32 goals in 13 games and earned a spot in the North/ South All-Star Game.

Sailing

Coach Norm Reid's men and women sailors had a successful season, competing in the prestigious Kennedy Cup at Navy for the first time. In addition, the women were ranked 11th nationally and won four trophy regattas.

Men's Skiing

Finishing ninth nationally, Coach Bill Toof's skiers had another outstanding year, capturing the Eastern Collegiate Ski Conference title. In addition, senior Jim Bianchi was the ECSC individual champion.

Women's Skiing

Bill Toof's women's team had an excellent season, winning the Eastern Regional Championships. Standout on last year's team, Kristen Mohill won the Triple Crown in slalom, giant slalom, and combined.

Men's Soccer

Coach Ed Kelly continued to improve the men's team, coaching them to a record of 14-5-2 and the Big East Championship. The victory advanced them to the NCAA Tournament for the first time since 1982.

Women's Soccer

Under new head coach Therese Bonorden, the women had a tough transitional year but finished 6-2-2 in their last 10 games. Highlight of the season was the Eagles' victory over UConn, the number two team in the country.

Women's Softball

Coach Nancy McGuire's Eagles finished a great season with a 14-6 record and took second place in the Big East Tournament.

Men's Swimming and Diving

Coached by Tom Groden, the Eagles swam to a second place finish in the New Englands. Compiling a 7-3 record, the men also finished fifth in the National Catholics and fifth in the Big East.

Women's Swimming and Diving

Coach Tom Groden's women swimmers had an excellent season, finishing with a fine 10-2 record. They were the New England Champions, placed third at the National Catholics, and finished fourth in the Big East.

Men's Tennis

Coach Mark Burns led his team to their 10th Big East title in 11 years.

Women's Tennis

Coaching the women as well, Burns' Eagles captured their sixth Big East title.

Men's Track and Field

Coach Karen Keith-Dobbs' strong squad captured third place in the Greater Boston Outdoor Meet and fourth place in the New England Indoor Meet.

Women's Track and Field

Coach Keith-Dobbs led her Eagles to a second place finish in the Greater Boston Outdoor Meet and a fourth place finish in the Greater Boston Indoor Meet.

Women's Volleyball

In his sixth season, coach Gary Gildea led the court Eagles to an overall record of 15-20. Against a tough field of opponents, BC finished fourth in the Big East regular season standings.

Women's Water Polo

Under coach Jerry Moss, the Eagles had an outstanding season in only their second year as a varsity team. They finished fourth in the New England Championships behind three top 20 teams.

Wrestling

Coach Rod Buttry's grapplers captured fourth place at the National Catholic Championships, highlighting a successful season.

Source: Sports Information Office

Intercollegiate Sports Participation 1990-1991

Sport	Men	Women
Varsity		
Baseball	24	-
Basketball	14	12
Cross-Country	24	17
Fencing	-	8
Field Hockey	-	21
Football	119	-
Golf	11	15
Ice Hockey	32	_
Lacrosse	40	20
Sailing	18	13
Skiing	18	9
Soccer	23	20
Softball	-	20
Swimming/Diving	35	24
Tennis	14	10
Track — Indoor	51	27
Track — Outdoor	51	27
Volleyball	1	12
Waterpolo	16	
Wrestling	15	-
Total	501	258

Intramural Sports Participation 1990-1991

Sport	Number of Teams	Number of Participants
Men's College Basketball	44	430
Men's Pro Basketball	41	410
Women's Basketball	17	172
Touch Football	27	375
Field Goal Kicking		15
Men's Ice Hockey	16	227
Men's Singles Racquetball		39
Men's Doubles Racquetball	16	32
Women's Doubles Racquetball	9	18
Coed Doubles Racquetball	9	18
Men's Fall Softball	31	382
Coed Fall Softball	18	360
Men's Squash		6
Women's Squash		3
Spring Men's Singles Tennis	-	28
Spring Women's Singles Tennis		27
Men's Doubles Tennis	21	42
Women's Doubles Tennis	13	26
Coed Doubles Tennis	9	18
Women's Volleyball	22	240
Coed Volleyball	35	432
Little East Basketball Tourney	39	156
Men's Spring Softball Tourney	8	115
Total	375	3,571

Source: Flynn Recreation Complex

Source: Flynn Recreation Complex

Varsity Sports Records

	1986-87 W-L-T	1987-88 W-L-T	1988-89 W-L-T	1989-90 W-L-T	1990-91 W-L-T
Men's Records					10-K
Football	9-3	5-6	3-8	2-9	4-7
Basketball	11-18	18-15	12-17	8-20	11-19
Ice Hockey	31-8	13-18-3	25-11-4	28-13-1	27-12
Soccer	8-8-5	4-12-3	7-11-1	8-10-1	14-5-2
Lacrosse	3-10	3-11	5-8	4-10	6-8
Baseball	13-21	15-16	20-17	21-22-1	20-14
Swimming & Diving	10-2	8-3	12-1	9-2	7-3
Women's Records					
Basketball	17-12	17-11	7-10-1	16-12	12-16
Field Hockey	7-11-2	8-10	7-4	7-11-2	4-15
Swimming & Diving	9-3	8-3	15-4	10-2	10-2
Tennis	10-3	8-4	10-2	25-16	10-3
Lacrosse	6-5	6-6	4-9	4-9	6-7
Soccer	11-6-2	7-6-2	12-7	8-9-1	6-8-3
Softball	16-17	21-7	23-12-1	23-12-1	14-6
3			and the second second second second		

Source: Sports Information Office

Varsity Football Schedules 1991 - 1994

1991		
August 31	at	Rutgers
September 7		Michigan
September 14		Georgia Tech
September 28	at	Penn State
October 12		Louisville
October 19		West Virginia
October 26	at	Army
November 2		Pittsburgh
November 9	at	Temple
November 16	at	Syracuse
November 23		Miami
1992		
September 5		Rutgers
September 12		Northwestern
September 19		Navy
September 26		Michigan State
October 10	at	West Virginia
October 17	at	Penn State
October 24	at	Tulane
October 31		Temple
November 7	at	Notre Dame
November 14		Syracuse
November 21	at	Army (in Dublin, Ireland)
1993		
September 4		Miami
September 11	at	Pittsburgh
September 18	at	Northwestern
September 25		Virginia Tech
October 9	at	Rutgers
October 16		West Virginia
October 23		Army
October 30		Tulane
November 6	at	Syracuse
November 13	at	Temple
November 20	at	Notre Dame
1994		
September 3		Temple
September 10	at	Miami
September 17	at	Michigan
September 24	10000	Pittsburgh
October 8		Notre Dame
October 15	at	West Virginia
October 22		Rutgers
A THE REAL PROPERTY AND A DRIVE AND A DRIV	at	Army
October 29	611 .	
October 29 November 5	aı	
October 29 November 5 November 12	aı	Syracuse Virginia Tech

Varsity Hockey Schedule 1991-1992

October 18		Canadian Olympic Team
October 20		U.S. Olympic Team
October 25	at	St. Lawrence University
October 26	at	Clarkson University
November 1		Michigan State University
November 2	at	University of Vermont
November 6	at	Merrimack College
November 8		Rensselaer Polytechnic Institute
November 10		University of Maine
November 15		University of New Hampshire
November 19		Merrimack College
November 22	at	Northeastern University
November 29		Army
December 1		Cornell University
December 6	at	University of Lowell
December 7	at	Boston University
December 10		Providence College
December 20-21	at	St. Paul (MN) Classic
		Bowling Green State University,
		University of Minnesota,
		Providence College
January 10		Merrimack College
January 12	at	Providence College
January 17		Northeastern University
January 18	at	University of New Hampshire
January 24		University of Lowell
January 25	at	Boston University
January 31		Kent State University
February 3		Beanpot vs. Harvard University
		(Boston Garden)
February 7	at	University of New Hampshire
February 10		Beanpot (Boston Garden)
February 14	at	University of Maine
February 15	at	University of Maine
February 21		Providence College
February 23		University of Lowell
February 28		Boston University
March 1	at	Northeastern University

HOCKEY EAST games in **Bold Type.** Source: Sports Information Office

Source: Sports Information Office

Men's Varsity Basketball Schedule 1991-1992

November 5 November 29 Marathon Oil at Eastern Michigan University November 11 Canadian National Team December 1 at University of Michigan November 26 **Brown University** December 3 College of the Holy Cross November 30 **Brooklyn** College December 7-8 at Ohio State University Tournament December 2 December 22 Northeastern University University of New Hampshire December 7 at Harvard University December 28-30 at Miami Tournament December 9 Hofstra University January 3 University of Miami December 11 University of Notre Dame at St. John's University January 5 December 15 **Providence College** College of the Holy Cross January 8 December 27-28 at Cable Car Classic (Santa Clara, CA) January 11 Svracuse University Santa Clara University vs. Univerat Villanova University January 15 sity of Alabama-Birmingham University of Pittsburgh January 18 Boston College vs. University of **Georgetown University** January 22 at Seton Hall University West Virginia January 25 January 2 Syracuse University at University of Connecticut January 29 Seton Hall University at University of Miami January 4 February 1 January 8 at Villanova University February 5 St. John's University at Providence College January 11 at St. John's University February 8 January 14 **Providence College** February 12 at Svracuse University at Seton Hall University Villanova University January 18 February 15 January 21 at University of Miami February 19 at University of Pittsburgh January 25 at University of Connecticut February 22 at Georgetown University Seton Hall University February 1 **Georgetown University** February 26 St. John's University University of Connecticut February 5 February 29 February 8 University of Pittsburgh BIG EAST games in Bold Type. February 15 Villanova University Source: Sports Information Office February 18 at Providence College February 22 University of Miami

BIG EAST games in **Bold Type**. Source: Sports Information Office

at Syracuse University

at Georgetown University

at University of Pittsburgh

University of Connecticut

February 25

February 29

March 3

March 7

Women's Varsity Basketball Schedule 1991-1992

GENERAL INFORMATION



Founder of Boston College

Rev. John McElroy, S.J. Pastor, Immaculate Conception Parish, Boston 1861-1863

Presidents of Boston College

TI D CT

1.	John Bapst, S.J.	1863 - 1869
2.	Robert W. Brady, S.J.	1869 - 1870
3.	Robert Fulton, S.J.	1870 - 1880
4.	Jeremiah O'Connor, S.J.	1880 - 1884
5.	Edward V. Boursaud, S.J.	1884 - 1887
6.	Thomas H. Stack, S.J.	1887
7.	Nicholas Russo, S.J.	1887 – 1888
8.	Robert Fulton, S.J.	1888 - 1891
9.	Edward I. Devitt, S.J.	1891 - 1894
10.	Timothy Brosnahan, S.J.	1894 - 1898
11.	W. G. Read Mullan, S.J.	1898 - 1903
12.	William F. Gannon, S.J.	1903 - 1907
13.	Thomas I. Gasson, S.J.	1907 - 1914
14.	Charles W. Lyons, S.J.	1914 - 1919
15.	William Devlin, S.J.	1919 – 1925
16.	James H. Dolan, S.J.	1925 - 1932
17.	Louis J. Gallagher, S.J.	1932 - 1937
18.	William J. McGarry, S.J.	1937 - 1939
19.	William J. Murphy, S.J.	1939 - 1945
20.	William L. Keleher, S.J.	1945 – 1951
21.	Joseph R. N. Maxwell, S.J.	1951 - 1958
22.	Michael P. Walsh, S.J.	1958 - 1968
23.	W. Seavey Joyce, S.J.	1968 - 1972
24.	J. Donald Monan, S.J.	1972 -

Source: President's Office

Honorary Degrees Awarded by Boston College 1952-1991

1952

Gregory Peter XV Cardinal Agagianian, LL.D. (January 14, 1952) James B. Connolly, Litt.D. James M. O'Neill, LL.D. Most Rev. Thomas F. Markham, LL.D.* Rt. Rev. Thomas J. Riley, LL.D. James J. Ronan, LL.D.

1953

1000

1000

Dorothy L. Book, LL.D. Most Rev. James L. Connolly, LL.D. Clifford J. Laube, LL.D. Francis J. O'Halloran, A.M. Most Rev. Leonard J. Raymond, LL.D* Alex Ross, A.M. John C. H. Wu, LL.D.

1954

Edward H. Chamberlin, LL.D. John J. Hearne, LL.D.* James W. Manary, Sc.D. Thomas A. Printon, LL.D. Ven. Bro. William Sheehan, C.F.X., LL.D. Most Rev. Christopher J. Weldon, LL.D. Louis de Wohl, Litt. D. William J. O'Keefe, LL.D. (November 21, 1954)

1955

Fred J. Driscoll, LL.D.
Christian A. Herter, LL.D.
Edward A. Hogan, Jr., LL.D.*
Rear Adm. Bartholomew W. Hogan, Sc.D.
John B. Hynes, LL.D.
His Beatitude Maximos IV, LL.D.
(August 23, 1955)
Valerian Cardinal Gracias, LL.D.
Russel Kirk, Litt.D.
Edward A. Sullivan, LL.D.

1956

Bartholomew A. Brickley, LL.D. Peter J. W. Debye, Sc.D. Most Rev. Frederick A. Donaghy, LL.D. John F. Kennedy, LL.D.* John W. King, LL.D. Charles Munch, D. Mus. Edward F. Williams, LL.D.

General Information 95

1957

Wallace E. Carroll, LL.D. Arthur J. Kelly, LL.D. Augustus C. Long, LL.D.* Adrian O'Keeffe, LL.D. Very Rev. Msgr. Patrick W. Skehan LL.D. Nils Y. Wessell, LL.D.

1958

Most Rev. Amleto G. Cicognani, LL.D. (April 21, 1958) Carl J. Gilbert, LL.D. Paul Horgan, Litt.D. Barnaby C. Keeney, LL.D.* Henry M. Leen, LL.D. Jacques Maritain, LL.D. Raissa Maritain, LL.D. Harold Marston Morse, D.Sc. Rev. John B. Sheerin, C.S.P., LL.D. Francis Cardinal Spellman, LL.D. (December 8, 1958)

1959

His Excellency Sean T. O'Kelly, LL.D. (March 22, 1959) Ernest Henderson, LL.D. Rev. John LaFarge, S.J., LL.D. Henry Cabot Lodge, LL.D. George Meany, LL.D. Carlos P. Romulo, LL.D.* Helen C. White, Litt.D.

1960

Marian Anderson, D.Mus. J. Peter Grace, LL.D. Caryl P. Haskins, LL.D. Robert F. Kennedy, LL.D. Charles Malik, LL.D.* Most Rev. Russell J. McVinney, LL.D. Samuel Eliot Morison, LL.D. Rt. Rev. Matthew P. Stapleton, LL.D. Rev. Henry M. Brock, S.J., D.Sc. (October 12, 1960)

1961

Allen W. Dulles, LL.D. Anthony Julian, LL.D. Robert D. Murphy, LL.D.* Louis R. Perini, LL.D. Abraham Ribicoff, LL.D. Rt. Rev. Robert J. Sennott, LL.D. Edward Teller, LL.D.

1962

Detlev W. Bronk, D.Sc.* Ralph J. Bunche, LL.D. Christopher J. Duncan, M.D., LL.D. Sir Alec Guinness, D.F.A. Rt. Rev. Francis J. Lally, Litt.D. Ralph Lowell, LL.D. Phyliss McGinley, Litt.D. Perry G. Miller, Litt.D.

1963

Augustin Cardinal Bea, S.J., J.U.D. (March 26, 1963) Rev. Edward B. Bunn, S.J., LL.D. (April 20, 1963) Lady Barbara Ward Jackson, Litt.D. (April 20, 1963) Nathan Marsh Pusey, L.H.D. (April 20, 1963) Bruce Catton, Litt.D. Anthony Joseph Celebrezze, LL.D.* Arthur Joseph Goldberg, LL.D. John Jay McCloy, LL.D. James Barrett Reston, LL.D. Rt. Rev. John Joseph Ryan, L.H.D. Jose Luis Sert, Litt.D. Joseph Leo Sweeney, LL.D. Robert Clifton Weaver, LL.D. James Edwin Webb, D.Sc.

1964

John Coleman Bennett, LL.D. Henri Maurice Peyre, LL.D. Most Rev. Ernest John Primeau, LL.D. Sidney R. Rabb, L.H.D. Paul Anthony Samuelson, I.L.D. Rev. Joseph L. Shea, S.J., LL.D. Robert Sargent Shriver, Jr., LL.D.* Mary Sullivan Stanton, LL.D.

1965

John P. Birmingham, LL.D. Robert McAffee Brown, LL.D. J. N. Douglas Bush, Litt.D. Victor L. Butterfield, L.H.D. John T. Connor, LL.D. Edith Green, LL.D. Rev. John Courtney Murray, S.J., L.H.D.* Rt. Rev. Lawrence J. Riley, LL.D. Alan T. Waterman, D. Sc.

1966

Most Rev. John W. Comber, M.M., L.H.D. Edward F. Gilday, L.H.D. Edward M. Kennedy, LL.D. Francis Keppel, LL.D.* Mother Eleanor M. O'Byrne, R.S.C.J., LL.D. Stephen P. Mugar, LL-D. Abram L. Sachar, L.H.D. Rene Wellek, Litt.D. George Wells Beadle, D.Sc. (November 12, 1966) William Bosworth Castle, M.D., L.H.D. (November 12, 1966) Donald Frederick Hornig, LL.D. (November 12, 1966) James Alfred Van Allen, D.Sc. (November 12, 1966)

1967

Sarah Caldwell, Litt.D. Richard Palmer Chapman, LL.D. Very Rev. John Francis Fitzgerald, C.S.P., L.H.D. John Kenneth Galbraith, LL.D. John William Gardner, LL.D.* Everett Cherrington Hughes, LL.D. John Anthony Volpe, LL.D.

1968

Kingman Brewster, Jr., LLD.* Rev. Henri de Lubac, S.J., L.H.D. Erwin N. Griswold, LL.D. Rita P. Kelleher, D.Sc. Most Rev. John J. McEleney, S.J., LL.D. Cornelius W. Owens, LL.D. James J. Shea, Sr., LL.D. Roger J. Traynor, LL.D.

1969

R. Buckminster Fuller, D.F.A.* Katharine Graham, D.Journ. Philip J. McNiff, L.H.D. Talcott Parsons, D.S.S. A. Philip Randolph, LL.D. Henry Lee Shattuck, D.C.S. Terence Cardinal Cooke, LL.D.

1970

James Edward Allen, Jr., D.Sc.Ed. Rt. Rev. John Melville Burgess, LL.D Joan Ganz Cooney, D.Sc.Ed. Sterling Dow, L.H.D, Hartford Nelson Gunn, Jr., L.H.D. Rev. Bernard Joseph Francis Longergan, S.J., Hist.Phil.D. Elliot Norton, L.H.D. Perry Townsend Rathbone, D.F.A. Earl Warren, D.Sc.L.*

1971

Walter Jackson Bate, H.D. Andrew Felton Brimmer, S.S.D. Rev. Msgr. George William Casey, Litt.D. Mircea Eliade, R.D. Eli Goldston, LL.D. Elma Lewis, D.F.A. Michael Joseph Mansfield, LL.D.* William James McGill, S.S.D. Most Rev. Humberto Sousa Medeiros, S.T.D. Walter George Muelder, D.Sc.T. Leverett Saltonstall, LL.D.

1972

Mary Ingraham Bunting, D.Sc. Arthur Fiedler, D.Mus. Northrop Frye, L.H.D. John James Griffin, D.C.S. Sir William Arthur Lewis, L.H.D. Louis Martin Lyons, D.Journ. Rev. John Anthony McCarthy, S.J. Litt.D. Hildegarde Elizabeth Peplau, D.N.S. Adlai Ewing Stevenson, III, LL.D.* Walter Edward Washington, LL.D.

1973

A.J. Antoon, L.H.D. Harold Bloom, L.H.D. Fred J. Borch, D.B.A. Vernon E. Jordan, Jr., LL.D. John George Kemeny, D.Sc.* Rev. Daniel Linehan, S.J., D.Sc. Thomas Philip O'Neill, Jr., LL.D.

1974

Soia Mentschikoff, LL.D.* Thomas L. Phillips, D.B.A. Carl Thomas Rowan, L.H.D. Thomas Paul Salmon, LL.D. Sir Ronald Syme, L.H.D. Henry Bradford Washburn, Jr., L.H.D.

1975

Melnea A. Cass, L.H.D. Silvio O. Conte, LL.D. John Thomas Dunlop, LL.D. Rev. Francis J. Gilday, S.J., L.H.D. Edward Lewis Hirsh, L.H.D. Paul Ricoeur, L.H.D.* Vincent Charles Ziegler, D.B.A.

Bicentennial Convocation

September 28, 1975 Thomas Joseph Galligan, Jr., D.B.A. Oscar Handlin, L.H.D. William J. Harrington, M.D., D.Sc. Edward Hirsh Levi, LL.D. Rev. Michael Patrick Walsh, S.J., L.H.D. Mary Lou Williams, D.A.

1976

Abram Thurlow Collier, D.B.A. John Hope Franklin, L.H.D. Rev. Martin Patrick Harney, S.J., H.D. Mildred Fay Jefferson, M.D., D.Sc. Asa Smallidge Knowles, D.Sc.Ed. Joseph Francis Maguire, LL.D. Daniel Patrick Moynihan, LL.D.*

1977

Rev. Raymond Edward Brown, Litt.D.* Gerhard D. Bleicken, LL.D. Alice Bourneuf, D.Sc. James F. McDonough, M.D., D.Sc. Maria Tallchief Paschen, D.A. Michael Joseph Walsh, Litt.D.

1978

Bruno Bettelheim, Litt.D. Rev. Charles F. Donovan, S.J., L.H.D. Charles D. Ferris, LL.D.* Marvin E. Frankel, LL.D. John William McDevitt, LL.D. Leo Perlis, D.S.S.

1979

Dorothy Baker, D.S.S. Edward Patrick Boland, LL.D. George P. Donaldson, LL.D. Richard Ellmann, L.H.D. Robben W. Fleming, L.H.D. Walter F. Mondale, LL.D.* David S. Nelson, LL.D.*

1980

Germaine Bree, Litt.D.* Albert M. Folkard, L.H.D. Edward J. King, D.Pub.Admn. Joseph Cardinal Malula, LL.D. Bernard J. O'Keefe, D.E.Sc. Kevin H. White, LL.D.

1981

Thomas Cardinal Ó Fiaich, Litt.D. (October, 1981) Rev. Joseph Delphis Gauthier, S.J., L.H.D. Margaret M. Heckler. LL.D. Rose Fitzgerald Kennedy, L.H.D. Donald F. McHenry, LL.D. Joseph Harry Silverstein, D.A. Paul Donovan Sullivan, D.S.S. Thomas P. O'Neill, Jr., The Ignatius Medal*

1982

Rev. Robert I. Burns, S.J., L.H.D. George Bush, LL.D.* Robert A Charpie, D.Sc. Josephine L. Taylor, D.Sc.Ed.

1983

Maya Angelou, L.H.D. Virginia A. Henderson, D.N.S. Joseph McKenney, D.Ed. Vincent T. O'Keefe, S.J., L.H.D. (March, 1983) Bruce J. Ritter, O.F.M., D.S.S.* An Wang, LL.D.

1984

Leon Higginbotham, LL.D. Richard Hill, D.B.A. Most Rev. Bernard F. Law, S.T.D.* Robert Merrifield, D.Sc. Muriel Sutherland Snowden, D.S.S. Otto Phillip Snowden, D.S.S.

1985

Rev. Frederick Joseph Adelmann, S.J., L.H.D. Lena Frances Edwards, D.Sc. Rev. J. Bryan Hehir, LL.D. Agnes Mongan, D.F.A. Anthony John Francis O'Reilly, D.B.A. (March, 1985) Andrew J. Young, LL.D.* Edward Zigler, L.H.D.

1986

Corazon C. Aquino, The Ignatius Medal (September, 1986) Guido Calabresi, LL.D. Jacques d'Amboise, D.F.A. Annie Dillard, L.H.D. Lionel B. Richie. Jr. D.Mus. Francis C. Rooney, Jr., D.B.A. Jamie Cardinal Sin, S.T.D.*

1987

Josephine A. Dolan, D.N.S. Garret FitzGerald, LL.D. Walter E. Massey, D.Sc. John G. McElwee, LL.D. Rev. Francis W. Sweeney, S.J., L.H.D. Vernon A. Walters, LL.D.*

1988

His Grace, Samuel E. Carter, S.J., S.T.D.* Esmé Valerie Eliot, Litt.D. Hans-Georg Gadamer, L.H.D. Robert Francis O'Malley, D.Sc. Richard Alan Smith, LL.D. Paul A. Volcker, LL.D.

1989

Thea Bowman, F.S.P.A., R.D. George E. Doty, The Ignatius Medal (April 6, 1989) Jonathan Kozol, D.S.S.* Thomas S. Murphy, LL.D. Kenneth Gilmore Ryder, D.Sc.Ed. Richard Francis Syron, LL.D. (March 18, 1989) Jerzy Turowicz, L.H.D.

1990

Edward A. Brennan, D.B.A. Thomas J. Brokaw, L.H.D.* Raymond G. Chambers, The Ignatius Medal (April 5, 1990) Franklyn G. Jenifer, LL.D. César A. Jerez, S.J., L.H.D. Eunice Kennedy Shriver, L.H.D. Robert M. Solow, LL.D.

1991

William Aramony, The Ignatius Medal (April 18, 1991)
John J. Curtin, Jr., LL.D.
Timothy S. Healy, S.J., L.H.D.*
Seamus J. Heaney, Litt.D.
Rachel A. Robinson, D.Sc.Ed.
John R. Smith, D.B.A.

*Commencement Speakers Source: President's Office

Types of Degrees Conferred at Boston College

Bachelor of Arts (A.B.) Bachelor of Science (B.S.) Master of Arts (M.A.) Master of Arts in Teaching (M.A.T.) Master of Business Administration (M.B.A.) Master of Education (M.Ed.) Master of Science (M.S.) Master of Science in Teaching (M.S.T.) Master of Science in Teaching (M.S.T.) Master of Social Work (M.S.W.) Certificate of Advanced Educational Specialization (C.A.E.S.) Certificate of Advanced Graduate Studies (C.A.G.S.) Doctor of Philosophy (Ph.D.) Doctor of Law (J.D.) Doctor of Education (D.Ed.) Doctor of Social Work (D.S.W.)

Honorary Degrees Granted by Boston College

D.A.	Doctor of Arts
D.B.A.	Doctor of Business Administration
D.C.S.	Doctor of Commercial Science
D.E.Sc.	Doctor of Engineering Science
D.F.A.	Doctor of Fine Arts
D.Journ.	Doctor of Journalism
D.Mus.	Doctor of Music
D.N.S.	Doctor of Nursing Science
D.Pub.Adm.	Doctor of Public Administration
D.Sc.	Doctor of Science
D.Sc.Ed.	Doctor of Science in Education
D.Sc.L.	Doctor of the Science of Law
D.Sc.T.	Doctor of the Science of Theology
D.S.S.	Doctor of Social Science
H.D.	Doctor of History
Hist.Phil.D.	Doctor of History in Philosophy
J.U.D.	Doctor of Civil and Canon Laws
LL.D.	Doctor of Laws
L.H.D.	Doctor of Humane Letters
Litt.D.	Doctor of Letters, Doctor of Literature
R.D.	Doctor of Religion
S.T.D.	Doctor of Sacred Theology
Sc.D.	Doctor of Science

Source: Commencement Programs, 1952-1991

Association Memberships*

American Association of Colleges of Nursing American Association of College Registrars and Admissions Officers American Association of Colleges for Teacher Education American Association of Comparative Law American Association for Higher Education American Association of University Women American Council on Education American Educational Research Association American Public Welfare Association Association of American Colleges Association of American Law Schools Association of Catholic Colleges and Universities Association of Collegiate Schools of Planning Association for Continuing Higher Education Association of Independent Colleges and Universities in Massachusetts Association for Institutional Research Association of Jesuit Colleges and Universities Association of Urban Universities **Boston Library Consortium Boston Theological Institute** The College Board Council for Advancement and Support of Education Council for Exceptional Children **Council of Graduate Schools Council on Social Work Education** International Association of Schools of Social Work International Association of Universities

International Federation of Catholic Universities Jesuit Student Personnel Association National Association of Catholic Charities National Association of College Admissions Counselors National Association of College and University **Business Officers** National Association of Independent Colleges and Universities National Association of Student Financial Aid Administrators National Association of Student Personnel Administrators National Association of Deans and Directors of Schools of Social Work National League for Nursing New England Educational Research Organization New England Organization for Nursing North American Association of Summer Sessions Northeastern Association of Graduate Schools Alpha Sigma Nu** Order of the Coif** Phi Beta Kappa**

- *The above listing is meant only to be representative of the major types of memberships held by the University.
- **A complete listing of honor societies to which the University belongs may be found in the Boston College Student Guide.

Source: Deans' Offices

Accrediting Agencies

American Assembly of Collegiate Schools of Business American Bar Association American Chemical Society American Psychological Association Association of American Law Schools Council on Social Work Education Interstate Certification Compact National Council for Accreditation of Teacher Education National League for Nursing New England Association of Schools and Colleges

Source: Deans' Offices

Academic Department Locations

Graduate Management Program Fulton 306 History Department Carney 115 Honors Program Gasson 102 Arts and Sciences Gasson 102 Education Campion 101 Management Fulton 301 Language Laboratory Lyons 313 Law School Stuart Hall, Newton Campus Law Department Fulton 301 Management Center Fulton 301 Mathematics Department Fulton 301 Mathematics Department Carney 318 Music Department Lyons 407 Nursing, School of Cushing 202 Operational Studies Program Fulton 214 Organizational Studies Program Fulton 214 Philosophy Department McGuinn 201 Psychology Department McGuinn 201 Psychology Department McGuinn 301 Religious Education and Pastoral Ministry, Institute of 31 Lawrence Avenue Religious Education and Pastoral Ministry, Institute of 31 Lawrence Avenue Religious Education and Pastoral Ministry Institute of 31 Lawrence Avenue Religious Education and Pastoral Ministry Institute of 31 Lawrence Avenue	Biology Department Higgins 321 Chemistry Department New Chemistry 125 Classical Studies Department Carney 122 Communication and Theater Lyons 215 Computer Science Department Fulton 423 Counseling, Developmental Psychology, and Research Methods Department Campion 309 Coursciluum, Administration, and Special Education Department Campion 211 Economics Department Carney 131 Education, School of Carney 131 Edvening College Fulton 314 Finance Department Carney 449 Evening College Fulton 314 Finance Department Barry Pavilion 216, Newton Campus Geology and Geophysics Department Service Building Germanic Studies Department Carney 325 Graduate Management Program Fulton 306 History Department Carney 115 Honors Program Gasson 102 Arts and Sciences Gasson 102 Education Campion 301 Management Fulton 306 History Department Fulton 306 History Department Carney 325 Graduate Arts and Sciences<	Accounting Department	
Biology Department — Higgins 321 Chemistry Department Carney 125 Cassical Studies Department Carney 122 Communication and Theater Lyons 215 Counseling, Developmental Psychology, and Research Methods Department Carney 132 Curriculum, Administration, and Special Education Department Carney 131 Education, School of Carney 131 Education, School of Carney 131 Education, School of Carney 149 Evening College Fulton 314 Fine Arts Department Carney 449 Evening College Fulton 314 Fine Arts Department Carney 449 Evening College Fulton 314 Fine Arts Department Carney 449 Evening College Fulton 314 Gernanic Studies Department Carney 449 Evening College Fulton 314 Graduate Arts and Sciences Carney 449 Evening College Fulton 314 Graduate Arts and Sciences Carney 315 Graduate Arts and Sciences Carney 325 Graduate Arts and Sciences Gason 102 Futor 301 Matagement Program	Biology Department Higgins 321 Chemistry Department New Chemistry 125 Communication and Theater Lyons 215 Computer Science Department Fulton 423 Conseling, Developmental Psychology, and Research Methods Department Campion 300 Courseling, Ministration, and Special Education Department Campion 301, Fulton 201 Economics Department Carney 131 Education, School of Carney 101 English Department Carney 131 Finance Department Carney 449 Evening College Fulton 312 Finance Department Fulton 312 Geology and Geophysics Department Carney 232 Graduate Arts and Sciences McGuinn 221 Graduate Anagement Program Fulton 304 Honors Program Fulton 306 Arts and Sciences Carney 325 Graduate Anagement Program Carney 325 Honors Program Fulton 304 Magement Carney 325 Graduate Anagement Program Carney 115 Honors Program Carney 325 Matter and Sciences Casson 102 Education, Stuart Hall, Newton Camputes <td>Arts and Sciences, College of</td> <td></td>	Arts and Sciences, College of	
Classical Studies Department	Classical Studies Department		
Classical Studies Department	Classical Studies Department	Chemistry Department	New Chemistry 125
Computer Science Department Fulton 423 Counseling, Developmental Psychology, and Research Methods Department Casson 108, Campion 309 Counseling Units Gasson 108, Campion 309 Counseling Units Gasson 108, Campion 309 Counseling Units Gasson 108, Campion 309 Counseling Units Carney 131 Education, School of Carney 131 Education, School of Carney 449 Evening College Fulton 314 Finance Department Fulton 314 Finance Department Service Building Germanic Studies Department Carney 325 Graduate Management Program Fulton 306 History Department Carney 115 Horors Program Gasson 102 Arts and Sciences Gasson 102 Education Carney 115 Honors Program Lyons 313 Law School Stuart Hall, Newton Campion 101 Management Fulton 302 Counseling Department Carney 115 Margement Fulton 301 Law School Stuart Hall, Newton Carney 115 Margement Fulton 301 Managem	Computer Science Department		
Computer Science Department Fulton 423 Counseling, Developmental Psychology, and Research Methods Department Casson 108, Campion 309 Counseling Units Gasson 108, Campion 309 Counseling Units Gasson 108, Campion 309 Counseling Units Gasson 108, Campion 309 Counseling Units Carney 131 Education, School of Carney 131 Education, School of Carney 449 Evening College Fulton 314 Finance Department Fulton 314 Finance Department Service Building Germanic Studies Department Carney 325 Graduate Management Program Fulton 306 History Department Carney 115 Horors Program Gasson 102 Arts and Sciences Gasson 102 Education Carney 115 Honors Program Lyons 313 Law School Stuart Hall, Newton Campion 101 Management Fulton 302 Counseling Department Carney 115 Margement Fulton 301 Law School Stuart Hall, Newton Carney 115 Margement Fulton 301 Managem	Computer Science Department	Communication and Theater	Lyons 215
Counseling, Developmental Psychology, and Research Methods Department	Counseling, Developmental Psychology, and Research Methods Department		
Counseling Units	Counseling UnitsCampion 301, Fulton 201 Curriculum, Administration, and Special Education DepartmentCarney 131 Education, School ofCarney 141 Education, School ofCarney 141 Education, School ofCarney 449 Evening CollegeFulton 314 Finance DepartmentFulton 314 Finance DepartmentFulton 312 Fine Arts DepartmentBarry Pavilion 216, Newton Campus Geology and Geophysics DepartmentCarney 325 Graduate Arts and SciencesMCGuinn 221 Graduate Arts and SciencesMCGuinn 221 Graduate Arts and SciencesMCGuinn 221 Honors ProgramFulton 310 History DepartmentGasson 102 Education		
Economics Department Carney 131 Education, School of Campion 101 English Department Fulton 314 Finance Department Fulton 312 Fine Arts Department Barry Pavilion 216, Newton Campus Geology and Geophysics Department Service Building Germanic Studies Department Carney 325 Graduate Management Program Fulton 301 History Department Carney 115 Honors Program Fulton 301 Arts and Sciences Gasson 102 Education Carney 115 Honors Program Fulton 301 Arts and Sciences Gasson 102 Education Carney 115 Honors Program Fulton 301 Law School Stuart Hall, Newton Campus Law School Stuart Hall, Newton Campus Law Department Fulton 403 Management Center Fulton 204 Marketing Department Carney 318 Music Department Carney 318 Music Department Carney 318 Music Department Carney 318 Music Department Carney 318 <t< td=""><td>Economics Department Carney 131 Education, School of Carney 131 Education, School of Carney 449 Evening College Fulton 314 Finance Department Fulton 314 Fine Arts Department Barry Pavilion 216, Newton Carnpus Geology and Geophysics Department Service Building Gernauic Studies Department Carney 325 Graduate Arts and Sciences McCuinn 221 Graduate Arts and Sciences McCuinn 231 Graduate Arts and Sciences Gaeson 102 Education Carney 115 Honors Program Fulton 306 Arts and Sciences Gaeson 102 Education Carney 313 Law School Stuart Hall, Newton Carnpus Law Department Fulton 301 Management Center Fulton 301 Mathematics Department Carney 318 Music Department Carney 319 Prolos of Curney 310</td><td></td><td></td></t<>	Economics Department Carney 131 Education, School of Carney 131 Education, School of Carney 449 Evening College Fulton 314 Finance Department Fulton 314 Fine Arts Department Barry Pavilion 216, Newton Carnpus Geology and Geophysics Department Service Building Gernauic Studies Department Carney 325 Graduate Arts and Sciences McCuinn 221 Graduate Arts and Sciences McCuinn 231 Graduate Arts and Sciences Gaeson 102 Education Carney 115 Honors Program Fulton 306 Arts and Sciences Gaeson 102 Education Carney 313 Law School Stuart Hall, Newton Carnpus Law Department Fulton 301 Management Center Fulton 301 Mathematics Department Carney 318 Music Department Carney 319 Prolos of Curney 310		
Economics Department Carney 131 Education, School of Campion 101 English Department Fulton 314 Finance Department Fulton 312 Fine Arts Department Barry Pavilion 216, Newton Campus Geology and Geophysics Department Service Building Germanic Studies Department Carney 325 Graduate Management Program Fulton 301 History Department Carney 115 Honors Program Fulton 301 Arts and Sciences Gasson 102 Education Carney 115 Honors Program Fulton 301 Arts and Sciences Gasson 102 Education Carney 115 Honors Program Fulton 301 Law School Stuart Hall, Newton Campus Law School Stuart Hall, Newton Campus Law Department Fulton 403 Management Center Fulton 204 Marketing Department Carney 318 Music Department Carney 318 Music Department Carney 318 Music Department Carney 318 Music Department Carney 318 <t< td=""><td>Economics Department Carney 131 Education, School of Carney 131 Education, School of Carney 449 Evening College Fulton 314 Finance Department Fulton 314 Fine Arts Department Barry Pavilion 216, Newton Carnpus Geology and Geophysics Department Service Building Gernauic Studies Department Carney 325 Graduate Arts and Sciences McCuinn 221 Graduate Arts and Sciences McCuinn 231 Graduate Arts and Sciences Gaeson 102 Education Carney 115 Honors Program Fulton 306 Arts and Sciences Gaeson 102 Education Carney 313 Law School Stuart Hall, Newton Carnpus Law Department Fulton 301 Management Center Fulton 301 Mathematics Department Carney 318 Music Department Carney 319 Prolos of Curney 310</td><td>Curriculum, Administration, and Special Education Department</td><td></td></t<>	Economics Department Carney 131 Education, School of Carney 131 Education, School of Carney 449 Evening College Fulton 314 Finance Department Fulton 314 Fine Arts Department Barry Pavilion 216, Newton Carnpus Geology and Geophysics Department Service Building Gernauic Studies Department Carney 325 Graduate Arts and Sciences McCuinn 221 Graduate Arts and Sciences McCuinn 231 Graduate Arts and Sciences Gaeson 102 Education Carney 115 Honors Program Fulton 306 Arts and Sciences Gaeson 102 Education Carney 313 Law School Stuart Hall, Newton Carnpus Law Department Fulton 301 Management Center Fulton 301 Mathematics Department Carney 318 Music Department Carney 319 Prolos of Curney 310	Curriculum, Administration, and Special Education Department	
Education, School of Campion 101 English Department Carney 449 Evening College Fulton 314 Finance Department Fulton 312 Fine Arts Department Barry Pavilion 216, Newton Campus Geology and Geophysics Department Carney 325 Gaduate Arts and Sciences McGuinn 221 Graduate Arts and Sciences McGuinn 221 Graduate Amagement Program Fulton 306 History Department Carney 325 Morson Program Gasson 102 Education Carney 115 Honors Program Gasson 102 Education Campion 101 Management Fulton 301 Language Laboratory Lyons 313 Law School Stuart Hall, Newton Campus Law School Stuart Hall, Newton Campus Law School Stuart Hall, Newton Campus Law School of Carney 325 Operations and Strategic Management Department Fulton 301 Mathematics Department Carney 318 Music Department Carney 318 Music Department Carney 318 Music Department Carney 3	Education, School of Campion 101 English Department Carrey 449 Evening College Fulton 314 Finance Department Fulton 312 Fine Arts Department Barry Pavilio 216, Newton Campus Geology and Geophysics Department Carrey 325 Graduate Arts and Sciences McGuinn 221 Graduate Ansangement Program Fulton 306 History Department Carney 115 Honros Program Carney 115 Arts and Sciences Gasson 102 Education Campion 101 Management Fulton 306 History Department Carney 115 Honros Program Fulton 301 Arts and Sciences Gasson 102 Education Campion 101 Management Fulton 303 Law School Stuart Hall, Newton Campus Law School Stuart Hall, Newton Campus Law School Stuart Hall, Newton Campus Law School Carney 318 Law School Carney 318 Music Department Fulton 301 Mathematics Department Carney 318 Music Departme		
English Department Carney 449 Evening College Fulton 314 Finance Department Fulton 312 Fine Arts Department Barry Pavilion 216, Newton Campus Geology and Goophysics Department Service Building Geraduate Arts and Sciences McGuinn 221 Graduate Management Program Fulton 306 History Department Carney 115 Honors Program Gasson 102 Education Gasson 102 Management Lyons 313 Law School	English Department Carney 449 Evening College Fulton 311 Finance Department Barry Pavilion 216, Newton Campus Geology and Geophysics Department Service Building Germanic Studies Department Carney 325 Graduate Arts and Sciences McGuinn 221 Graduate Arts and Sciences McGuinn 221 Graduate Management Program Fulton 306 History Department Carney 115 Honors Program Gasson 102 Education Carney 115 Management Carney 115 Honors Program Fulton 301 Language Laboratory Lyons 313 Law School Stuart Hall, Newton Carnpus Law Department Fulton 202 Management Center Fulton 202 Marketing Department Carney 318 Music Department Carney 318 Music Department Carney 319 Music Department Cushing 202 Organizational Studies Program Fulton 214 Philosophy Department Cushing 202 Organizational Studies Program Fulton 214 Philosophy Department C		
Evening College	Evening College Fulton 314 Fina Arcs Department Fulton 315 Fine Arcs Department Barry Pavilion 216, Newton Campus Geology and Geophysics Department Carney 325 Graduate Arts and Sciences McGuinn 221 Graduate Management Program Fulton 306 Hiotory Department Carney 1325 Honors Program Carney 115 Honors Program Gasson 102 Education Carney 115 Honors Program Gasson 102 Education Carney 115 Honors Program Carney 000 Arts and Sciences Gasson 102 Education Carney 115 Management Lyons 313 Language Laboratory Lyons 313 Law School Stuart Hall, Newton Campus Law School Stuart Hall, Newton Campus Law School Stuart Hall, Newton Campus 313 Law School Stuart Hall, Newton Campus 314 Management Center Fulton 403 Management Center Fulton 404 Management Center Fulton 402 Marketing Department Carney 318		
Finance Department Fulton 312 Fine Arts Department Barry Pavilion 216, Newton Campus Geology and Geophysics Department Carney 325 Graduate Arts and Sciences McGuinn 221 Graduate Arts and Sciences McGuinn 221 Graduate Management Program Fulton 306 History Department Carney 115 Honors Program Gasson 102 Education Carney 115 Honors Program Gasson 102 Education Campion 101 Management Fulton 301 Language Laboratory Lyons 313 Law School Stuart Hall, Newton Campus Law Department Fulton 403 Management Center Fulton 202 Marketing Department Fulton 403 Management Center Fulton 202 Marketing Department Carney 318 Music Department Lyons 407 Nursing, School of Cushing 202 Operations and Strategic Management Department Cushing 202 Music Department Cushing 302 Philosophy Department Carney 251 Physics Department McGuinn 201	Finance Department Fulton 312 Fine Arts Department Barry Pavilion 216, Newton Campus Geology and Geophysics Department Service Building Germanic Studies Department Carney 325 Graduate Arts and Sciences McGuinn 221 Graduate Management Program Fulton 306 History Department Carney 115 Honors Program Gasson 102 Education Carney 313 Arts and Sciences Gasson 102 Education Campon 101 Management Fulton 301 Language Laboratory Lyons 313 Law School Stuart Hall, Newton Campus Law Department Fulton 403 Management Center Fulton 301 Law Department Fulton 403 Management Center Fulton 403 Management Center Fulton 402 Marketing Department Carney 318 Music Department Carney 318 Music Department Lyons 407 Nursing, School of Cushing 202 Operations and Strategic Management Department Carney 318 Physics Department Kuenticenton		
Fine Arts Department Barry Pavilion 216, Newton Campus Geology and Geophysics Department Service Building Germanic Studies Department Carney 325 Graduate Arts and Sciences McGuinn 221 Graduate Management Program Fulton 306 History Department Carney 115 Honors Program Gasson 102 Arts and Sciences Gasson 102 Education Campion 101 Management Fulton 301 Language Laboratory Lyons 313 Law School Stuart Hall, Newton Campus Law Department Fulton 403 Management Center Fulton 301 Law Department Fulton 403 Management Center Stuart Hall, Newton Campus Law Department Fulton 403 Management Center Carney 318 Music Department Lyons 407 Nursing, School of Custing 202 Operations and Strategic Management Department Lyons 407 Nursing, School of Custing 202 Operations and Strategic Management Department Custing 202 Operations and Strategic Management Department Kuon 214 </td <td>Fine Arts Department Barry Pavilion 216, Newton Campus Geology and Geophysics Department Service Building Gernanic Studies Department Carney 325 Graduate Arts and Sciences McGuinn 221 Graduate Management Program Fulton 306 History Department Carney 115 Honors Program Gasson 102 Education Campion 101 Management Fulton 301 Language Laboratory Lyons 313 Law School Stuart Hall, Newton Campus Warketing Department Fulton 403 Management Center Fulton 202 Marketing Department Fulton 202 Marketing Department Carney 318 Music Department Curney 319 Physics Department Curney 319 Physics Department Curney 319 Physics Department McGuinn 201 Physics Department McGuinn 201 Physics Department McGuinn 201</td> <td></td> <td></td>	Fine Arts Department Barry Pavilion 216, Newton Campus Geology and Geophysics Department Service Building Gernanic Studies Department Carney 325 Graduate Arts and Sciences McGuinn 221 Graduate Management Program Fulton 306 History Department Carney 115 Honors Program Gasson 102 Education Campion 101 Management Fulton 301 Language Laboratory Lyons 313 Law School Stuart Hall, Newton Campus Warketing Department Fulton 403 Management Center Fulton 202 Marketing Department Fulton 202 Marketing Department Carney 318 Music Department Curney 319 Physics Department Curney 319 Physics Department Curney 319 Physics Department McGuinn 201 Physics Department McGuinn 201 Physics Department McGuinn 201		
Geology and Geophysics Department Service Building Germanic Studies Department. Carney 325 Graduate Arts and Sciences McGuinn 221 Graduate Management Program Fulton 306 History Department Carney 115 Honors Program Gasson 102 Arts and Sciences Gasson 102 Education Campion 101 Management Fulton 301 Language Laboratory Lyons 313 Law School Stuart Hall, Newton Campus Law Department Fulton 403 Management Center Fulton 301 Marketing Department Fulton 403 Marketing Department Fulton 202 Marketing Department Carney 318 Music Department Carney 318 Music Department Carney 318 Music Department Lyons 407 Nursing, School of Cushing 202 Operations and Strategic Management Department Fulton 214 Philosophy Department Fulton 214 Philosophy Department McGuinn 301 Regina 355 Political Science Department McGuinn 301 Physics Departme	Geology and Geophysics Department Service Building Graduate Arts and Sciences McGuinn 221 Graduate Management Program Fulton 306 History Department Carney 115 Honors Program Gasson 102 Arts and Sciences Gasson 102 Education Campion 101 Management Fulton 306 Language Laboratory Lyons 313 Law School Stuart Hall, Newton Campus Law School Stuart Hall, Newton Campus Law Department Fulton 301 Management Center Fulton 301 Management Center Fulton 403 Management Center Fulton 403 Marketing Department Fulton 202 Marketing Department Curney 318 Music Department Curney 318 Music Department Curney 318 Music Department Curney 319 Operations and Strategic Management Department Curney 318 Music Department Curney 318 Music Department Fulton 204 Physics Department Fulton 301 Musis Department Fulton 301		
Germanic Studies Department Carney 325 Graduate Arts and Sciences McGuinn 221 Graduate Management Program Carney 115 History Department Carney 115 Honors Program Gasson 102 Education Gasson 102 Education Gasson 102 Education Gasson 103 Language Laboratory Lyons 313 Law School Stuart Hall, Newton Campus Law Department Fulton 403 Management Center Fulton 202 Marketing Department Lyons 313 Mavic Department Lyons 407 Nursing, School of Carney 318 Music Department Lyons 407 Nursing, School of Carney 318 Operational Studies Program Fulton 214 Philosophy Department Carney 251 Physics Department McGuinn 301 Religious Education and Pastoral Ministry, Institute of 31 Lawrence Avenue Romance Languages and Literatures Department Lyons 304 Religious Education and Pastoral Ministry, Institute of 31 Lawrenee Avenue Romance Languages and	Germanic Studies Department Carney 325 Graduate Arts and Sciences McGuinn 221 Graduate Management Program Fulton 306 History Department Carney 115 Honors Program Gasson 102 Education Campion 101 Management Fulton 301 Language Laboratory Lyons 313 Law School Stuart Hall, Newton Campus Law Department Fulton 403 Management Center Fulton 202 Marketing Department Fulton 301 Management Center Fulton 403 Management Center Fulton 403 Music Department Fulton 403 Music Department Carney 318 Music Department Curney 318 Music Department Lyons 407 Mursing, School of Cushing 202 Operations and Strategic Management Department Fulton 214 Philosophy Department Fulton 214 Physics Department Carney 315 Political Science Department McGuinn 301 Religous Education and Pastoral Ministry, Institute of 31 Lawrence Avenue Physics Department <	Geology and Geophysics Department	Service Building
Graduate Arts and Sciences McGuinn 221 Graduate Management Program Fulton 306 History Department Carney 115 Honors Program Gasson 102 Arts and Sciences Gasson 102 Education Campion 101 Management Fulton 301 Language Laboratory Lyons 313 Law School Stuart Hall, Newton Campus Law Department Fulton 403 Management Center Fulton 202 Marketing Department Fulton 202 Marketing Department Fulton 202 Music Department Carney 318 Music Department Lyons 407 Nursing, School of Cushing 202 Operations and Strategic Management Department Fulton 214 Philosophy Department Fulton 214 Philosophy Department Carney 251 Physics Department McGuin 201 Psychology Department McGuin 301 Religious Education and Pastoral Ministry, Institute of 31 Lawrence Avenue Romance Languages and Literatures Department Lyons 304 Stavic and Eastern Languages Department Carney 235 <	Graduate Arts and Sciences McGuinn 221 Graduate Management Program Fulton 306 History Department Carney 115 Honors Program Gasson 102 Education Campion 101 Management Fulton 301 Language Laboratory Lyons 313 Law School Stuart Hall, Newton Campus Law School Stuart Hall, Newton Campus Law School Stuart Hall, Newton Campus Law Department Fulton 403 Management Center Fulton 202 Marketing Department Fulton 202 Marketing Department Carney 318 Music Department Lyons 407 Nursing, School of Cushing 202 Operations and Strategic Management Department Fulton 214 Organizational Studies Program Fulton 214 Organizational Studies Program Fulton 214 Philosophy Department McGuinn 201 Psychology Department McGuinn 303 Religious Education and Pastoral Ministry, Institute of 31 Lawrence Avenue Romance Languages and Literatures Department Lyons 304 Sociology Department Carney 235 <td></td> <td></td>		
Graduate Management Program Fulton 306 History Department Carney 115 Honors Program Gasson 102 Arts and Sciences Gasson 102 Education Campion 101 Management Fulton 301 Language Laboratory Lyons 313 Law School Stuart Hall, Newton Campus Law Department Fulton 301 Management Center Fulton 301 Mathematics Department Fulton 301 Mathematics Department Carney 318 Music Department Lyons 407 Nursing, School of Cushing 202 Operational Studies Program Fulton 214 Organizational Studies Program Fulton 214 Philosophy Department McGuinn 201 Psychology Department McGuinn 201 Psychology Department McGuinn 301 Religious Education and Pastoral Ministry, Institute of 31 Lawrence Avenue Religious Education and Pastoral Ministry, Institute of 31 Lawrence Avenue Religious Education and Pastoral Ministry Institute of 31 Lawrence Avenue Religious Education and Pastoral Ministry Institute of 31 Lawrence Avenue	Graduate Management Program Fulton 306 History Department Carney 115 Honors Program Gasson 102 Arts and Sciences Gasson 101 Management Fulton 301 Language Laboratory Lyons 313 Law School Stuart Hall, Newton Campus Law Department Fulton 403 Management Center Fulton 202 Marketing Department Fulton 301 Mathematics Department Carney 318 Music Department Lyons 407 Nursing, School of Cushing 202 Operations and Strategic Management Department Fulton 214 Organizational Studies Program Fulton 214 Philosophy Department Carney 251 Physics Department McGuinn 201 Psychology Department McGuinn 301 Religious Education and Pastoral Ministry, Institute of 31 Lawrence Avenue Romane Languages and Literatures Department Lyons 304 Social Work, Graduate School of McGuinn 131 Sociology Department Carney 255 Physics Department Lyons 304 Sociology Department McGuinn 301		
History Department	History Department		
Honors Program Arts and Sciences	Honors Program Gasson 102 Arts and Sciences		
Education Campion 101 Management Fulton 301 Language Laboratory Lyons 313 Law School Stuart Hall, Newton Campus Law Department Fulton 403 Management Center Fulton 202 Marketing Department Fulton 301 Mathematics Department Fulton 301 Mathematics Department Carney 318 Music Department Lyons 407 Nursing, School of Cushing 202 Operations and Strategic Management Department Fulton 214 Organizational Studies Program Fulton 214 Philosophy Department Carney 251 Physics Department McGuinn 201 Psychology Department McGuinn 301 Religious Education and Pastoral Ministry, Institute of 31 Lawrence Avenue Romance Languages and Literatures Department Lyons 304 Slavic and Eastern Languages Department Carney 235	Education Campion 101 Management Fulton 301 Language Laboratory Lyons 313 Law School Stuart Hall, Newton Campus Law Department Fulton 403 Management Center Fulton 202 Marketing Department Fulton 301 Mathematics Department Carney 318 Music Department Lyons 407 Nursing, School of Cushing 202 Operations and Strategic Management Department Fulton 214 Organizational Studies Program Fulton 214 Philosophy Department Carney 315 Political Science Department McGuinn 201 Psychology Department McGuinn 301 Religious Education and Pastoral Ministry, Institute of 31 Lawrence Avenue Romance Languages and Literatures Department Carney 235 Social Work, Graduate School of McGuinn 131 Sociology Department McGuinn 314 Theology Department McGuinn 314 Theology Department McGuinn 314 Social Work, Graduate School of McGuinn 314 Social Work, Graduate School of McGuinn 314 Mecluin 131 So		
Management Fulton 301 Language Laboratory Lyons 313 Law School Stuart Hall, Newton Campus Law Department Fulton 403 Management Center Fulton 202 Marketing Department Fulton 301 Mathematics Department Fulton 301 Mathematics Department Carney 318 Music Department Lyons 407 Nursing, School of Cushing 202 Operations and Strategic Management Department Fulton 214 Organizational Studies Program Fulton 214 Philosophy Department Carney 251 Physics Department McGuinn 201 Psychology Department McGuinn 301 Religious Education and Pastoral Ministry, Institute of 31 Lawrence Avenue Romance Languages and Literatures Department Lyons 304 Slavic and Eastern Languages Department Carney 235	ManagementFulton 301Language LaboratoryLyons 313Law SchoolStuart Hall, Newton CampusLaw DepartmentFulton 403Management CenterFulton 202Marketing DepartmentFulton 301Mathematics DepartmentCarney 318Music DepartmentLyons 407Nursing, School ofCushing 202Operations and Strategic Management DepartmentFulton 214Organizational Studies ProgramFulton 214Philosophy DepartmentFulton 214Philosophy DepartmentHiggins 355Political Science DepartmentMcGuinn 201Psychology DepartmentMcGuinn 301Religious Education and Pastoral Ministry, Institute of31 Lawrence AvenueRomance Languages and Literatures DepartmentLyons 304Slavic and Eastern Languages DepartmentCarney 235Social Work, Graduate School ofMcGuinn 131Sociology DepartmentMcGuinn 131Sociology DepartmentMcGuinn 1314Theology DepartmentMcGuinn 301	Arts and Sciences	Gasson 102
Language Laboratory Lyons 313 Law School Stuart Hall, Newton Campus Law Department Fulton 403 Management Center Fulton 202 Marketing Department Fulton 301 Mathematics Department Carney 318 Music Department Lyons 407 Nursing, School of Cushing 202 Operations and Strategic Management Department Fulton 214 Organizational Studies Program Fulton 214 Philosophy Department Carney 251 Physics Department McGuinn 201 Psychology Department McGuinn 301 Religious Education and Pastoral Ministry, Institute of 31 Lawrence Avenue Romance Languages and Literatures Department Lyons 304 Slavic and Eastern Languages Department Carney 235	Language Laboratory Lyons 313 Law School Stuart Hall, Newton Campus Law Department Fulton 403 Management Center Fulton 202 Marketing Department Fulton 301 Mathematics Department Fulton 301 Mathematics Department Carney 318 Music Department Lyons 407 Nursing, School of Cushing 202 Operations and Strategic Management Department Fulton 214 Organizational Studies Program Fulton 214 Philosophy Department Carney 251 Physics Department McGuinn 201 Psychology Department McGuinn 301 Religious Education and Pastoral Ministry, Institute of 31 Lawrence Avenue Romance Languages and Literatures Department Lyons 304 Slavic and Eastern Languages Department Carney 235 Social Work, Graduate School of McGuinn 131 Sociology Department McGuin 426 Summer Session Fulton 314 Theology Department Carney 417	Education	Campion 101
Language Laboratory Lyons 313 Law School Stuart Hall, Newton Campus Law Department Fulton 403 Management Center Fulton 202 Marketing Department Fulton 301 Mathematics Department Carney 318 Music Department Lyons 407 Nursing, School of Cushing 202 Operations and Strategic Management Department Fulton 214 Organizational Studies Program Fulton 214 Philosophy Department Carney 251 Physics Department McGuinn 201 Psychology Department McGuinn 301 Religious Education and Pastoral Ministry, Institute of 31 Lawrence Avenue Romance Languages and Literatures Department Lyons 304 Slavic and Eastern Languages Department Carney 235	Language Laboratory Lyons 313 Law School Stuart Hall, Newton Campus Law Department Fulton 403 Management Center Fulton 202 Marketing Department Fulton 301 Mathematics Department Fulton 301 Mathematics Department Carney 318 Music Department Lyons 407 Nursing, School of Cushing 202 Operations and Strategic Management Department Fulton 214 Organizational Studies Program Fulton 214 Philosophy Department Carney 251 Physics Department McGuinn 201 Psychology Department McGuinn 301 Religious Education and Pastoral Ministry, Institute of 31 Lawrence Avenue Romance Languages and Literatures Department Lyons 304 Slavic and Eastern Languages Department Carney 235 Social Work, Graduate School of McGuinn 131 Sociology Department McGuin 426 Summer Session Fulton 314 Theology Department Carney 417	Management	
Law School Stuart Hall, Newton Campus Law Department Fulton 403 Management Center Fulton 202 Marketing Department Fulton 301 Mathematics Department Carney 318 Music Department Lyons 407 Nursing, School of Cushing 202 Operations and Strategic Management Department Fulton 214 Organizational Studies Program Fulton 214 Philosophy Department Carney 251 Physics Department McGuinn 201 Psychology Department McGuinn 301 Religious Education and Pastoral Ministry, Institute of 31 Lawrence Avenue Romance Languages and Literatures Department Lyons 304 Slavic and Eastern Languages Department Carney 235	Law School Stuart Hall, Newton Campus Law Department Fulton 403 Management Center Fulton 202 Marketing Department Fulton 301 Mathematics Department Carney 318 Music Department Lyons 407 Nursing, School of Cushing 202 Operations and Strategic Management Department Fulton 214 Organizational Studies Program Fulton 214 Philosophy Department Carney 251 Physics Department McGuinn 201 Psychology Department McGuinn 301 Religious Education and Pastoral Ministry, Institute of 31 Lawrence Avenue Romance Languages and Literatures Department Lyons 304 Slavic and Eastern Languages Department Carney 235 Social Work, Graduate School of McGuinn 131 Sociology Department McGuinn 314 Theology Department McGuinn 314		
Management CenterFulton 202Marketing DepartmentFulton 301Mathematics DepartmentCarney 318Music DepartmentLyons 407Nursing, School ofCushing 202Operations and Strategic Management DepartmentFulton 214Organizational Studies ProgramFulton 214Philosophy DepartmentCarney 251Physics DepartmentHiggins 355Political Science DepartmentMcGuinn 201Psychology DepartmentMcGuinn 301Religious Education and Pastoral Ministry, Institute of31 Lawrence AvenueRomance Languages and Literatures DepartmentLyons 304Slavic and Eastern Languages DepartmentCarney 235	Management Center Fulton 202 Marketing Department Fulton 301 Mathematics Department Carney 318 Music Department Lyons 407 Nursing, School of Cushing 202 Operations and Strategic Management Department Fulton 214 Organizational Studies Program Fulton 214 Philosophy Department Carney 251 Physics Department Higgins 355 Political Science Department McGuinn 201 Psychology Department McGuinn 301 Religious Education and Pastoral Ministry, Institute of 31 Lawrence Avenue Romance Languages and Literatures Department Lyons 304 Slavic and Eastern Languages Department McGuinn 131 Sociology Department McGuinn 131 Sociology Department McGuinn 426 Summer Session Fulton 314 Theology Department Carney 417		
Management CenterFulton 202Marketing DepartmentFulton 301Mathematics DepartmentCarney 318Music DepartmentLyons 407Nursing, School ofCushing 202Operations and Strategic Management DepartmentFulton 214Organizational Studies ProgramFulton 214Philosophy DepartmentCarney 251Physics DepartmentHiggins 355Political Science DepartmentMcGuinn 201Psychology DepartmentMcGuinn 301Religious Education and Pastoral Ministry, Institute of31 Lawrence AvenueRomance Languages and Literatures DepartmentLyons 304Slavic and Eastern Languages DepartmentCarney 235	Management Center Fulton 202 Marketing Department Fulton 301 Mathematics Department Carney 318 Music Department Lyons 407 Nursing, School of Cushing 202 Operations and Strategic Management Department Fulton 214 Organizational Studies Program Fulton 214 Philosophy Department Carney 251 Physics Department Higgins 355 Political Science Department McGuinn 201 Psychology Department McGuinn 301 Religious Education and Pastoral Ministry, Institute of 31 Lawrence Avenue Romance Languages and Literatures Department Lyons 304 Slavic and Eastern Languages Department McGuinn 131 Sociology Department McGuinn 131 Sociology Department McGuinn 426 Summer Session Fulton 314 Theology Department Carney 417	Law Department	
Mathematics Department Carney 318 Music Department Lyons 407 Nursing, School of Cushing 202 Operations and Strategic Management Department Fulton 214 Organizational Studies Program Fulton 214 Philosophy Department Carney 251 Physics Department Higgins 355 Political Science Department McGuinn 201 Psychology Department McGuinn 301 Religious Education and Pastoral Ministry, Institute of 31 Lawrence Avenue Romance Languages and Literatures Department Lyons 304 Slavic and Eastern Languages Department Carney 235	Mathematics Department Carney 318 Music Department Lyons 407 Nursing, School of Cushing 202 Operations and Strategic Management Department Fulton 214 Organizational Studies Program Fulton 214 Philosophy Department Carney 251 Physics Department McGuinn 201 Psychology Department McGuinn 301 Religious Education and Pastoral Ministry, Institute of 31 Lawrence Avenue Romance Languages and Literatures Department Lyons 304 Slavic and Eastern Languages Department Carney 235 Social Work, Graduate School of McGuinn 131 Sociology Department McGuinn 314 Theology Department McGuinn 426 Summer Session Fulton 314	Management Center	
Music Department Lyons 407 Nursing, School of Cushing 202 Operations and Strategic Management Department Fulton 214 Organizational Studies Program Fulton 214 Philosophy Department Carney 251 Physics Department Higgins 355 Political Science Department McGuinn 201 Psychology Department McGuinn 301 Religious Education and Pastoral Ministry, Institute of 31 Lawrence Avenue Romance Languages and Literatures Department Lyons 304 Slavic and Eastern Languages Department Carney 235	Music Department Lyons 407 Nursing, School of Cushing 202 Operations and Strategic Management Department Fulton 214 Organizational Studies Program Fulton 214 Philosophy Department Carney 251 Physics Department Higgins 355 Political Science Department McGuinn 201 Psychology Department McGuinn 301 Religious Education and Pastoral Ministry, Institute of 31 Lawrence Avenue Romance Languages and Literatures Department Lyons 304 Slavic and Eastern Languages Department Carney 235 Social Work, Graduate School of McGuinn 131 Sociology Department McGuinn 426 Summer Session Fulton 314 Theology Department Carney 417	Marketing Department	
Nursing, School of Cushing 202 Operations and Strategic Management Department Fulton 214 Organizational Studies Program Fulton 214 Philosophy Department Carney 251 Physics Department Higgins 355 Political Science Department McGuinn 201 Psychology Department McGuinn 301 Religious Education and Pastoral Ministry, Institute of 31 Lawrence Avenue Romance Languages and Literatures Department Lyons 304 Slavic and Eastern Languages Department Carney 235	Nursing, School ofCushing 202Operations and Strategic Management DepartmentFulton 214Organizational Studies ProgramFulton 214Philosophy DepartmentCarney 251Physics DepartmentHiggins 355Political Science DepartmentMcGuinn 201Psychology DepartmentMcGuinn 301Religious Education and Pastoral Ministry, Institute of31 Lawrence AvenueRomance Languages and Literatures DepartmentLyons 304Slavic and Eastern Languages DepartmentCarney 235Social Work, Graduate School ofMcGuinn 131Sociology DepartmentMcGuinn 131Sociology DepartmentMcGuinn 426Summer SessionFulton 314Theology DepartmentCarney 417	Mathematics Department	Carney 318
Operations and Strategic Management Department Fulton 214 Organizational Studies Program Fulton 214 Philosophy Department Carney 251 Physics Department Higgins 355 Political Science Department McGuinn 201 Psychology Department McGuinn 301 Religious Education and Pastoral Ministry, Institute of 31 Lawrence Avenue Romance Languages and Literatures Department Lyons 304 Slavic and Eastern Languages Department Carney 235	Operations and Strategic Management Department	Music Department	Lyons 407
Organizational Studies Program Fulton 214 Philosophy Department Carney 251 Physics Department Higgins 355 Political Science Department McGuinn 201 Psychology Department McGuinn 301 Religious Education and Pastoral Ministry, Institute of 31 Lawrence Avenue Romance Languages and Literatures Department Lyons 304 Slavic and Eastern Languages Department Carney 235	Organizational Studies ProgramFulton 214Philosophy DepartmentCarney 251Physics DepartmentHiggins 355Political Science DepartmentMcGuinn 201Psychology DepartmentMcGuinn 301Religious Education and Pastoral Ministry, Institute of31 Lawrence AvenueRomance Languages and Literatures DepartmentLyons 304Slavic and Eastern Languages DepartmentCarney 235Social Work, Graduate School ofMcGuinn 131Sociology DepartmentMcGuinn 131Sociology DepartmentMcGuinn 426Summer SessionFulton 314Theology DepartmentCarney 417	Nursing, School of	Cushing 202
Organizational Studies Program Fulton 214 Philosophy Department Carney 251 Physics Department Higgins 355 Political Science Department McGuinn 201 Psychology Department McGuinn 301 Religious Education and Pastoral Ministry, Institute of 31 Lawrence Avenue Romance Languages and Literatures Department Lyons 304 Slavic and Eastern Languages Department Carney 235	Organizational Studies ProgramFulton 214Philosophy DepartmentCarney 251Physics DepartmentHiggins 355Political Science DepartmentMcGuinn 201Psychology DepartmentMcGuinn 301Religious Education and Pastoral Ministry, Institute of31 Lawrence AvenueRomance Languages and Literatures DepartmentLyons 304Slavic and Eastern Languages DepartmentCarney 235Social Work, Graduate School ofMcGuinn 131Sociology DepartmentMcGuinn 131Sociology DepartmentMcGuinn 426Summer SessionFulton 314Theology DepartmentCarney 417	Operations and Strategic Management Department	Fulton 214
Physics Department Higgins 355 Political Science Department McGuinn 201 Psychology Department McGuinn 301 Religious Education and Pastoral Ministry, Institute of 31 Lawrence Avenue Romance Languages and Literatures Department Lyons 304 Slavic and Eastern Languages Department Carney 235	Physics Department Higgins 355 Political Science Department McGuinn 201 Psychology Department McGuinn 301 Religious Education and Pastoral Ministry, Institute of 31 Lawrence Avenue Romance Languages and Literatures Department Lyons 304 Slavic and Eastern Languages Department Carney 235 Social Work, Graduate School of McGuinn 131 Sociology Department McGuinn 426 Summer Session Fulton 314 Theology Department Carney 417		
Physics Department Higgins 355 Political Science Department McGuinn 201 Psychology Department McGuinn 301 Religious Education and Pastoral Ministry, Institute of 31 Lawrence Avenue Romance Languages and Literatures Department Lyons 304 Slavic and Eastern Languages Department Carney 235	Physics Department Higgins 355 Political Science Department McGuinn 201 Psychology Department McGuinn 301 Religious Education and Pastoral Ministry, Institute of 31 Lawrence Avenue Romance Languages and Literatures Department Lyons 304 Slavic and Eastern Languages Department Carney 235 Social Work, Graduate School of McGuinn 131 Sociology Department McGuinn 426 Summer Session Fulton 314 Theology Department Carney 417	Philosophy Department	Carney 251
Psychology Department	Psychology Department McGuinn 301 Religious Education and Pastoral Ministry, Institute of 31 Lawrence Avenue Romance Languages and Literatures Department Lyons 304 Slavic and Eastern Languages Department Carney 235 Social Work, Graduate School of McGuinn 131 Sociology Department McGuinn 426 Summer Session Fulton 314 Theology Department Carney 417	Physics Department	Higgins 355
Psychology Department	Psychology Department McGuinn 301 Religious Education and Pastoral Ministry, Institute of 31 Lawrence Avenue Romance Languages and Literatures Department Lyons 304 Slavic and Eastern Languages Department Carney 235 Social Work, Graduate School of McGuinn 131 Sociology Department McGuinn 426 Summer Session Fulton 314 Theology Department Carney 417	Political Science Department	McGuinn 201
Religious Education and Pastoral Ministry, Institute of	Religious Education and Pastoral Ministry, Institute of		
Romance Languages and Literatures Department	Romance Languages and Literatures Department Lyons 304 Slavic and Eastern Languages Department Carney 235 Social Work, Graduate School of McGuinn 131 Sociology Department McGuinn 426 Summer Session Fulton 314 Theology Department Carney 417		
Slavic and Eastern Languages Department	Slavic and Eastern Languages Department		
	Social Work, Graduate School of	Slavic and Eastern Languages Department	
	Sociology Department		
	Summer Session		
	Theology Department		
I neology Department			
I neology Department			

Source: University Registrar

Academic Calendars 1991-1992

First Semester

September 1 - 3	Sunday - Tuesday: Freshman and Transfer	
•	Orientation and Advisement	
September 3	Tuesday: Registration for students not pre-registered	
September 4	Wednesday: Classes begin	
September 6	Friday: Faculty Convocation	
October 14	Monday: Celebration of Columbus Day - No Classes	
November 11	Monday: Veterans Day - No Classes	
November 27 - 29	Wednesday - Friday: Thanksgiving holidays	
December 10 - 11	Tuesday and Wednesday: Study days - No classes for undergraduate day students only.	
December 12 - 19	Thursday - Thursday noon: Term examinations	

Second Semester

January 10	Friday: Freshman and Transfer		
- AUGULARCINA - AUGULAU	Orientation and Advisement		
January 11	Saturday: Registration for students not pre-registered		
January 13	Monday: Classes begin		
January 20	Monday: Martin Luther King, Jr. Day - No Classes		
February 17	Monday: Celebration of Washington's Birthday - No Classes		
March 9 - 13	Monday - Friday: Spring Vacation		
April 16 - 17	Holy Thursday - Good Friday: Easter Weekend		
April 20	Monday: Celebration of Patriots Day - No Classes		
April 30 - May 1	Thursday and Friday: Study days - No classes for undergraduate day students only.		
May 2 - 9	Saturday - Saturday noon: Term examinations		
May 18	Monday: Commencement		

1992-1993

First Semester

August 30 - September 1	Sunday - Tuesday: Freshman and Transfer	
	Orientation and Advisement	
September 1	Tuesday: Registration for students not pre-registered	
September 2	Wednesday: Classes begin	
September 2	Wednesday: Faculty Convocation	
September 7	Monday: Labor Day - No Classes	
October 12	Monday: Columbus Day - No Classes	
November 11	Wednesday: Veterans Day - No Classes	
November 25 - 27	Wednesday - Friday: Thanksgiving holidays	
December 10 - 11	Thursday and Friday: Study days - No classes for undergraduate day students only.	
December 12 - 19	Saturday - Saturday noon: Term examinations	

Second Semester

January 15	Friday: Freshman and Transfer	
- and a second state	Orientation and Advisement	
January 16	Saturday: Registration for students not pre-registered	
January 19	Tuesday: Classes begin	
February 15	Monday: Celebration of Washington's Birthday - No Classes	
March 8 - 12	Monday - Friday: Spring Vacation	
April 8 - 9	Holy Thursday - Good Friday: Easter Weekend	
April 19	Monday: Patriots Day - No Classes	
May 6 - 7	Thursday and Friday: Study days - No classes for undergraduate day students only.	
May 8 - 15	Saturday - Saturday noon: Term examinations	
May 24	Monday: Commencement	

Sources

Academic Vice President's Office **Undergraduate Admission Office** Graduate Admission Offices Alumni Association **Buildings and Grounds** Controller's Office Deans' Offices **Development Office Dining Department Enrollment Management Research Financial Aid Office** Flynn Recreation Complex University Historian University Housing Vice President for Human Resources Information Processing Support Language Laboratory University Librarian Management Information Systems **Network Services University Policies & Procedures** Office of the President **University Registrar Research Administration** Space Management Sports Information Office Dean for Student Development Summer Session Information Services, University Relations

N.B. Sources are responsible for the accuracy and completeness of data submitted for publication.

Photo Credits:

Pages 13, 75	Gary Gilbert
Pages 13, 25,	Geoffrey Why
Page 13	Lee Pellegrini
Pages 47, 86 Jet Comm	ercial Photographers
Pages 6, 10, 57, 67, 85, 93	University Archives

Cover Design: Sharon J. Sabin Assistance with Desktop Publishing Technology: Kristin Ringuest

Index 101

Fact Book Index

Academic Calendars, 100 Academic Deans, 17 Academic Department Locations, 99 Academic Development Center, 79 Accrediting Agencies, 98 Administration and Faculty, 14-23 Administrators, University, 18 AHANA Student Enrollment, 31 Alumni, 48-55 Alumni Association Board of Directors, 48 Alumni Awards, 48 Alumni by Primary School, Gender, and Class, 50-52 Alumni Clubs, 48 Alumni Donors by Primary School and Class, 54-55 Alumni, Geographic Analysis by State, 49 Alumni, Regional Analysis, 49 Applications, Acceptances, and Enrollment, Freshman, 26 Applications, Acceptances, and Enrollment, Transfer Students, 28 Archives, 79 Association Memberships, 98 Athletics, 86-91

Balance Sheet, Condensed, 68 Board of Trustee Membership, 14 Boston College, A Brief History, 7 Boston College, A Chronology, 8 Boston College Profile, 11 Boston College Properties, 60 Building Use, Summary, 63 Buildings and Grounds, 58-65 Buildings, Boston College, 58-59

Campus Maps, 103-104 Career Plans of Seniors, 45 Chairmen and Chairwomen, Department, 17 Chairmen, Board of Trustees, 15 Chart of Administration, 16 Classrooms, 63 Compensation, Faculty, 23 Competitors for Highly-Rated Applicants, 28 Computer Center, 82 Computer Statistics, 80-82 Contracts and Grants, 70-72

Deans, Academic, 17 Degrees Conferred at Boston College, Types, 97 Degrees Conferred, 38-42 Department Chairmen and Chairwomen, 17

Development Statistics, 53-55 **Dining Facilities**, 62 Donors by Giving Club, 53 Dormitories, 64-65 Educational Plans of Seniors, 44 Enrollment, Evening College, 29-30 Enrollment, Full-Time Equivalent, 32 Enrollment, Full-Time Freshman by Year and Gender, 26 Enrollment, Graduate, by School, Gender, and Full- and Part-Time, 29-30 Enrollment, Graduate, by Degree Program and Discipline, 35 Enrollment, International Students, 36-37 Enrollment, Minority Students, 31 Enrollment, Summer Session, 35 Enrollment, Transfer Students, 28 Enrollment, Undergraduate by School, Gender, and Fulland Part-Time, 29-30 Enrollment, Veterans, 32 Evening College Enrollment, 29-30 Facility Capacities, 61 Faculty, Administration and, 14-23 Faculty, Average Compensation by Rank, 23 Faculty, by Highest Earned Degree and Gender, 21 Faculty, by Highest Earned Degree and Rank, 21 Faculty, by Rank and Gender, 22 Faculty, by School and Gender, 21 Faculty, by School and Rank, 20 Faculty, by School and Tenure Status, 20 Faculty, Full-Time Equivalent by School, 20 Faculty, Full-Time, Teaching Fellows, Teaching Assistants, 22 Finance, 68-72 Financial Aid, Undergraduate and Graduate, 43 Financial Operations, Highlights, 68 Foreign Student and Scholar Statistics, 31, 36-37 Foreword, 5 Founder of Boston College, 94 Freshman Admission Profile, 26 Freshman Applications, Acceptances, and Enrollment, 26 Freshman, Full-Time, Enrollment by Year and Gender, 26 Freshman, Geographic Distribution, 27 Full-Time Equivalent Enrollment, 32 Fund Raising, 53-55

Fact Book Index (Continued)

General Information, 94-100
Geographic Distribution, Freshman, 27
Geographic Distribution of Newly Enrolled Graduate and Professional Students, 34
Gifts to the University, 53
Graduate Degrees Conferred, 38, 42, 97
Graduate Enrollment by Degree Program and Discipline, 35
Graduate Enrollment by Gender, 29-30
Graduate Enrollment, Full- and Part-Time, 29-30
Graduation Rates, 44

History, Boston College, 7-9 Honorary Degrees Awarded, 94-97 Honorary Degrees, Types Granted, 97

Information Technology, 80-82 International Student and Scholar Statistics, 31, 36-37 Intramural Sports, 89

Language Laboratory, 79 Libraries, 76-79 Library Expenditures, 76 Library Holdings, 76 Library Services, 77 Library Special Collections, 78 Library Use Statistics, 76

Majors, Undergraduate, 33 Management Information Systems, 81 Maps, Campus, 103-104 Minority Student Enrollment, 31

Network Services, 81

Objective, University, 7 Officers of the University, 16 Offices, 62 Organization Chart, Administration, 16

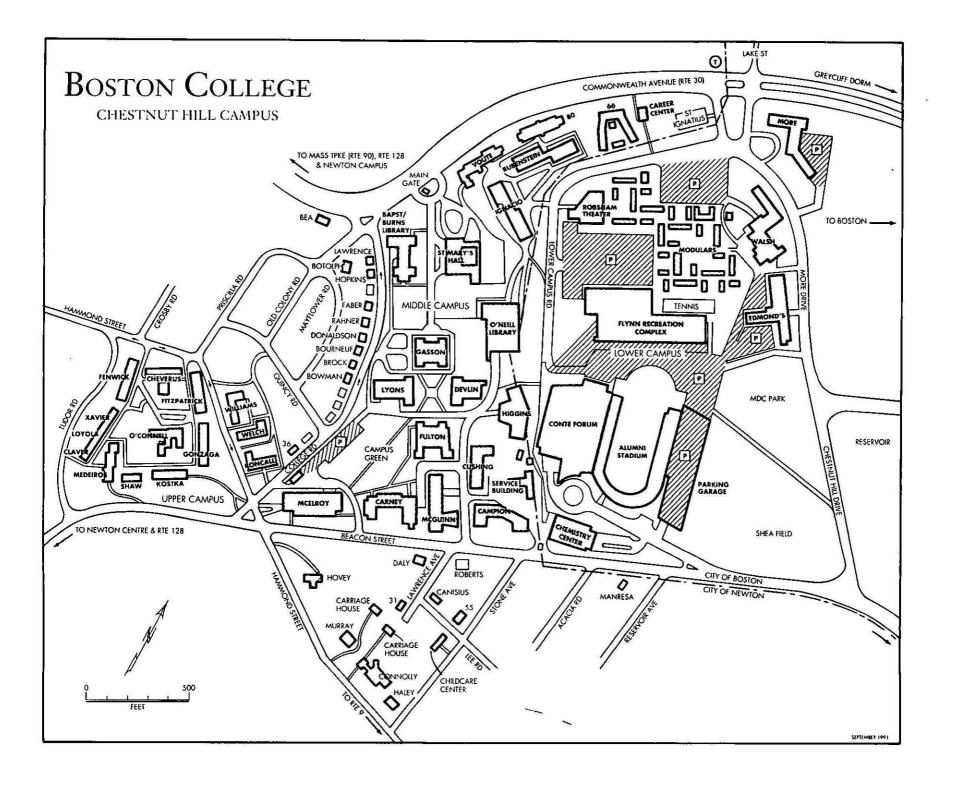
Personnel, Professional, Administrative, and Support Staff, 19
Physical Plant, 58-65
Presidents of Boston College, 94
Professional, Administrative, and Support Staff Personnel, 19
Profile, Boston College, 11
Properties, Boston College, 60 **Residence Hall Capacities**, 64

SAT, Average by Class, Freshman Enrollees, 26 Senior Survey, 44-45 Sources of *Fact Book* Information, 100 Special Collections, 78 Sports Participation Statistics, 89 Sports Records, 89 Sports Schedules, 90-91 Student Credit Hours by School, 29 Students, 26-45 Summer Session Enrollment, 35 Teaching Fellows, Teaching Assistants, and Full-Time

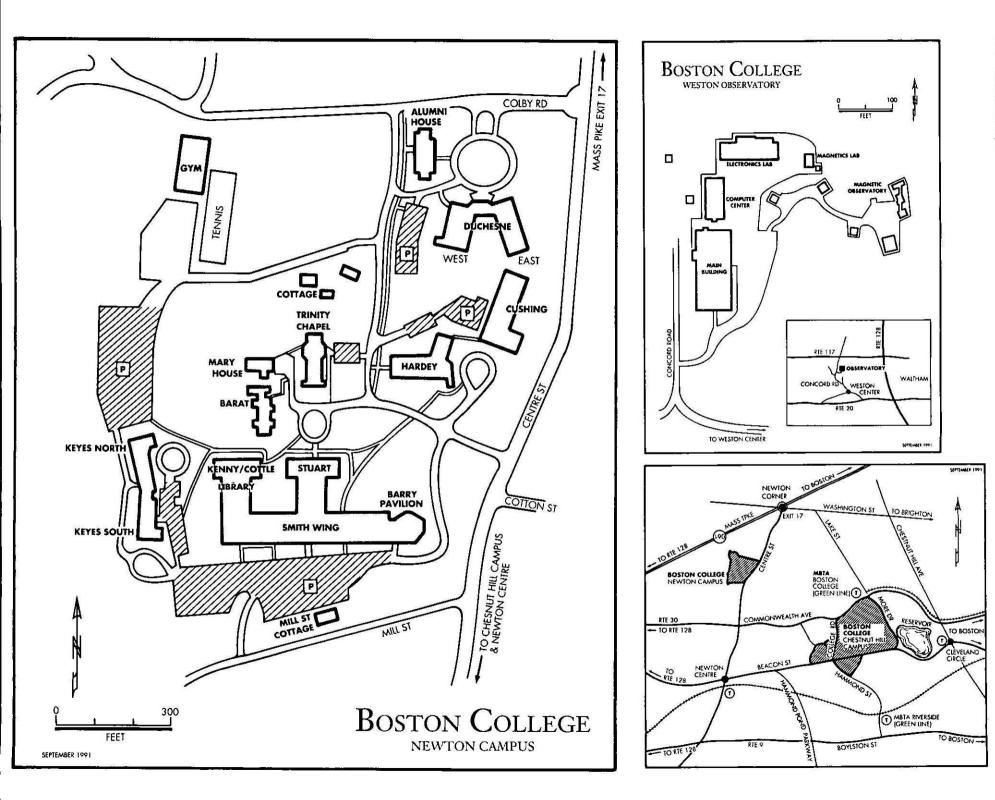
Fracility, 22
Transfer Students, Applications, Acceptances, and Enrollment, 28
Transfer Students, Enrollment by Previous Institution and Gender, 28
Trustee Associate Membership, 15
Trustee Membership, Board of, 14-15
Tuition and Fees, 69-70

Undergraduate and Graduate Financial Aid, 43 Undergraduate Degrees Conferred, 38-41, 97 Undergraduate Enrollment by Gender, 29-30 Undergraduate Enrollment by School, 29-30 Undergraduate Enrollment, Full- and Part-Time, 29-30 Undergraduate Graduation Rates, 44 Undergraduate Majors, 33 University Administrators, 18 University Archives, 79

Veterans Enrolled at Boston College, 32



104 Campus Maps





where the second the second second

