



Fact Book

1984-85

Contents

Table of Contents

Foreword	1
Boston College — A Brief History.	
Boston College Profile.	
Administration and Faculty	
Trustees of Boston College, December, 1972 — September, 1986	
Chart of Administration	
Board of Trustee Membership	.9
Trustee Associate Membership	
Officers of the University	
Academíc Deans]2
Department Chairmen and Chairwomenn	12
University Administrators	13
Professional, Administrative and Support Staff Personnel	14
Faculty:	
by School and Rank	15
Full-Time Equivalent by School	15
by School and Tenure Status.	16
by School and Sex	16
by Highest Earned Degree and Rank	17
by Highest Earned Degree and Sex	17
by Rank and Sex	17
Full-Time Faculty, Teaching Assistants, Teaching Fellows:	
by School and Department	18
Average Faculty Compensation:	
by Rank, AAUP Category I, 1984–1985	19
Boston College Faculty — For the Nine Years Ended May 31, 1985	19
Students	-
Freshmen Enrollment by Year and Sex (Full-Time)	99
Freshmen Enrollees — SAT Averages by Class	
Freshmen Applications, Acceptances and Enrollment (Full-Time).	
Class of 1989 Applications and Enrollees — Geographic Distribution.	
Utidergraduate Transfer Students:	20
Applications, Acceptances and Enrollment (Full-Time).	94
by Type of Previous Institution and Sex	
Enrollment:	<u> </u>
	n =
Graduate and Undergraduate, Full- and Part-Time	
Undergraduate, Day and Evening, and Graduate	
Undergraduate, by School	
Graduate, by School.	
Graduate, by Degree Program and Discipline	
Undergraduate and Graduăle, by Sex	28
Full-Time Equivalent	
Full-time Equivalent	/

Contents

· · · · · · · · · · · · · · · · · · ·
Page
Summer Session
Evening College
Geographic Distribution of Students
International Students and Scholars, 1984–1985:
by School
by Class or Program
by Sex and Program
by Country
Minority Enrollment
Veteran Enrollment
Undergraduate Degrees Conferred:
by Degree and Number of Majors
by Major
by School and by Major
Undergraduate and Graduate Degrees Conferred by Degree and Sex
Undergraduate and Graduate Financial Aid:
Dollars
Number of Awards
Health Services
University Counseling Services:
Number of Students, Faculty-Staff Served
Services Provided to Undergraduate and Graduate Students
Alumni
Boston College Alumni Clubs
Alumni Association Board of Directors, 1985–198644
Alumni Awards
Comparative Regional Analysis
Geographic Analysis by State
Living Alumni by Primary School, Sex and Class
Alumni Donors by Primary School and Class
Gifts to the University
Individual Donors by Giving Club
Physical Plant
Buildings Related to Boston College Operation
Boston College Properties
Facility Capacities
Dining Facilities
Offices
Classrooms
Summary of Building Use
Residence Hall Capacities

Contents

-

Pag
Finance
Highlights of Financial Operations
Tuition Restated in 1967 Dollars
Tuition and Fees — For the Ten Years Ending May 31, 1985
Summary, Contract and Grant Awards
Contracts and Grants, Source and Application
Selected Contract and Grant Awards
Libraries
Boston College Libraries
The Year of the Library
Expenditures for Library Materials
Holdings by Individual Libraries
Circulation Statistics,
Special Library Services. , ,
Special Collections
University Archives,
Language Laboratory
Athletics
Doug Flutie — Heisman Trophy Winnerr,
The Year in Review:
Sports Participation Levels.
Overall Achievements,
Intercollegiate Athletics.
Varsity Sports Records
Varsity Football Schedules, 1985–1988
Varsity Hockey Schedule, 1985–1986.
Varsity Basketball Schedule, 1985–1986
General Information
Founder and Presidents
Honorary Degrees Awarded, 1952–1985.
Types of Degrees Conferred.
Honorary Degrees
Association Memberships
Accrediting Agencies
Academic Department Locationss,
Academic Calendar
Sources
Index
Campus Maps
Campus maps

•

Foreword

The Boston College Fact Book is a summary of significant statistics gathered from various sources throughout the University. Once again, we wish to extend sincere thanks and appreciation for the excellent cooperation and assistance received from these many sources. We wish to extend particular thanks this year to Jana Spacek, Graphic Designer from the Office of Communications, for her assistance in re-designing and re-formatting this year's publication.

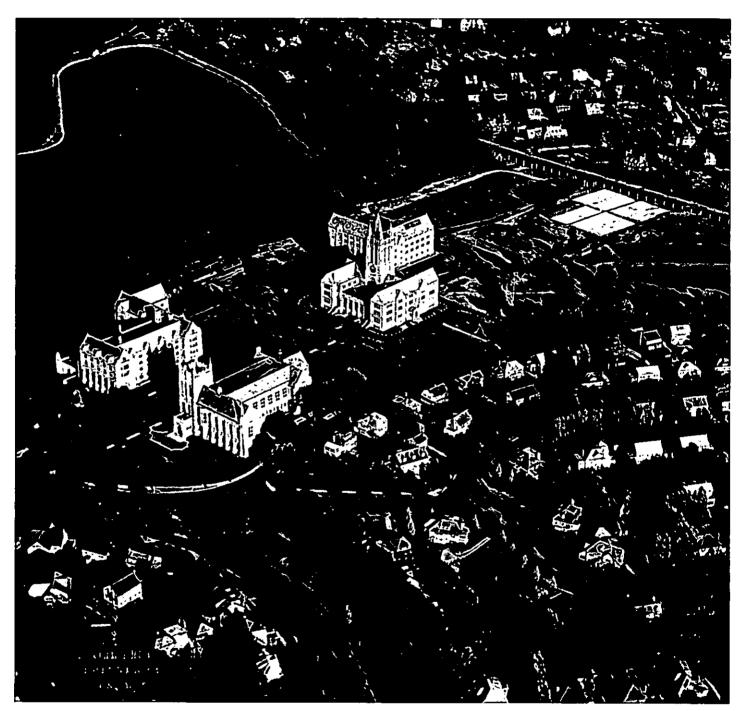
The purpose of the *Fact Book* is to produce a singlesource publication and reference document touching upon and integrating all aspects of the institution's people and its operations. We do wish to point out to all users that the information presented herein was compiled at a specific-time — September-October, 1985 — to reflect the Academic Year 1984–1985, as well as the most current enrollment statistics for 1985–1986.

The majority of the information is extracted from management reports produced on a regular basis by the various source offices. When reviewing the figures presented we advise you to always note the time frame referenced in the individual tables, and to contact responsible offices should you have further questions.

With this 14th edition, we continue our efforts to make the *Fact Book* as current as possible, as well as an historical overview. We welcome suggestions for additional data and improvements.

Fred B. Mills, Editor Office of University Policies and Procedures

December, 1985



St. Mary's Hall (1917), Bapst Library (1928), Gasson Hall (1913), and Devlin Hall (1924), circa 1937.

Boston College A Brief History

Boston College was founded by the Society of Jesus in 1863, and is one of twenty-eight Jesuit colleges and universities in the United States. With three teachers and twenty-two students, the school opened its doors on September 5, 1864. While it remained a small liberal arts college, the faculty was predominantly Jesuit, but today's full-time faculty is comprised of 40 Jesuits and 525 laymen and women. Part-time faculty positions are held by 22 Jesuits, in addition to 27 Jesuit members of the university administration.

Originally located on Harrison Avenue in the South End of Boston, where it shared quarters with the Boston College High School, the College outgrew its urban setting toward the end of its first fifty years. A new location was selected in Chestnut Hill, then almost rural, and four parcels of land were acquired in 1907. A design competition for the development of the campus was won by the firm of Maginnis and Walsh, and ground was broken on June 19, 1909, for the construction of Gasson Hall. It is located on the site of the Lawrence farmhouse, in the center of the original tract of land purchased by Father Gasson, and is built largely of stone taken from a quarry which occupied part of the sites of Devlin, Higgins, and Cushing Halls. The foundations were blasted out of solid ledge. Because of its historic value, Gasson was completely restored in 1976 in order to preserve its familiar Gothic spires for future generations of students and alumni.

Later purchases doubled the size of the property, with the addition of the upper campus in 1941, and the lower campus with the purchase of the Lawrence Basin and adjoining land in 1949. In 1974 Boston College acquired Newton College of the Sacred Heart, a mile-and-a-half from the main campus. With fifteen handsome Georgian buildings standing in a park-like estate of forty acres, it is now the site of the Boston College Law School, as well as several academic departments, and dormitories housing over 800 students, primarily freshmen. Though incorporated as a University since its beginning, it was not until its second half-century that Boston College began to fill out the dimensions of its University charter. The Summer Session was inaugurated in 1924; the Graduate School of Arts and Sciences in 1925; the Law School, 1929; the Evening College, 1929; the Graduate School of Social Work, 1936; the College of Business Administration, 1938. The latter, along with its Graduate School established in 1957, is now known as the School of Management. The Schools of Nursing and Education were founded in 1947 and 1952, respectively. Weston Observatory, founded in 1928, was accepted as a Department of Boston College in 1947, offering courses in geophysics and geology to graduate students.

In 1927 Boston College conferred one earned bachelor's degree and fifteen master's degrees on women through the Extension Division, the precursor of the Graduate School of Arts and Sciences, the Evening College, and the Summer Session. Today's women students comprise 58 percent of the University's enrollment, and 42 percent of a total alumni body of over 86,000.

Now the fourth largest private university in New England, with full- and part-time enrollment of over 14,000, Boston College consists of eleven schools, colleges, and institutes offering thirteen degree programs and one certification program.



Profile 5

Boston College Profile

Admissions (Class of 1989)	
Applicants	16,163
Enrollees:	-
Men Women	984 1393
Total Freshmen Class	<u>1355</u> 2377
	4311
Enrollment (Full- and Part-Time 1985–1986) Undergraduate	10,632
Graduate	3,844
Total Enrollment	14,476
Faculty (1984–1985)	
Full-Time Faculty	565
Part-Time Faculty (FTE)	149
Teaching Assistants	202
Teaching Fellows	101
Professional, Administrative and Support Staff (Fall, 1985)	
Total Administrative/Professional Staff	537
Total Secretarial, Clerical & Technical Total Buildings & Grounds, Plant Services	537 397
-	557
Degrees Conferred (1985) Undergraduate	2186
Graduate & Professional	1075
Total Degrees Conferred	3261
Alumni (Fall, 1985)	86,216
Libraries — (Total Holdings) — Volumes (1985)	975,533
Physical Plant (Fall, 1985)	
Acres (owned properties):	
Chestnut Hill Campus	110.8
Newton Campus Other	40.2
	9.7
Total Acres Buildings (utilized properties):	160.7
Administrative/Academic	34
Student Housing	24
Other	<u>24</u>
Total Buildings	82
Finance (1984–1985)	
Revenues	\$151,100,000
Expenditures and Transfers	150,900,000

-

۰.

.

Administration & Feculty



Trustees of Boston College

December, 1972 through September, 1986

1975-83 1985-89

1972-73

1985-89

1981-85

1979-87

1972-73

1973-81, 1983-87

1980-88

1972 - 73

1983-87

1980-88

1985-89

1972-74

1978-86

1972-80, 1982-86

1974-86

1979-87

1972-79

1972-75

1982-86

1984-88

1977-85

1972 - 73

1982-86 1972-73

1972–79, 1981–82

1972-78

1985-89

1972-73

1976-80

1979-87

1978-86

1973-77

1974-77

1972-80

1975-83

1972-78

1972-74

1972-80

1984 - 88

1983-87

1985-89

1977 - 85

1972-74

1976-87

1972-79

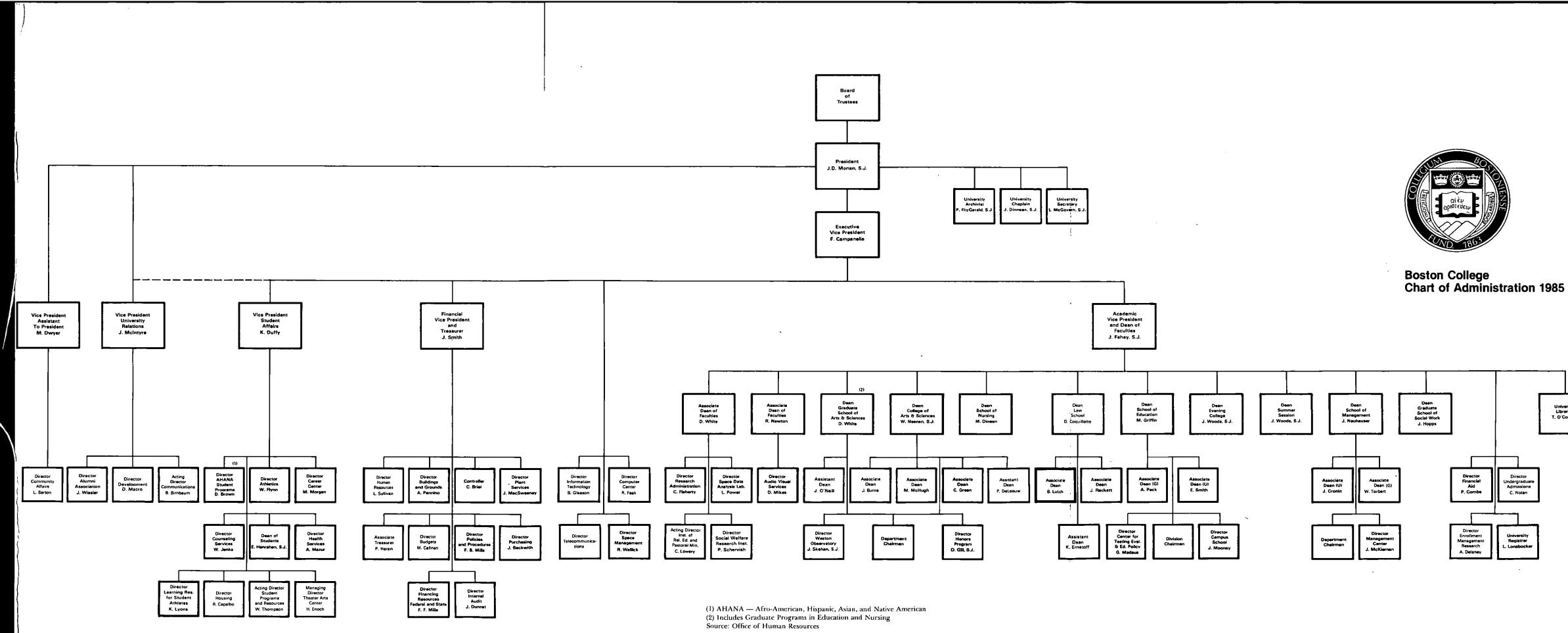
1974-76

Joseph F. Abely, Jr. Raymond C. Baumhart, S.J. Raymond P. Bertrand, S.J. Geoffrey T. Boisi Milton C. Borenstein Joseph G. Brennan William L. Brown Wayne A. Budd Robert F. Byrnes Raymond J. Callahan, S.J. Donald R. Campion, S.J. Denis H. Carroll Wallace E. Carroll John M. Cataldo James F. Cleary William F. Connell John M. Connors, Jr. Joseph F. Cotter James H. Coughlin, S.J. John F. Cunningham Mary Lou DeLong George L. Drury, S.J. Francis Dubreuil Joseph P. Duffy, S.J. Christopher Duncan* Joseph R. Fahey, S.J. John T. Fallon Yen-Tsai Feng Joseph A. Fitzmyer, S.J. Stephen E. Fix Thomas J. Flanagan Thomas [. Flatley Maureen Foley Jean Ford, R.S.C.J. Thomas J. Galligan, Jr. Thomas J. Gibbons, S.J. Avram J. Goldberg Eli Goldston* Patricia A. Goler Roberta L. Hazard John J. Higgins, S.J. George W. Hunt, S.J. Anne P. Jones William J. Kenealy, S.J.* Edward M. Kennedy Mary M. Lai T. Vincent Learson

S. Joseph Loscocco*	1972-77
John Lowell	1972-79
Joseph F. MacDonnell, S.J.	1973-81
Francis C. Mackin, S.J.	1972-78,
	1980-88
Joseph E. McCormick, S.J.	1977-85
John G. McElwee	1978-86
Leo J. McGovern, S.J.	1974-77
James T. McGuire	1982-86
John J. McMullen	1978-86
William W. Meissner, S.J.	1979-87
Robert A. Mitchell, S.J.	1972-80,
Robert II. Mitchell, 0.J.	1982-86
J. Donald Monan, S.J.	1972-
Thomas M. Moran	1980-88
Diane J. Morash	1977-81
Robert J. Morrissey	1980-88
Giles E. Mosher, Jr.	1972-78
Emma Jeanne Mudd	1981-85
Michael E. Murphy	1980-88
David S. Nelson	1972-78,
David 5. Nelson	1979-87
Walter J. Neppl	1981-85
Francis Nicholson, S.J.	1972-76
William J. O'Halloran, S.J.	1972-78
Joseph A. O'Hare, S.J.	1972-78
Robert J. O'Keefe	1974-82
Adrian O'Keeffe*	1974-82
Thomas D. O'Malley	1972-75
James P. O'Neill	1903-05
Thomas P. O'Neill, Jr.	1972-88
Cornelius W. Owens	1972-80
John W. Padberg, S.J.	1975-83
John P. Reboli, S.J.	1972-75
E. Paul Robsham	1972-75
Clare A. Schoenfeld	1980-84
Joseph L. Shea, S.J.	1980-84
Daniel J. Shine, S.J.	1976-82
Marianne D. Short	1970-82
Helen M. Stanton	1985-89
Robert J. Starratt, S.J. Robert L. Sullivan	197886 198387
Sandra J. Thomson	1983-87
Joseph F. Turley	
Thomas A. Vanderslice	1981–85 1978–86
Michael P. Walsh, S.J.*	
5	1972-80
An Wang Thomas I. Watson, III	1978–82 1973–76
Thomas J. Watson, III	1973-76
 Thomas J. White Blenda J. Wilson 	1972-76
Vincenta J. WIISOII	1983-87

Vincent C. Ziegler*

1972-78



University Librarian T. O'Connell

Administration & Faculty 9

Board of Trustee Membership[†]

1985-1986

*Joseph F. Abely, Jr., '50 Chairman and Chief Executive Officer Sea-Land Corporation

Raymond P. Bertrand, S.J., '51, M.A. '55 Director Campion Renewal Center

Geoffrey T. Boisi, '69 General Partner Goldman Sachs & Company

Milton C. Borenstein, '35 Partner Concorde Associates

William L. Brown Chairman of the Board First National Bank of Boston

Wayne A. Budd, '63 President Budd, Wiley & Richlin, P.C.

Raymond J. Callahan, S.J., M.A. '64 B.D. '69 President Boston College High School

Donald R. Campion, S.J. Spiritual Director

Fordham University

Denis H. Carroll, '64 President American Couplings Company

John M. Cataldo, '44 President National Freight Traffic Service

James F. Cleary, '50 Managing Director Paine Webber, Inc.

*William F. Connell, '59 Chairman and Chief Executive Officer Avondale Industries, Inc.

*John M. Connors, Jr., '63 President Hill, Holliday, Connors, Cosmopulos, Inc.

John F. Cunningham, '64 Chairman of the Board and Chief Executive Officer Computer Consoles, Inc.

Mary Lou DeLong, '71 (Newton College) Director of Planned Giving Phillips Academy

Joseph P. Duffy, S.J., '50, M.A. '51 Rector of the Jesuit Community Boston College Yen-Tsai Feng Roy E. Larsen Librarian Harvard College Library

Thomas J. Flanagan, '42 Vice President Arthur D. Little Program Systems Management Company

Thomas J. Flatley President The Flatley Company

Roberta L. Hazard, USN, '56, M.Ed. '57 Commander Naval Training Center

John L. Higgins, S.J., '59, M.A. '60, S.T.L. '67 Assistant to the President Fairfield University

George W. Hunt, S.J. Editor-in-Chief America Magazine

Hon. Edward M. Kennedy, LL.D. '66 (Hon.) United States Senator

*Francis C. Mackin, S.J., M.A. '53 Pastor Church of Saint Ignatius of Loyola

John G. McElwee, J.D. '50 Chairman and Chief Executive Officer John Hancock Mutual Life Insurance Company

James T. McGuire '39 Vice Chairman Canteen Corporation

John J. McMullen Chairman John J. McMullen Associates, Inc.

William W. Meissner, S.J. Professor of Clinical Psychiatry Harvard Medical School

Robert A. Mitchell, S.J. President University of Detroit

*J. Donald Monan, S.J. President Boston College

Thomas M. Moran, '48 President T.M. Moran Company, Inc.

Robert J. Morrissey, '60 Partner Withington, Cross, Park & Groden

Emma Jeanne Mudd Boston College Parent Michael E. Murphy, '58 Executive Vice President and Chief Financial and Administrative Officer Consolidated Foods Corporation

*Hon. David S. Nelson, '57, J.D. '60, LL.D. '79 (Hon.) United States District Judge

Thomas D. O'Malley Chairman Phibro Energy, Inc.

Hon. Thomas P. O'Neill, Jr., '36, LL.D. '73 (Hon.) Speaker of the House of Representatives

E. Paul Robsham, M.Ed. '83 President and Chairman of the Board Robsham Industries, Inc.

Marianne D. Short, '72 (Newton College), J.D. '76 Partner Dorsey & Whitney

Robert J. Starratt, S.J., '59, M.A. '60 Director Commission on Research and Development Jesuit Secondary Education Association

*Robert L. Sullivan, '50, M.A. '52 International Practice Director, Management Consulting (Retired) Peat, Marwick, Mitchell & Company

Joseph F. Turley President and Chief Operating Officer The Gillette Company

*Thomas A. Vanderslice, '53 President and Chief Executive Officer Apollo Computer, Inc.

Blenda J. Wilson, Ph.D. '79 Executive Director Colorado Commission on Higher Education

†Only Boston College degrees listed.*Executive Committee Member Source: President's Office

Trustee Associate Membership[†] 1985

Joseph F. Cotter, '49 Executive Vice President The Sheraton Corporation

George L. Drury, S.J., '45, M.A. '46, M.S. '49, M.S. '58 Director of Retreats Eastern Point Retreat House

John T. Fallon Chairman of the Board and Chief Executive Officer R.M. Bradley, Inc.

Thomas J. Galligan, Jr., '41, D.B.A. '75 (Hon.) Chairman Boston Edison Company

Thomas J. Gibbons, S.J., '53, M.A. '54, S.T.L. '61 Assistant to the Provincial for Secondary Education

Avram J. Goldberg President and Chief Executive Officer The Stop & Shop Companies, Inc.

Patricia A. Goler, M.A. '51, Ph.D. '57 Dean of the College of Liberal Arts University of Lowell

Anne P. Jones, '58, J.D. '61 Partner Sutherland, Asbill and Brennan

Mary M. Lai Treasurer Long Island University

John Lowell Welch & Forbes

Joseph E. McCormick, S.J., M.A. '46 Director for Vocations Society of Jesus of New England

Joseph F. MacDonnell, S.J., '52, M.A. '59, S.T.B. '62 Associate Professor of Mathematics Fairfield University

Administration & Faculty 11

Giles E. Mosher, '55 Chairman of the Board and President Baybank Middlesex

Walter J. Neppl Vice Chairman of the Board (Retired) J. C. Penney Company, Inc.

Joseph A. O'Hare, S.J. President Fordham University

Robert J. O'Keefe, '51 Senior Vice President American Security Bank N.A.

James P. O'Neill, '42 Executive Vice President (Retired) Xerox Corporation

Cornelius W. Owens, '36, LL.D. '68 (Hon.) Executive Vice President American Telephone & Telegraph Company

John W. Padberg, S.J. Director Institute of Jesuit Sources

Clare A. Schoenfeld, '72 Systems Liaison Goldman Sachs and Company

Helen M. Stanton, M.S.W. '43 Boston College Alumna

Sandra J. Thomson, '58 (Newton College) Department of Orthopaedic Surgery The Children's Hospital Medical Center

†Only Boston College degrees listed. Source: President's Office

Officers of the University Fall 1985

President J. Donald Monan, S.J.

Executive Vice President Frank B. Campanella

Vice President of Student Affairs Kevin P. Duffy

Vice President, Assistant to the President Margaret A. Dwyer

Academic Vice President and Dean of Faculties Joseph R. Fahey, S.J.

Secretary of the University Leo J. McGovern, S.J.

Vice President for University Relations James P. McIntyre

Financial Vice President and Treasurer John R. Smith

Academic Deans Fall 1985

Faculties

Robert R. Newton, Associate Dean Donald J. White, Associate Dean

The College of Arts and Sciences William B. Neenan, S.J., Dean Joseph J. Burns, Associate Dean Carol Hurd Green, Associate Dean Marie M. McHugh, Associate Dean Patricia De Leeuw, Assistant Dean

The Evening College of Arts, Sciences and Business Administration James A. Woods, S.J., Dean

The Graduate School of Arts and Sciences Donald J. White, Dean James M. O'Neill, Assistant Dean

The School of Education Mary D. Griffin, Dean Alec Peck, Associate Dean Edward B. Smith, Associate Dean

The Law School

Daniel R. Coquillette, Dean John M. Flackett, Associate Dean Brian P. Lutch, Associate Dean Kenneth H. Ernstoff, Assistant Dean

The School of Management

John J. Neuhauser, Dean Justin C. Cronin, Associate Dean William R. Torbert, Associate Dean

The School of Nursing Mary A. Dineen, Dean

The Graduate School of Social Work June G. Hopps, Dean

The Summer Session James A. Woods, S.J., Dean

Source: Office of Human Resources

Department Chairmen and Chairwomen Fall 1985

Accounting Administrative Sciences Biology Chemistry **Classical Studies Computer Sciences** Economics English Finance **Fine Arts** Geology and Geophysics Germanic Studies History Law Marketing **Mathematics** Music **Organizational Studies** Philosophy Physics **Political Science** Psychology Romance Languages and Literatures Slavic and Eastern Languages Sociology Speech Communication and Theater Theology

Louis S. Corsini Joseph A. Raelin R. Douglas Powers T. Ross Kelly Eugene W. Bushala Peter Kugel Harold A. Petersen E. Dennis Taylor Jerry A. Viscione Kenneth M. Craig John C. Hepburn

Christoph Eykman Paul G. Spagnoli Alfred E. Sutherland Richard P. Nielsen Paul R. Thie Olga Stone John W. Lewis, III Joseph F.X. Flanagan, S.J. Rein A. Uritam Robert K. Faulkner Randolph Easton Betty T. Rahv

Lawrence G. Jones

John B. Williamson Donald Fishman

Robert J. Daly, S.J.

Source: Office of the Academic Vice President

 $\dot{}$

University Administrators Fall 1985

Undergraduate Admissions Charles S. Nolan, Director

AHANA, Student Programs Donald Brown, Director

Alumni Association John F. Wissler, Executive Director

University Archivist Paùl A. FitzGerald, S.J.

Athletics William J. Flynn, Director

University Audio-Visual Services Donald Mikes, Director

University Budgets Michael T. Callnan, Director

Buildings and Grounds Alfred G. Pennino, Director

Campus School Jean F. Mooney, Director

Career Center Marilyn S. Morgan, Director

University Chaplain John A. Dinneen, S.J.

Communications Ben Birnbaum, Acting Director

Computer Center Rodney J. Feak, Director

Controller Catherine H. Briel

University Counseling Services Weston M. Jenks, Jr., Director

Community Affairs Laurence Barton, Director

Development Dennis C. Macro, Director Enrollment Management Research Anne Marie Delaney, Director

Financial Aid Paul C. Combe, Director

Financing Resources, Federal and State Francis F. Mills, Director

Health Services Arnold F. Mazur, M.D., Director

Honors Program, College of Arts & Sciences David H. Gill, S.J., Director

Housing Robert F. Capalbo, Director

Human Resources Leo V. Sullivan, Director

Information Technology Bernard W. Gleason, Jr., Director

Internal Audit John Dunnet, Director

Learning Resources for Student Athletes Kevin M. Lyons, Director

University Librarian Thomas F. O'Connell

Management Center John McKiernan, Director

Plant Services Joseph F. MacSweeney, Director

University Policies and Procedures Fred B. Mills, Jr., Director

Purchasing John D. Beckwith, Director

University Registrar Louise M. Lonabocker

Religious Education and Pastoral Ministry Claire Lowery, Acting Director **Research Administration** Charles F. Flaherty, Director

Social Welfare Research Institute Paul G. Schervish, Director

Space Data Analysis Laboratory Leo F. Power, Jr., Director

Space Management Roderick G. Wallick, Director

Dean of Students Edward J. Hanrahan, S.J.

Student Programs and Resources William F. Thompson, Jr., Acting Director

Center for Testing Evaluation and Educational Policy George F. Madaus, Director

Theater Arts Center Howard Enoch, Managing Director

Associate Treasurer Paul P. Haran

Weston Observatory James W. Skehan, S.J., Director

Source: Office of Human Resources Note: Administrative positions listed are limited to those reflected on the Chart of Administration.

Professional, Administrative and Support Staff Personnel As of Fall, 1985

		Full-Time	Positions		Part-Time Positions				Total
	Male	Female	Open	Total	Male	Female	Open	Total	Position
Professional, Administrative									
President's, Executive Vice									
President's Offices*	37	20	6	63	4	2	1	7	70
Dean of Faculties**	53	74	· 8	135	11	7	2	20	155
Finance and Business	67	35	7	109	-	2	-	2	111
Student Affairs	52	37	4	93	30	19	14	63	156
University Relations	_18	18	_5	41	1	2	<u> </u>	4	45
Total	227	184	30	441	46	32	18	96	537
Secretarial, Clerical, Technical									
Secretarial, Clerical	17	299	29	345	2	49	8	59	404
Library Assistants	25	31	5	61	2	9	-	11	72
Technical, other	15	5	_3	23	30	6	2	38	61
Total	57	335	37	429	34	64	10	108	537
Buildings & Grounds, Plant									
Services									
Housekeeping	93	23	6	122	_	-	-	_	122
Grounds & Trades	75	1	4	80	2	_	-	2	82
Gate Attendants, Campus Police	39	4	_	43	10	_	4	14	57
Mailroom, Switchboard	10	6	1	17	3	5	1	9	26
Dining	_58	_26	<u>11</u>	95	7	6	2	15	110
Total	275	60	22	357	22	11	7	40	397
Total Positions	55 9	579	89	1,227	102	107	35	244	1,471

*Includes Chaplain's Office. Also includes Information Technology positions previously included in Finance and Business. **Includes Libraries

Note: The above figures represent all positions funded by the University as of Oct. 1, 1985. Sponsored research positions are not included. Positions funded partially by the University and partially by outside contracts or grants are counted above as part-time University positions. Source: Office of Human Resources

	Professor		Associate		Assis	Assistant		Instructor		Total	
School	No.	%	No.	%	No.	%	No.	%	No.	%	
Arts & Sciences	97	29	153	46	73	22	8	3	331	100	
Education	20	45	15	33	10	22	-	_	45	100	
Management	9	12	28	38	28	38	9	12	74	100	
Nursing	4	7	21	37	15	27	16	29	56	100	
Law	17	44	9	23	9	23	4	10	39	100	
Social Work	5	25	_11	55	4	20		-	20	100	
Total	152	27	237	42	139	25	37	6	565	100	

Faculty by School and Rank 1984–1985

Source: Office of the Academic Vice President

Full-Time Equivalent Faculty by School*

1984-1985

	Full-	Time	FTE of Pa	rt-Time	Total FTE Faculty		
School	No.	%	No.	%	No.	%	
Arts & Sciences	331	59	97.67	66	428.67	60	
Education	45	8	17.83	12	62.83	9	
Management	74	13	9.33	6	83.33	12	
Nursing	56	10	5.50	4	61.50	9	
Law	39	7	7.16	5	46.16	6	
Social Work	_20	3	11.17	7	31.17	4	
Total	565	100	148.66	100	713.66	100	

*Method of computation: three courses equals one full-time faculty member. Source: Office of the Academic Vice President

NOTE: Figures representing full-time faculty do not include the following: full-time academic administrators or directors, teaching fellows, special contracts; part-time academic administrators or staff. Graduate faculty of the Departments of Education and Nursing of the Graduate School of Arts and Sciences are included in tables with

their respective schools.

	Tenured	Faculty	Non-Tenur	Total		
School	No.	%	No.	%	No.	%
Arts & Sciences	257	78	74	22	331	100
Education	34	76	11	24	45	100
Management	34	46	40	54	74	100
Nursing	22	39	34	61	56	100
Law	22	56	17	44	39	100
Social Work	13	65	7	35	_20	100
Total	382	68	183	32	565	100

.

Faculty by School and Tenure Status 1984–1985

Source: Office of the Academic Vice President

Faculty by School and Sex 1984–1985

-

	Woi	men	M	en		%	
School	No.	%	No.	%	Total No.	Women	Men
Arts & Sciences	65	40	266	66	331	20	80
Education	11	7	34	9	45	24	76
Management	8	5	66	16	74	11	89
Nursing	55	34	1	_	56	98	2
Law	11	7	28	7	39	28	72
Social Work	11	7	9	2	_20	55	<u>45</u>
Total	161	100	404	100	565	28	72

Source: Office of the Academic Vice President

Faculty by Highest Earned Degree and Rank 1984–1985

Degree	Professor		Associate		Assistant		Instructor		Total	
	No.	%	No.	%	No.	%	No.	%	No.	%
Doctorate	149	26	217	38	102	18	6	1	474	84
Masters	1	_	20	4	30	5	28	5	79	14
First Professional*	2	1			7	1	3	1	12	2
Total	152	27	237	42	139	25	37	6	565	100

*Including LLB, STB, PhL, and STL. Source: Office of the Academic Vice President

Faculty by Highest Earned Degree and Sex 1984–1985

	Wo	men	M	en	Total		
Degree	No.	%	No.	%	No.	%	
Doctorate	109	68	365	90	474	84	
Masters	51	32	28	7	79	14	
First Professional*	1	-	11	3	12	2	
Total	161	100	404	100	565	100	

*Including LLB, STB, PhL, and STL. Source: Office of the Academic Vice President

Faculty by Rank and Sex 1984–1985

	Women		M	en	Total	
Rank	No.	%	No.	%	No.	%
Professor	22	14	130	32	152	27
Associate	64	40	173	43	237	42
Assistant	50	31	89	22	139	25
Instructor	25	15	12	3	37	6
Total	161	100	404	100	565	100

Source: Office of the Academic Vice President

	Full-Time Faculty	Teaching Assistants	Teaching Fellows
Arts & Sciences			
Biology	17	33	_
Chemistry	18	28	-
Classics	4	-	_
Economics	21	3	14
English	35	_	20
Fine Arts*	11		_
Geology	10	14	-
German*	4	_	-
History	35	12	-
Mathematics	22	-	11
Music*	2	_	-
Philosophy	26	-	19
Physics	10	16	_
Political Science	18	11	-
Psychology	20	4	1
Romance Languages	14	_	12
Slavic/Eastern	4	_	-
Sociology	19	21	7
Speech*	9	_	· _
Theology	32	6	5
Arts & Sciences Total	331	148	89
Education	45	54**	2
Law	39	_	_
Management	74	-	_
Nursing	56	_	-
Religious Education	_	_	_
Social work	_20		
Total	565	202	101

Full-Time Faculty, Teaching Assistants, Teaching Fellows By School and Departments

*No graduate program. **School of Education Teaching Assistants include those in Audio-Visual Services. Sources: Office of the Academic Vice President; Dean of Graduate School of Arts and Sciences.

.

Average Compensation by Rank* AAUP Category I (9-Month Equivalent) 1984–1985

	All Combined Category	Church-Related
\$57,000	\$53,890	\$54,280
43,000	38,990	40,390
37,380	32,360	33,020
29,380	24,180	26,840
	43,000 37,380	43,000 38,990 37,380 32,360

*Includes salary and fringe benefits. Sources: Office of the Academic Vice President; Academe, March-April 1985.

Boston College Faculty Average Compensation by Rank*

Year	Professor	Associate	Assistant	Instructor
1976–77	\$29,800	\$23,300	\$18,900	\$16,300
1977-78	31,500	24,500	19,700	16,500
1978–79	34,100	26,000	20,700	15,900
1979-80	37,000	27,800	22,000	18,000
1980-81	40,700	30,500	24,500	19,400
1981-82	44,500	33,400	25,900	20,700
1982-83	50,900	37,900	. 30,100	23,600
198384	52,600	39,700	32,100	27,000
1984-85	57,000	43,000	37,380	29,380

*Includes salary and fringe benefits. Source: Office of the Academic Vice President

Students

٥

•



Full-Time Freshmen Enrollment

By Year and Sex

Fall	Men	Women	Total	
1976	1,041	1,091	2,132	
1977	1,028	1,177	2,205	
1978	901	1,176	2,077	
1979	856	1,186	2,042	
1980	927	1,244	2,171	
1981	796	1,148	1,944	
1982	946	1,242	2,188	
1983	981	1,357	2,338	
1984	1,030	1,276	2,306	
1985	984	1,393	2,377	

Source: Office of Undergraduate Admissions

Freshmen Enrollees

SAT Averages by Class

Class	Verbal	Mathematical	Total	
1980	511	550	1061	
1981	496	538	1034	
1982	509	544	1053	
1983	516	552	1068	
1984	512	555	1067	
1985	507	555	1062	
1986	506	549	1055	
1987	509	557	1066	
1988	519	567	1086	
1989	526	573	1099	

ł

Source: Office of Undergraduate Admissions

Freshmen Applications, Acceptances and Enrollment Full-Time

Fall	Applications	Acceptances	Acceptances % of Applications	Total Enroliment	Enrollment % of Acceptances	Enroliment % of Applications
1976	10,848	5,548	51	2,132	38	20
1977	11,336	5,479	48	2,205	40	19
1978	12,411	4,821	39	2,077	43	17
1979	12,505	4,514	36	2,042	45	16
1980	12,640	4,389	35	2,171	49	17
1981	12,748	4,227	33	1,944	46	15
1982	12,110	5,233	43	2,188	42	18
1983	12,414	4,890	39	2,338	48	19
1984	14,398	5,100	35	2,306	45	16
1985	16,163	4,938	31	2,377	48	15

Source: Office of Undergraduate Admissions

NOTE: Freshmen enrollments as reported herein are actual deposits received, on or before the deadline set by the Committee on Admissions, from students accepting the offer of admission extended by the University. Withdrawals may occur during the summer and the first two weeks in September. Acceptance and enrollment figures reported are based on deposits received as of August 15, 1985.

Class of 1989 Applications, Acceptances and Enrollees Geographic Distribution

State	Applications	Acceptances	Enrollees	State	Applications	Acceptances	Enrollees
Alabama	12	4	1	Nevada	11	2	0
Alaska	7	2	1	New Hampshire	329	74	34
Arizona	33	7	4	New Jersey	1,711	352	158
Arkansas	7	5	0	New Mexico	8	1	0
California	463	108	33	New York	2,591	635	259
Colorado	80	16	5	North Carolina	33	6	2
Connecticut	1,463	329	166	North Dakota	4	2	0
Delaware	36	12	6	Ohio	294	88	43
District of Columbia	52	18	9	Oklahoma	27	10	3
Florida	352	96	44	Oregon	16	9	1
Georgia	74	20	9	Pennsylvania	772	188	92
Hawaii	39	13	7	Puerto Rico	156	42	16
Idaho	7	4	1	Rhode Island	478	123	57
Illinois	388	88	44	South Carolina	14	4	2
Indiana	68	14	5	South Dakota	2	0	0
Iowa	17	10	5	Tennessee	52	17	7
Kansas	20	9	5	Texas	88	27	11
Kentucky	18	5	1	Utah	14	2	1
Louisiana	39	14	8	Vermont	92	25	11
Maine	221	56	32	Virgin Islands	6	2	0
Maryland	326	91	37	Virginia	182	46	15
Massachusetts	4,639	2,087	1,114	Washington	48	18	8
Michigan	178	28	10	West Virginia	16	5.	3
Minnesota	124	31	16	Wisconsin	92	23	10
Mississippi	6	1	0	Wyoming	2	0	0
Missouri	109	36	19	Foreign	320	119	54
Montana	8	5	. 3	-			
Nebraska	19	9	5	Total	16,163	4,938	2,377

Source: Office of Undergraduate Admissions

,

Fall*	Applications	Acceptances	Acceptances % of Applications	Total Enroliment	Enroliment % of Acceptances	Enroliment % of Applications
1981	1,840	581	32	341	59	19
1982	1,617	660	41	375	57	23
1983 ·	1,731	544	31	305	56	18
1984	1,953	491	25	306	62	16
1985	1,742	165	9	84	51	5

Undergraduate Transfer Student Applications, Acceptances and Enrollment Full-time

Source: Office of Undergraduate Admissions

Undergraduate Transfer Student Enrollment By Type of Previous Institution and Sex

Fall*	2-Year Public	2-Year Private	4-Year Public	4-Year Private	Total	Men	Women	Total
	Fublic	FIIVALO	FUDIC	FIIVALE	i Utal	Mell	women	Totai
1981	26	47	74	194	341	131	210	341
1982	28	30	71	246	375	130	245	375
1983	15	21	55	214	305	97	208	305
1984	25	22	55	204	306	112	194	306
1985	4	12	20	48	84	20	64	84

*Transfer enrollment typically increases 75-125 students second semester. Source: Office of Undergraduate Admissions

Graduate and	Undergraduate	Enrollment
T 11 I D .		

Full- and Part-time

		Undergraduate					
Year	F.T.*	P.T.	Total	F.T.	P.T.	Total	Total
<u>1976–7</u> 7	8,792	1,107	9,899	1,880	1,833	3,713	13,612
1977-78	9,066	1,221	10,287	1,837	1,844	3,681	13,968
<u>1978–79</u>	8,846	1,339	10,185	1,911	1,817	3,728	13,913
1979-80	8,842	1,480	10,322	1,845	1,810	3,655	13,977
1980-81	9,090	1,677	10,767	1,919	1,759	3,678	14,445
1981-82	8,980	1,667	10,647	1,921	1,598	3,519	14,166
1982-83	8,877	1,652	10,529	1,878	1,662	3,540	14,069
1983-84	8,928	1,576	10,504	1,796	1,759	3,555	14,059
198485	8,923	1,660	10,583	1,748	1,879	3,627	14,210
1985-86	9,015	1,617	10,632	1,799	2,045	3,844	14,476

.

*Includes full-time students in Evening College. Source: Registrar

Undergraduate Day and Evening and Graduate Enrollment

		Undergraduate		Graduate/	
Year	Day	Evening	Total	Professional	Total
1976–77	8,486	1,413	9,899	3,713	13,612
1977–78	8,705	1,582	10,287	3,681	13,968
1978–79	8,483	1,702	10,185	3,728	13,913
1979-80	8,474	1,848	10,322	3,655	13,977
1980-81	8,729	2,038	10,767	3,678	14,445
1981-82	8,589	2,058	10,647	3,519	14,166
1982-83	8,516	2,013	10,529	3,540	14,069
1983-84	8,628	1,876	10,504	3,555	14,059
1984-85	8,601	1,982	10,583	3,627	14,210
1985-86	8,691	1,941	10,632	3,844	14,476

Source: Registrar

NOTE: All enrollment statistics are as of the sixth week of the first semester. Enrollment figures fluctuate throughout the year as a result of withdrawals, transfers, and mid-year graduations.

Year	A&S	SOM	Education	Nursing	Evening	Total
1976–77	4,848	1,911	1,021	706	1,413	9,899
1977–78	5,013	2,010	926	756	1,582	10,287
1978–79	4,826	2,076	812	769	1,702	10,185
1979-80	4,839	2,159	753	723	1,848	10,322
1980-81	5,022	2,261	765	681	2,038	10,767
1981-82	5,024	2,191	728	646	2,058	10,647
198283	5,049	2,203	641	623	2,013	10,529
198384	5,172	2,240	628	588	1,876	10,504
1984-85	5,138	2,243	623	597	1,982	10,583
1985-86	5,281	2,198	671	541	1,941	10,632

Undergraduate Enrollment

Source: Registrar

Graduate Enrollment By School

Year	A&S*	SOM	Social Work	Law	Total
1976–77	2,255	446	258	754	
1977–78	2,187	493	243	758	3,681
1978–79	2,157	503	271	79 7	3,728
1979-80	2,129	489	252	785	3,655
1980-81	2,124	496	280	778	3,678
1981-82	1,915	483	329	792	3,519
198283	1,848	484	363	845	3,540
1983-84	1,854	513	358	830	3,555
1984-85	1,882	552	362	831	3,627
1985-86	2,095	580	376	793	3,844

*Includes Graduate Education and Nursing. Source: Registrar

Graduate Enrollment*

By Degree Program and Discipline, Full- and Part-Time

	1980	-81	1981-	-82	1982	-83	1983	-84	1984-85	
	Masters	Ph.D.	Masters	Ph.D.	Masters	Ph.D.	Masters	Ph.D.	Masters	Ph.D.
American Studies	21	1	10	1	9	1	8	1	20	1
A&S Unspecified	15	3	21	2	2	2	1	1	2	_
Biology	44	17	40	16	34	13	37	16	41	16
Chemistry	23	25	19	24	22	30	30	35	26	33
Classics	9	_	6		4	_	4		9	_
Economics	13	65	10	59	8	63	6	64	2	71
Education	795	471	642	439	612	444	618	443	677	447
English	76	20	63	24	49	23	52	23	70	26
French	29	12	18	10	20	11	19	10	11	8
Geology	16	_	12	-	11	_	14	-	11	_
Geology-Geophysics	30	-	29	-	39	-	56	_	54	-
Geophysics	6	-	5	-	5	_	2	-	1	_
Greek	_	_	1	_	_	-	-	-	_	_
History	34	25	29	30	28	29	35	27	32	30
Interdisciplinary	3	14	7	9	5	9	3	8	_	10
Italian	5	_	5	· _	6	-	5	_	3	1
Latin	3	_	4	-	3	_	3	-	_	_
Law	789	-	796	-	865	_	847	_	853	-
Management	588		583	-	599	_	613	_	664	_
Mathematics	13		10	<u> </u>	12	-	16	-	12	
Mathematics NSF	_	_	_	-	_	-	49	_	8	-
Nursing	123	_	124	_	90	_	83	-	100	_
Philosophy	40	45	35	50	32	48	37	51	38	56
Physics	8	23	5	23	6	21	6	25	5	25
Political Science	42	33	24	30	32	31	48	32	47	32
Psychology	2	41	3	34	3	26	2	19	1	13
Religious Education**	124	4	132	4	126	4	127	6	129	7
Russian	4	-	3	-	4	-	3	_	4	-
Slavic	3	_	3	_	2	_	3	-	2	-
Social Work	288	_	357		382	_	383	-	380	-
Sociology	40	48	38	54	29	51	27	58	25	65
Spanish	15	6	14	6	16	6	15	7	11	7
Theology	30	37	31	41	28	37	35	32	32	34
Total	3,231	890	3,079	856	3,083	849	3,187	858	3,270	882

*Figures include students who attended for just one semester, as well as those who attended a full year. **Previously included in "A&S Unspecified" and "Education." Source: Registrar

Undergraduate and Graduate Enrollment By Sex

	Underg	Undergraduate		Graduate Professional		otal	Total
Year	Men	Women	Men	Women	Men	Women	Enrollment
1976-77	4,695	5,204	1,867	1,846	6,562	7,050	13,612
1977–78	4,850	5,437	1,802	1,879	6,652	7,316	13,968
1978–79	4,625	5,560	1,783	1,945	6,408	7,505	13,913
1979-80	4,556	5,766	1,701	1,954	6,257	7,720	13,977
1980-81	4,603	6,164	1,642	2,036	6,245	8,200	14,445
1981-82	4,471	6,176	1,542	1,977	6,013	8,153	14,166
1982-83	4,397	6,132	1,540	2,000	5,937	8,132	14,069
1983-84	4,418	6,086	1,577	1,978	5,995	8,064	14,059
1984-85	4,515	6,068	1,559	2,068	6,074	8,136	14,210
198586	4,477	6,155	1,650	2,194	6,127	8,349	14,476

Source: Registrar

•

1

Full-Time Equivalent Enrollment*

		Undergraduate		Graduate/	
Year	Day	Evening	Total	Professional	Total
1976–77	8,486	675	9,161	2,491	11,652
1977–78	8,705	768	9,473	2,440	11,913
1978–79	8,483	809	9,292	2,516	11,808
1979-80	8,474	861	9,335	2,448	11,783
1980-81	8,729	920	[•] 9,649	2,505	12,154
1981-82	8,589	947	9,536	2,454	11,990
1982-83	8,500	928	9,428	2,432	11,860
1983-84	8,616	837	9,453	2,382	11,835
1984-85	8,579	897	9,476	2,374	11,850
1985-86	8,674	880	9,554	2,481	12,035

*Method of computation: three part-time students equal one full-time equivalent student. Source: Registrar

Summer Session Enrollment

Summer	Undergraduate	Graduate/ Professional*	Total	
1976	887	1,732	2,619	
1977	898	1,714	2,612	
1978	924	1,679	2,603	
1979	1,068	1,590	2,658	
1980	1,122	1,700	2,822	
1981	1,136	1,759	2,895	
1982	1,349	1,784	3,133	
1983	1,948	1,473	3,421	
1984	1,840	1,589	3,429	
1985	1,978	1,899	3,877	

*Includes students registered through the Institute of Religious Education, and the Graduate School of Management. Source: Summer Session Office

Ċ

Evening College Enrollment

	Fu	li-time	Pa	rt-Time	٩	Total	
Year	Men	Women	Men	Women	Men	Women	Total
Fall 1979–80	201	167	550	930	751	1,097	1,848
Spring 1979-80	173	133	449	761	622	894	1,516
Fall 1980-81	200	161	587	1,090	787	1,251	2,038
Spring 1980-81	154	142	494	788	648	930	1,578
Fall 1981-82	189	202	616	1,051	805	1,253	2,058
Spring 1981-82	153	164	480	843	633	1,007	1,640
Fall 1982-83	174	211	598	1,030	772	1,241	2,013
Spring 1982-83	118	184	537	839	655	1,023	1,678
Fall 1983-84	161	157	578	980	739	1,137	1,876
Spring 1983-84	155	147	550	804	705	951	1,656
Fall 1984-85	201	154	649	978	850	1,132	1,982
Spring 1984–85	169	160	535	835	704	995	1,699
Fall 1985-86	174	175	628	964	802	1,139	1,941

Source: Registrar

Geographic Distribution of Students*

		Undergraduate	Evening	Graduate A&S	Social Work	Graduate SOM	Law School	Total
Alaska - - - - - Arkanas - - - - - Arkanas - - - - - Colorado 19 - 2 - - 1 Colorado 19 - 2 - - 1 Colorado 19 - 2 - - 1 Concection 762 12 5 - - 7 Delaware 73 - 4 - - - 2 Ecorgia 16 1 5 - - 1 1 Georgia 16 1 1 2 - - 1 Idaho - - 2 - - 1 1 Iowa 72 - 1 - - 2 2 Idaho 1 1 2 2 - - 1 - Iowa 71 - 1	Alabama					_		5
Arkanssi -	Alaska		_	_	_	-	_	_
Arkanssi -			_	2	-	-	_	9
Colorado 19 - 2 - - 1 Connection 16 12 28 7 7 32 D.C. 17 - 5 - - 7 D.C. 17 - 5 - - 7 D.C. 17 1 5 - 1 1 Georgia 16 1 5 - - 2 Hwaii 13 - 1 - - 4 Idaho - - 2 - - 1 Indian 11 1 2 - - 1 Indian 11 - 5 - 1 2 Kansas 11 - - 5 - 1 2 Kansas 11 - - 1 2 4 3 Maryland 144 3 7 -<			-		_	_	_	_
Colorado 19 - 2 - - 1 Connection 162 12 28 7 7 32 D.C. 17 - 5 - - 7 D.C. 17 - 5 - - 7 D.C. 17 1 5 - - 7 Edware 23 - 4 1 1 - - 2 Finda 127 1 5 - 1 - 4 Idaho - - 2 - - 1 4 Idaina 11 1 2 - - 1 - Lowisina 15 - 5 - 1 2 4 Maryland 144 3 7 - 1 14 Maschusetts 39898** 1864 159 2 9 Misingan		101	2	16	1	4		141
$\begin{array}{c ccccccccccccccccccccccccccccccccccc$								22
$\begin{array}{cccccccccccccccccccccccccccccccccccc$			12		7	7		848
Delaware 29 - 4 - 1 1 1 - - - 1 1 1 - - - 1 1 1 1 - - - 1 1 1 1 1 - - - 1 1 1 1 1 - - - 1 1 - - - 1 1 - - - 1 - - - 1 - - - 1 - - - 1 - - 1 1 - - 1 1 -					_	-		29
Florida 127 1 5 - 1 1 Florida 16 1 5 - 4 Havai 15 - 4 Havai 172 - 4 Havai 172 - 5 - 1 Illinois 172 - 5 - 1 Illinois 172 - 1 Illinois 172 - 1 Illinois 172 - 1 Illinois 172 - 1 Kansa 11 - 5 - 1 Kansas 11 - 5 - 1 Louisian 15 - 1 Louisian 15 - 1 Maire 129 2 18 35 2 4 Maryland 144 3 7 - 1 Maschuset 3988** Illinois 3 7 - 1 Maschuset 3988* Michigan 65 - 6 - 3 Minesota 38 - 1 Minesota 38 - 1 Misouri 40 - 6 - 3 Montana 4 New Jamphine 146 13 8 Illinois 12 New Jamphine 146 - 3 New Jacobe New York 1029 16 54 9 9 82 New York 1029 16 54 New York 1029 17 New York 1029 106 74 New York 1029 107 New York 1020 107 New York 1020 107					-	_		27
$\begin{array}{cccccccccccccccccccccccccccccccccccc$			1		_	1		145
Hawain 13 - 1 - - - 4 Idaho - - 5 - 1 14 Indiana 11 1 2 - - 1 Indiana 11 1 2 - - 1 Iowa 7 - 2 - - 2 Kansas 11 - 5 - 1 - Kansas 11 - 5 - 1 - Maine 129 2 18 35 2 4 Maryland 144 3 7 - 1 14 Masschusetts 39898** 1864 1593 298 5000 464 8 Michigan 65 - 6 - 1 3 1 - - - - Misschusetts 3988** 18 15 8 10 12 13 New isschusetts New isschusetts 1 - - -	Georgia				-	_		24
Idaho - - 2 - - 1 Indiana 11 1 2 - - 1 Iowa 7 - 2 - - 2 Kansas 11 - 5 - 1 - Kentucky 2 - 1 - - 2 Maine 129 2 18 35 2 4 Maryland 144 3 7 - 1 14 Marskenbasets 3988** 1864 1593 298 500 464 8 Michigan 65 - 6 - 3 2 1 Missouri 40 - - - - - - New damshire 146 18 83 10 12 13 - New Hampshire 146 18 83 10 12 13 - - - - - - - - - - -			_		_	-		18
lilliois 172 - 5 - 1 14 lowa 11 1 2 - - 2 Kansay 11 - 5 - 1 - Kentucky 2 - 1 - - 2 Louisiana 15 - 5 - 1 2 Maryland 144 3 7 - 1 14 Masschusctus 3988*** 1864 1593 298 500 464 8 Michigan 65 - 6 - 3 2 2 Misschusctus 3988*** 10 - - - - - Misschusctus 38 - 1 - - - - - Misschusctus 38 - 1 - - - - - - - Misschusctus 3 3 2 2 1 - - - - - - - </td <td></td> <td></td> <td>_</td> <td></td> <td>-</td> <td>_</td> <td></td> <td>3</td>			_		-	_		3
	Illinois	172	_		_	1		192
lowa 7 - 2 - - 2 Kansas 11 - 5 - 1 - Kenucky 2 - 1 - - 2 Louisina 15 - 5 - 1 2 Maine 129 2 18 35 2 4 Maryland 144 3 7 - 1 14 Massachusetts 3988** 1864 1593 298 500 464 8 Mintesota 38 - 1 - 2 2 1 Mississippi 1 - - - - - - - Neississippi 1 -			1		_	_		15
Kansas 11 - 5 - 1 - Kentucky 2 - 1 - - 2 Louisiana 15 - 5 - 1 2 Maire 129 2 18 35 2 4 Massachusets 3988** 1864 1593 298 500 464 8 Michigan 65 - 6 - 3 2 4 Mississipi 1 - - - - - - Mississipi 1 - - - - - - - Missouri 40 - 6 - 1 3 -<			_		_	-		11
Kenucky 2 - 1 - - 2 Louisiana 15 - 5 - 1 2 Maine 129 2 18 35 2 4 Maryland 144 3 7 - 1 14 Massachusetts 3988** 1864 153 28 500 464 8 Michigan 65 - 6 - 3 2 1 1 - <t< td=""><td>Kansas</td><td></td><td>-</td><td></td><td>_</td><td>1</td><td></td><td>17</td></t<>	Kansas		-		_	1		17
Louisiana 15 - 5 - 1 2 Maine 129 2 18 35 2 4 Maryland 144 3 7 - 1 14 Massachusets 3988** 1864 1593 298 500 464 8 Michigan 65 - 6 6 9 3 2 Minesota 38 - 1 - 2 2 Missori 40 - 6 - 1 3 2 Mostana 4 - - - - - - - - New Jarsey 653 3 30 2 6 34 - <			-		-	_		5
Maine 129 2 18 35 2 4 Maryland 144 3 7 - 1 14 Masachusetts 3988*** 1864 1593 298 500 464 88 Michigan 65 - 6 - 3 2 Mississippi 1 - - - - - - Missouri 40 - 6 - 1 3 3 Montana 4 - - - - - - Newafampshire 146 13 83 10 12 13 New Jampshire 146 13 83 10 12 13 New Jersey 653 3 30 2 6 34 New York 1029 16 54 9 9 82 1 North Carolina 8 - 1 - - 1 Oregon 4 - - - 1 -			_	5	_	1		23
Maryland 144 3 7 - 1 14 Massachusetts 3988** 1864 1593 298 500 464 8 Michigan 65 - 6 - 3 2 Minnesota 38 - 1 - 2 2 Missispipi 1 - - - - - - Missouri 40 - 6 - 1 3 3 Montana 4 -<			2		35	2		190
Masschusetts 3988** 1864 1593 298 500 464 88 Michigan 65 - 6 - 3 2 Minnesota 38 - 1 - 2 2 Missispipi 1 - - - - - Missouri 40 - 6 - 1 3 Montana 4 - - - - - Nevada 3 - - - - - Nevada 3 - - - - - - New Maxico - - 3 - - - 1 - New Moxico - - - 1 - - - 1 - North Carolina 8 - 1 1 2 9 9 82 1 Oregon 4 - - - 1 - - - 1 - - 1							_	169
Michigan 65 - 6 - 3 2 Minnesota 38 - 1 - 2 2 Mississippi 1 - - - - - Mississippi 1 - - - - - Mississippi 40 - 6 - 1 3 Montana 4 - - - - - - Nebraska 12 - 1 -<					298	500		8707
Minesota 38 - 1 - 2 2 Missispipi 1 - - - - - Missouri 40 - 6 - 1 3 Montana 4 - - - - - Nebraska 12 - 1 - - - - Newdata 3 - - - - - - - New Hampshire 146 13 83 10 12 13 -			_					76
Mississippi 1 - - - - - - Mississippi 1 - 6 - 1 3 Montana 4 - - - - - Nebraska 12 - 1 - - 3 Newdampshire 146 13 83 10 12 13 New Hampshire 146 13 83 10 12 13 New Jersey 653 3 30 2 6 34 New Maxico - - 3 - - 1 New York 1029 16 54 9 9 82 1 North Carolina 8 - 1 -<			_		_			43
Misouri 40 - 6 - 1 3 Montana 4 - - - - - Nebraska 12 - 1 - - - - Nevada 3 - - - - - - - - New Jersey 653 3 30 2 6 34 New Jersey 653 3 30 2 6 34 New Vork 1029 16 54 9 9 82 1 North Carolina 8 - 1 - 1 - - North Dakota - <td></td> <td></td> <td>_</td> <td>_</td> <td>_</td> <td></td> <td></td> <td>1</td>			_	_	_			1
Montana 4 -<			_	6	_	1	3	50
Nebraska 12 - 1 - - 3 Nevada 3 -	Montana		_		_	_		4
Nevada 3 - - - - - - - New Hampshire 146 13 83 10 12 13 New Jersey 653 3 30 2 6 34 New Mexico - - 3 - - 1 New York 1029 16 54 9 9 82 1 North Carolina 8 - 1 - 1 - - Ohio 127 2 11 1 2 9 9 Oklahoma 4 -			-	1	_	_	3	16
New Hampshire 146 13 83 10 12 13 New Jersey 653 3 30 2 6 34 New Mexico - - 3 - - 1 New York 1029 16 54 9 9 82 1 North Carolina 8 - 1 - 1 - - - North Dakota - - - - - - - - - Ohio 127 2 11 1 2 9 0 <			_	_	_	-		3
New Jersey 653 3 30 2 6 34 New Mexico - - - 3 - - 1 New York 1029 16 54 9 9 82 1 North Carolina 8 - 1 - 1 - - North Dakota - - - - - - - - Ohio 127 2 11 1 2 9 0			13	83	10	12	13	277
New Mexico - - 3 - - 1 New York 1029 16 54 9 9 82 1 North Carolina 8 - 1 - 1 - - North Dakota - - - - - - - Ohio 127 2 11 1 2 9 9 Oklahoma 4 - - - - 1 - Oregon 4 - - - 1 - 9 Puerto Rico 64 1 6 - - 8 8 Rhode Island 285 11 58 8 4 23 23 South Carolina 3 - 1 - - 1 1 Tennessce 13 - 1 - - 2 2 1 Virginia 51 1 12 4 - 3 2 2 2 2 <td< td=""><td></td><td></td><td></td><td></td><td></td><td></td><td></td><td>728</td></td<>								728
New York 1029 16 54 9 9 82 1 North Carolina 8 - 1 - 1 - - North Dakota - - - - - - - - Ohio 127 2 11 1 2 9 0 0 Oregon 4 - - - - 1 - - Penrosylvania 281 5 18 - 3 15 - - 8 Rhode Island 285 11 58 8 4 23 - - 1 - - 8 - - 1 - - - 8 - - 1 - - - 8 -								4
North Carolina 8 - 1 - 1 - North Dakota - <td< td=""><td>New York</td><td>1029</td><td>16</td><td></td><td>9</td><td>9</td><td></td><td>1199</td></td<>	New York	1029	16		9	9		1199
North Dakota - 1 0 0 0 0 0 1 1 2 9 0 0 0 0 1 1 1 1 1 0 0 0 0 1 <th1< th=""> 1 1 <th1< th=""> <th< td=""><td>North Carolina</td><td></td><td></td><td></td><td></td><td></td><td></td><td>10</td></th<></th1<></th1<>	North Carolina							10
Oklahoma 4 - - - - 1 Oregon 4 - - - 1 - Pennsylvania 281 5 18 - 3 15 Puerto Rico 64 1 6 - - 8 Rhode Island 285 11 58 8 4 23 South Carolina 3 - 1 - - 1 Tennessee 13 - 1 - - 1 Texas 29 1 6 - - - Virginia 51 1 12 4 - 3 Virginia 51 1 12 4 - 3 Virginia 51 1 12 4 - 3 Virginia 51 1 12 4 - - Washington 18 - 2 - 1 3 West Virginia 3 - 2 -	North Dakota	_	-		_	_	_	_
Oklahoma 4 - - - - 1 Oregon 4 - - - 1 - Pennsylvania 281 5 18 - 3 15 Puerto Rico 64 1 6 - - 8 Rhode Island 285 11 58 8 4 23 South Carolina 3 - 1 - - 1 Tennessee 13 - 1 - - 1 Texas 29 1 6 - - - Virginia 51 1 12 4 - 3 Virginia 51 1 12 4 - 3 Virgin Islands 2 - - - - - West Virginia 3 - 2 - - - - West Virginia 3 - 2 - 1 3 - - - - <td< td=""><td>Ohio</td><td>127</td><td>2</td><td>11</td><td>1</td><td>2</td><td>9</td><td>152</td></td<>	Ohio	127	2	11	1	2	9	152
$\begin{array}{c ccccccccccccccccccccccccccccccccccc$	Oklahoma	4	-	_	_			5
Pensylvania281518-315Puerto Rico64168Rhode Island28511588423South Carolina3-11South Dakota1-21Tennessee13-11Texas29162Utah32Vermont34-6-22Virginia511124-3Virgin Islands2West Virginia3-2Wisconsin401611WyomingForeign161171-146	Oregon	4	-	_	_	1	-	5
Puerto Rico 64 1 6 $ 8$ Rhode Island 285 11 58 8 4 23 South Carolina 3 $ 1$ $ 1$ South Dakota 1 $ 2$ $ 1$ Tennessee 13 $ 1$ $ 1$ Texas 29 1 6 $ 2$ Utah 3 $ 2$ 2 Virginia 51 1 12 4 $ 3$ Virgin Islands 2 $ -$ Washington 18 $ 2$ $ -$ Wisconsin 40 1 6 1 1 $ -$ Wyoming $ -$ Foreign 161		281	5	18	_	3	15	322
Rhode Island 285 11 58 8 4 23 South Carolina 3 - 1 - - 1 South Dakota 1 - 2 - - 1 Tennessee 13 - 1 - - 1 Texas 29 1 6 - - 2 Utah 3 - - - - - Vermont 34 - 6 - 2 2 Virginia 51 1 12 4 - 3 Virgin Islands 2 - - - - Washington 18 - 2 - - - Wisconsin 40 1 6 1 1 - - - Wyoming - - - - - - - - Foreign 161 1 1 1 - - - -			1		_	-		79
South Carolina 3 - 1 - - 1 South Dakota 1 - 2 - - 1 Tennessee 13 - 1 - - 1 Texas 29 1 6 - - 2 Utah 3 - - - - 2 Vermont 34 - 6 - 2 2 Virginia 51 1 12 4 - 3 Virgin Islands 2 - - - - - Washington 18 - 2 - - - - Wisconsin 40 1 6 1 1 - - - Wyoming - - - - - - - - Foreign 161 1 71 - 14 6					8	4		389
South Dakota1-21Tennessee13-11Texas29162Utah3Vermont34-6-22Virginia511124-3Virgin Islands2Washington18-2-13West Virginia3-2Wisconsin401611-Foreign161171-146			_	1	-	-	1	5
Tennessee13-11Texas29162Utah3Vermont34-6-22Virginia511124-3Virgin Islands2Washington18-2-13West Virginia3-2Wisconsin401611-WyomingForeign161171-146			-	2	-	_	1	4
Texas 29 1 6 - - 2 Utah 3 - - - - - - Vermont 34 - 6 - 2 2 Virginia 51 1 12 4 - 3 Virgin Islands 2 - - - - Washington 18 - 2 - 1 3 West Virginia 3 - 2 - - - Wisconsin 40 1 6 1 1 - - Foreign 161 1 71 - 14 6 -			-		_	_		15
Utah 3 - - - - - Vermont 34 - 6 - 2 2 Virginia 51 1 12 4 - 3 Virgin Islands 2 - - - - Washington 18 - 2 - 1 3 West Virginia 3 - 2 - - Wisconsin 40 1 6 1 1 - Wyoming - - - - - - Foreign 161 1 71 - 14 6			1	=	_	-		38
Vermont 34 - 6 - 2 2 Virginia 51 1 12 4 - 3 Virgin Islands 2 - - - - Washington 18 - 2 - 1 3 West Virginia 3 - 2 - - - Wisconsin 40 1 6 1 1 - Wyoming - - - - - - Foreign 161 1 71 - 14 6			_	_	_	-		3
Virginia 51 1 12 4 - 3 Virgin Islands 2 - - - - - Washington 18 - 2 - 1 3 West Virginia 3 - 2 - - - Wisconsin 40 1 6 1 1 - Wyoming - - - - - Foreign 161 1 71 - 14 6			_	6	-	2		44
Virgin Islands 2 - - - - - Washington 18 - 2 - 1 3 West Virginia 3 - 2 - - - Wisconsin 40 1 6 1 1 - Wyoming - - - - - - Foreign 161 1 71 - 14 6			1		4	-		71
Washington 18 - 2 - 1 3 West Virginia 3 - 2 - - - Wisconsin 40 1 6 1 1 - Wyoming - - - - - - Foreign 161 1 71 - 14 6	Virgin Islands		-		-	-		2
West Virginia 3 - 2 - <	Washington		_		_	1		24
Wisconsin 40 1 6 1 1 - Wyoming -	West Virginia		_		<u> </u>	-	_	5
Wyoming _ </td <td></td> <td></td> <td>1</td> <td></td> <td>1</td> <td>1</td> <td>-</td> <td>49</td>			1		1	1	-	49
Foreign <u>161</u> <u>1</u> <u>71</u> <u>- 14</u> <u>6</u>		-	-	<u> </u>	-	-	-	-
		161	1	71	_	14	6	253
Tetel 0603 1041 000F 050 FOO 500 50	Total	8691	<u></u>	2095	376	580	793	14476

*Figures are based on the state which the student lists as a permanent address, which may not necessarily reflect the true "home" state or country. **Within Massachusetts, 1701 undergraduate students (approximately 43%) are from the Greater Boston Area surrounding the University (defined by a zip code beginning with 021).

Source: Registrar

International Student and Scholar Statistics By School, 1984–1985

Total	361
Faculty and Postdoctoral Research Scholars	_27
Practical Training (Field Work)	11
Sub-total	323
Law School	2
Graduate School of Management	25
Graduate School of Social Work	3
Graduate School of Arts & Sciences	118
School of Nursing	2
School of Education	8
School of Management.	76
College of Arts & Sciences	89

Source: Office of Student Programs & Resources

International Student and Scholar Statistics By Class or Program, 1984–1985

Freshmen	46
Sophomores	33
Juniors	. 52
Seniors	44
Total Undergraduate	175
Graduate/Professional:	
Masters	74
Ph.D	69
J.D.	2
Special Programs	3
Total Graduate/Professional	148
Practical Training	11
Faculty and Research Scholars	27
Total	361

Source: Office of Student Programs & Resources

International Student and Scholar Statistics

By Sex and Program

7 0			
Program	Men	Women	Total
Undergraduate	105	70	175
Graduate	82	66	148
Practical Training	3	8	11
Faculty and Research Scholars	23	4	_27
Total	213	148	361

.

Source: Office of Student Programs & Resources

International Students by Country Undergraduate and Graduate, 1984–1985

Antigua	1	Korea	10
Argentina	4	Kuwait	1
Australia	11	Lebanon	6
Bahrain	1	Libya	1
Bangladesh	2.	Malaysia	1
Bermuda	`3	Mexico	4
Bolivia	2	Могоссо	4
Brazil	2	Netherlands	9
Canada	13	New Zealand	2
Chile	1	Nicaragua	2
Colombia	10	Nigeria	4
Costa Rica	2	Panama	10
Cyprus	4	People's Republic of China	10
Dominican Republic	3	Peru	6
Ecuador	6	Philippines	10
Egypt	3	Poland	1
El Salvador	5	Portugal	2
France	10	Republic of China (Taiwan)	6
West Germany	2	South Africa	1
Greece	7	Spain	8
Guatemala	1	Sweden	1
Guyana	1	Switzerland	1
Haiti	1	Syria	1
Hong Kong	9	Thailand	7
Iceland	1	Trinidad & Tobago	2
India	14	Turkey	6
Indonesia	2	United Arab Emirates	1
Iran	12	United Kingdom	5
Ireland	14	Venezuela	20
Italy	15	Yugoslavia	1
Jamaica	3	Zimbabwe	2
Japan	10	Total	323
Jordan	3		
		Countries Represented	64

.

Source: Office of Student Programs and Resources

/

Undergraduate and Graduate Minority Enrollment

		1982-83			1983-84			1984-85			1985-86	
	Men	Women	Total	Men	Women	Total	Men	Women	Total	Men	Women	Total
Undergraduate												
Black	86	112	198	75	115	190	91	107	198	96	123	219
American Indian	2	5	7	2	5	7	6	9	15	8	10	18
Oriental	113	172	285	111	180	291	111	193	304	125	205	330
Hispanic	138	188	326	140	203	343	145	211	356	145	226	371
Other	87	107	194	75	93	168	69	73	142	50	<u>67</u>	117
Total	426	584	1,010	403	596	999	422	593	1,015	424	631	1,055
Graduate												
Black	44	51	95	37	46	83	35	45	80	31	57	88
American Indian	2	3	5	3	5	8	2	4	6	4	7	11
Oriental	44	44	88	46	48	94	52	55	107	54	60	114
Hispanic	37	40	77	32	37	69	36	41	77	49	48	97
Other	33	45		37	44	81	37	46	83	44	39	83
Total	161	183	344	155	180	335	162	191	353	182	211	393
Total Graduate and Undergraduate	587	767	1,354	558	776	1,334	584	784	1,368	606	842	1,448

Source: Registrar

Veterans Enrolled at Boston College 1985-1986

School	Men	Women	Full- Tìme	Part- Time	Total
Arts and Sciences	6	0	5	1	6
Education	0	0	0	0	0
Evening College	11	2	4	9	13
Nursing	0	0	0	0	0
Management	3	0	2	1	3
Graduate School of A&S	12	0	9	3	12
Graduate SOM	6	0	2	4	6
Law School	7	0	7	0	7
Social Work	1	0	_1	_0	_1
Total	46	2	30	18	48

Source: Registrar

Undergraduate Degrees Conferred* By Degree and Number of Majors

	1980-81	1981-82	1982-83	1983-84	198485
Arts and Sciences	-				
A.B.					
Single Major	717	792	816	912	782
Double Major	259	233	212	222	208
Triple Major	1	_	1	1	1
	977	1,025	1,029	1,135	991
B.S.					
Single Major	140	168	175	170	152
Double Major	50	37	32	37	19
Triple Major	1	_	-		-
	191	205	207	207	171
Total A&S	1,168	1,230	1,236	1,342	1,162
School of Education-A.B.	~		······		
Single Major	194	170	154	120	141
Double Major	9	29	17	16	10
Triple Major	_		-		
	203	199	171	136	151
School of Management-B.S.			<u> </u>	· · · · · ·	
Single Major	444	440	410	391	464
Double Major	112	107	130	135	123
Triple Major	_	2	1	.1	
	556	549	541	527	587
School of Nursing-B.S.	177	178	186	142	155
Subtotal-Undergraduate Degrees	2,104	2,156	2,134	2,147	2,055
Evening College					
A.B.	97	109	123	126	129
B.S.		<u> </u>			
	97	109	123	126	129
Total Undergraduate Degrees Conferred	2,201	2,265	2,257	2,273	2,184

*September-January-May Source: Registrar

ſ

Undergraduate Degrees Conferred By Major*

	1980-81	1981-82	198283	1983-84	1984-85
Accounting	191	162	178	179	132
American Studies	1	_	1	-	_
Art History	1	17	7	12	8
Biochemistry	-	_	_		1
Biology	144	149	154	161	123
Chemistry	32	36	31	26	29
Classics	1	2	2	3	1
Computer Science	69	73	96	111	161
Early Childhood Education	_	_	7	10	7
Early Childhood & Special Education	-	_	-	7	4
Early Childhood Special Needs	-	-	10	-	_
Economics	204	203	162	208	224
Elementary Education	51	59	35	26	31
English	182	186	205	212	162
Finance	53	109	97	115	108
French	10	15	16	18	15
General Management	31	17	23	21	_
Geology	8	4	13	11	11
Geophysics	4	4	3	2	3
German	3	3	2	3	1
History	78	89	54	87	77
Human Development	26	49	49	48	46
Independent	1	-	15	3	3
Italian	2	_	1	2	1
Linguistics	2	3	3	<u> </u>	1
Management	-	-	-	_	16
Marketing	184	151	132	122	182
Mathematics	48	70	84	66	45
Nursing	177	178	186	142	155
Operations Management	1	4	3		155
Organizational Studies/Human Resources Management	5	11	13	7	13
Philosophy	48	41	28	43	24
Physics	-10	12	20		4
Political Science	132	124	165	151	133
Psychology	106	124	105	116	110
	4	124	6	7	110
Romance Languages Russian	3	15	4	4	-
Secondary Education	28	10	5	13	- 15
Severe Special Needs	20	10	5	6	6
Severe Special Needs Slavic Studies	1	2	5		0
	1 80	63	49	20	27
Sociology			48	39	
Spanish	8	10	18	15	13
Special Education/Alternative Environments	11	7	11	3	
Special Education/Elementary Education**	81	72	49	23	42
Speech Communication	64	63	95	91	106
Speech Theater	2	7	1	4	10
Studio Art Theology	19	8	10	9	10
	5	4	2	14	6
Total***	2,104	2,156	$\frac{-}{2,134}$	2,147	2,057

*Double and Triple majors counted by first major. **Elementary Education majors with concentration in Special Education. ***Evening College majors are not included in this total. Source: Registrar

Undergraduate Degrees Conferred By School and by Major

			1	983					11	984					1	985 _		
	A.&	<u>s.</u> B.S.	Ed. A.B.	SOM B.S.	Nurs. B.S.	Total	A.&	S. B.S.	Ed. A.B.	SOM B.S.	Nurs. B.S.	Total	A.& A.B.	S. B.S.	Ed. A.B.	SOM B.S.	Nurs. B.S.	Total
Accounting	-	_		178	-	178		-	_	179	_	179		_	-	132		132
American Studies	1	-	-	-	-	1	-	_	-	-	-	-	-	-	-	-	-	-
Art History	7	-	-	-	-	7	12	-	-	-	-	12	8		-	-	-	8
Biochemistry	_	-	-	_	_	-		-	_	-		-	_	1	_	-	_	1
Biology	-	154	-	-	-	154	-	161	-	-	-	161	-	123	-	-	-	123
Chemistry	-	31	-	-	-	31	-	26	-		-	26		29	-	-	-	29
Classics	2	_		_	-	2	3	-	_	_	_	3	1	_	_	_	-	1
Computer Science	9	-	-	87	-	96	34	-	-	77	~	111	34	-	-	127	-	161
Early Childhood Education	-	-	7	-		7		-	10	<u> </u>	-	10	-		7	-	-	7
Early Childhood &					_													
Special Education	-	-	-	-	-	-	-		7	-	-	7	-	-	4	-	-	4
Early Childhood Special Needs	-	-	10	_	-	10	-	-	-	_	-	-	-	-	-	-	-	
Economics	154			8		162	202		-	6		208	210		-	14		224
Elementary Education	-	-	35	-	-	35	-	-	26	-	-	26	-	-	31	-	-	31
English	205	-	-	-	-	205	212	-	-		-	212	162	-	-	-	-	162
Finance		_		97	-	97		_	-	115		115	-		-	108	-	108
French	16	-	-	-	-	16	18	-	-	-	-	18	15	-	-	-	-	15
General Management	-	-	-	23	-	23	-	-	-	21	-	21	-	-	-	-	-	-
Geology	-	13		-	-	13	-	11				11	-			-	-	11
Geophysics	-	3	-	_	-	3	-	2	-	-	-	2	_	3	-	-	-	3
German	2	-	-	-	-	2	3	-	-	-	-	3	1	-	-	-	-	1
History	54	-	-	-	_	54	87	-	-	-		87	77		-	-		77
Human Development	_	-	49	_	_	49	-	_	48	-	_	48	_	_	46	_	-	46
Independent	1	6	-		-	1	3	-	-	-	-	3	3	-	-	-	-	3
Italian	1	-	-	-	-	1	2	-	-	-	-	2	1		-	_	-	1
Linguistics	3	_	_		_	3		-	-	-	_	-	1	_	-		-	1
Management	-	-	-	-	-	-	-	-	-	-	-	-	-	-	-	16	-	16
Marketing	-	-	-	132	-	132	-	-	-	122	_	122	-	-	-	182	-	182
Mathematics	84	_			_	84	66	-	_	_	_	66	45	_	-		-	45
Nursing	_	_	-	_	186	186	_	-	_	_	142	142	-	_	-	_	155	155
Operations Management	-	-	-	3	-	3	-	-	-	-	-	-	_	-	-	-	-	-
Organizational Studies/Human																		
Resources Management	-	-	-	13	-	13	-	-	-	7	-	7	-	-	-	13	-	13
Philosophy	28	-	-	-	-	28	43	-	-	-	-	43	24	-	-	-	-	24
Physics	1	6			-	7		7	**		-	7		4	-		-	4
Political Science	165	-	-	-	-	165	151	-	-	-	-	151	133	-	-	-	-	133
Psychology	112	-	-	-	-	112	116	-		-	-	116	110	-	-	-	-	110
Romance Languages	6	-	-			6	7	-	-		-	7	l		-		-	1
Russian	4	_	_	_	_	4	4	-	_	-	_	4	-	-	-	_	_	-
Secondary Education	-	-	5	-	-	5	-	-	13	-	-	13	-	-	15	-	-	15
Severe Special Needs	-	-	5	-	-	5	-	-	6	-	-	6	-	_	6	-	-	6
Slavic Studies	_	_	_	_	-		-	_	_	_	-	-	_		_	_	_	_
Sociology	48	_	_	_	-	48	39	-	_	_	_	39	27	-	_	-	-	27
Spanish	18	-	-	-	-	18	15	-	-	-	-	15	13		-	-	-	13
Special Education/Alternative Environments			11			11			3									
Special Education/Elementary	-	-	11	-	-	11	-	-	5	-	-	3		-	-	-	-	
Education	-	_	49	_	-	49	_	-	23	_	_	23	-	_	42	_	-	42
Speech Communication	95	_	-	_	-	95	91	-		-	_	91	106	_	-	-	-	106
						1						4	1					
Speech Theater Studio Art	1 10	_	-	-	_	10	4 9	_	_	-	_	4 9	10	-	-	_	-	10
Theology	2	_	_	_	_	2	9 14	_	_	-	_	9 14	6	-	_	_	_	6
Total*	1,029	207	171	541	186	2,134	1,135	207	136	527	142	2,147	989	171	151	592	155	2,058

*Evening College majors are not included in this total. Source: Registrar

Undergraduate and Graduate Degrees Conferred* By Degree and by Sex

		1981-82			_198283			1983-84			1984-85	
	Men	Women	Total									
Undergraduate												
College of Arts & Sciences												
A.B.	466	559	1,025	443	586	1,029	505	630	1,135	423	568	99 1
B.S.	120	85	205	117	90	207	130	77	207	87	84	171
Total Arts & Sciences	586	644	1,230	560	676	1,236	635	707	1,342	510	652	1,162
School of Education-A.B.	24	175	199	6	165	171	17	119	136	14	137	151
School of Nursing-B.S.	2	176	178	3	183	186	4	138	142	5	150	155
School of Management-B.S.	330	219	549	281	260	541	268	259	527	308	281	589
Subtotal Undergraduate	942	1,214	2,156	850	1,284	2,134	924	1,223	2,147	837	1,220	2,053
Evening College A.B.	59	50	109	43	80	123	45	81	126	50	79	129
Total Undergraduate											-	
Degrees Conferred	1,001	1,264	2,265	893	1,364	2,257	969	1,304	2,273	887	1,299	2,186
Graduate												
Ph.D.	40	28	68	31	37	68	50	36	86	31	43	74
D.Ed.	9	3	12	9	5	14	3	4	7	5	-	5
M.A.	73	123	196	59	128	187	58	103	161	58	127	185
M.S.	12	101	113	18	87	105	15	83	98	22	63	85
M.Ed.	44	163	207	36	112	148	18	82	100	34	87	12
M.A.T.	2	4	6	2	2	4	1	4	5	3	4	1
M.S.T.	1	3	4	-	-	-	2	1	3	-	1	1
J.D.	154	93	247	153	105	258	132	129	261	164	137	301
M.B.A.	95	42	137	75	62	137	78	62	140	107	65	172
M.S.P.	-	-	-	-	-	-	-	-	-	22	80	105
M.S.W.	24	78	102	22	121	143	19	110	129	2	-	4
C.A.E.S	8	25	33	8	17	25	4	10	14	6	14	20
Total Graduate Degrees												
Conferred	462	663	1,125	413	676	1,089	380	624	1,004	454	621	1,075
Total Undergraduate and Graduate Degrees	1,463	1,927	3,390	1,306	2,040	3,346	1,349	1,928	3,277	1,341	1,920	3,26 1

.

*September-January-May Source: Registrar

Undergraduate and Graduate Financial Aid, 1980–1985

Thousands of Dollars

	1980-81	1981-82	1982-83	1983-84	1984-85
Type of Aid — Undergraduate					
University Scholarships and Grants ¹	\$ 4,982	\$ 6,262	\$ 7,694	\$ 9,715	\$10,863
State Scholarships ²	1,158	1,287	1,331	1,712	2,326
Pell Grants ³	2,252	1,758	1,745	1,591	1,326
Supplemental Educational Opportunity Grants ⁴	1,002	·1,001	810	998	1,229
Work-Study	1,944	1,771	2,286	1,816	1,638
National Direct Student Loans ⁵	2,638	2,336	2,510	2,501	2.399
Undergraduate Total ⁶	\$13,976	\$14,415	\$16,376	\$18,333	\$19,781
Type of Aid — Graduate					
Work-Study	292	215	385	320	481
National Direct Student Loans ⁵	579	421	487	573	596
Total Undergraduate and Graduate	\$14,847	\$15,051	\$17,248	\$19,226	\$20,858

Number of Awards

	1980-81	1981-82	1982-83	1983-84	1984-85
Type of Aid — Undergraduate					
University Scholarships and Grants ¹	3,807	4,275	4,695	4,504	4,206
State Scholarships ²	1,587	1,746	1,751	1,860	2,054
Pell Grants ³	2,241	1,935	1,633	1,374	1,098
Supplemental Educational Opportunity Grants ⁴	1,248	1,462	1,833	1,513	1,405
Work-Study	1,730	1,518	1,557	2,004	2,663
National Direct Student Loans ⁵	2,932	3,154	2,180	2,778	2,522
Undergraduate Total ⁶	13,545	14,090	13,649	14,033	13,948
Type of Aid — Graduate		-		-	
Work-Study	236	186	242	379	505
National Direct Student Loans ⁵	326	284	375	412	417
Total Undergraduate and Graduate	14,107	14,560	14,266	14,824	14,870

¹This statistic includes regular university scholarships and grants (through the operating budget), faculty kin tuition remission, minority scholarships, athletic grants, Jesuit Reduction, Alumni Association Scholarships, and endowed monies for scholarships.

*State scholarship funds to students from Massachusetts, Vermont, Connecticut, New Jersey, Pennsylvania, Rhode Island, Maryland, Maine, New Hampshire.

³Students who are enrolled at least half-time in an undergraduate degree program are eligible to apply for these grants. Formerly Basic Educational Opportunity Grants, Pell Grants are awarded to students with need, and eligibility is determined directly by the Federal Government. ⁴Available to students enrolled at least half-time in an undergraduate degree program. These grants are awarded to students with exceptional need and are termed "last resort."

⁵Available to undergraduates and graduates enrolled at least half-time. These loan funds are obtained by Federal Government contributions, Boston College contributions and collections of previous loans awarded. The loans have up to a 10-year repayment period with an interest rate of 5% per year on the unpaid balance.

"This is a duplicated total since some students receive more than one type of aid.

NOTE: In an effort to minimize statistical detail, the above data does not include Boston College graduate student assistance (approximately \$2,967,263 in 1984-85), administered by the various schools and departments. Also excluded are the Nursing and Loan Programs (\$95,500 in 1984-85), a variety of government fellowships or scholarships from fraternal organizations and clubs (\$1,002,957 in 1984-85), and Higher Education Loans processed by the Financial Aid Office and disbursed by banks (\$14,455,271 in 1984-85), all of which are open to both undergraduate and graduate students. (In addition to these programs, the Student Employment Office placed 3,559 students in summer and term jobs both on and off campus, and the university processed parental loans totaling \$3,369,863 from banks and the Massachusetts College Student Loan Authority.)

Health Services Number of Students Served

	1980-81	1981-82	1982-83	1983-84	1984-85
Grand Totals					
Total Visits to M.D.	19,868	20,048	19,506	19,840	17,474
Total Visits to Nurse Practitioner	1,648	1,992	1,889	2,596	4,980
Total Visits to R.N.	7,599	7,686	7,594	7,693	7,182
Total Visits to Non-Professionals for First Aid	-	_	417	652	· 601
Total Visits to Nutritionist	_	_	_	-	100
Total Visits to Physical Therapist					1,442
Total	29,115	29,726	29,406	30,781	31,779
Infirmary*					
Admissions:					
Men	276	289	283	273	266
Women	428	378	389	424	350
Total	704	667	672	697	616
Total Patient Days	1,520	1,592	1,576	1,542	1,373
Average Daily Census	7.0	7.3	7.3	7.2	6.3
Average Length of Stay (days)	2.2	2.4	2.3	2.2	2.2
Number of Days in Full Operation	217.5	217	216	215	216

*Included in Grand Totals Source: Health Services Office

University Counseling Services Number of Students, Faculty-Staff Served*

School	1980-81	1981-82	1982-83	1983-84	1984-85
Arts and Sciences	1,077	1,120 .	1,150	. 1,111	1,067
Education	164	153	126	112	136
Evening College	27	17	32	26	41
Nursing	153	156	139	139	155
Management	366	350	274	367	349
Total Undergraduate	1,787	1,796	1,721	1,755	1,748
Graduate School of Arts & Sciences	58	49	55	57	107
Graduate School of Management	11	16	24	13	14
Law School	99	128	125	131	137
Social Work	18	21	14	26	38
Total Graduate/Professional	186	214	218	227	296
Faculty-Staff	44	52	37	54	59
Total served	2,017	2,062	1,976	2,036	2,103


Counseling Services Provided Undergraduate and Graduate Students*

Academic	%	Vocational	%	Psychological	%	Total	%
295	14	126	6	1682	80	2103	100

*Includes students served by the College Mental Health Center of Boston Source: University Counseling Services

Alumi

.



Boston College Alumni Clubs

Albany Arizona Atlanta **Buffalo** Cape Cod Central New York Chicago Cincinnati Cleveland Dallas Denver Detroit Fairfield County Florida Hartford Houston Long Island Los Angeles Maine Merrimack Valley Metropolitan New York **Mid-Hudson** Minnesota New Hampshire New Haven New Jersey North Shore Northern California (San Francisco) Philadelphia Pittsburgh Rhode Island Rochester San Diego St. Louis Washington, D.C. Western Massachusetts Wisconsin Worcester

Source: Alumni Association

Alumni Association Board of Directors

With Committee Assignments 1985–1986

Hon. Sheila E. McGovern, '57, Law '60 President

Richard T. Horan, '53 Vice President/President Elect Awards, Social Activities

Marie J. Kelleher, '55 Treasurer, Continuing Education

Patricia McNabb Evans, '74 Secretary, Classes, Social Activities

Kevin M. Bannon, '76 Career Planning & Placement

Carol Capobianco Barry, '71, MBA '81 MBA Alumni Liaison

Paul F. Branca, '69, MBA '76 Nominations

Karen M. Campbell, '80 AHANA Council Liaison

Rev. Richard F. Cronin, OSB, MA '67 Admissions

John E. Doherty, M.D., '49 Nominations

Eric D. Duncanson, '79 AHANA Council Liaison

Martin D. Gavin, '69, MBA '74 Nominations

Cheryl D. Gray, '81 AHANA Council Liaison

Michele Griffin, '76 Awards Committee

Kathleen D. Hegenbart, NC '67 Newton College, Women's Resource

Faith Brouillard-Hughes, NC '67 Newton College Alumni Liaison

Owen M. Kilcommins, EC '67 Evening College Alumni Liaison

Elaine M. Moriarty, Esq., Law '73 Law School Alumni Liaison John J. O'Connell, D.D.S., '55 Annual Fund

Ann R. O'Meara, '59, SW '66 Social Work

Hon. George A. O'Toole, Jr., '69 Alumni Continuing Learning

Christopher J. Toomey, '78 Clubs

Ann G. Wallace, '80 Clubs

Hon. Joseph P. Warner, '58 Law '61 Nominations, Physical Facilities

Boston College Alumni Association

1985 Awards Ceremony

The William V. McKenney Award Daniel G. Holland, Esq., '35, Law '44

Awards of Excellence

Arts and Humanities Dr. Thomas H. O'Connor, '49, MA '50 Commerce Alexandra Armstrong, NC '60 Education Dr. James D. Turley, '57 Public Service Hon. William M. Bulger, '58, Law '61 Religion Sr. Pamela Ann Best, F.M.M. '71 Science Dr. Peter B. Dervan, '67

Young Alumni Achievement Award Leon P. Stamps, '75

Alumni **Comparative Regional Analysis** Fall 1985

Massachusetts

Postal Areas 01701-02009	10,986
02101-02215	22,210
Outside Metropolitan Boston	12,735
Total Massachusetts Alumni	45,931
New England	
Connecticut	4,490
Maine	964
New Hampshire	1902
Rhode Island	1900
Vermont	375
Total New England Outside Massachusetts	9631
Massachusetts	45,931
Total New England	55,562
Total Outside New England	30,654
Total Alumni	86,216

Source: Information Services, University Relations

Alumni **Geographic Analysis by State** Fall 1985

Alabama	81	Nevada	37
Alaska	58	New Hampshire	1902
Arizona	247	New Jersey	3056
Arkansas	26	New Mexico	83
California*	2512	New York*	6476
Colorado	334	North Carolina	295
Connecticut	4490	North Dakota	12
Delaware	119	Ohio	839
District of Columbia	571	Oklahoma	84
Florida	1338	Oregon	103
Georgia	341	Pennsylvania	1460
Guam	3	Puerto Rico	199
Hawaii	115	Rhode Island	1900
Idaho	25	South Carolina	98
Illinois	1103	South Dakota	17
Indiana	169	Tennessee	135
Iowa	73	Texas	741
Kansas	75	Utah	40
Kentucky	113	Vermont	375
Louisiana	163	Virgin Islands	30
Maine	964	Virginia	1346
Maryland	1370	Washington*	246
Massachusetts	45,931	West Virginia	33
Michigan	482	Wisconsin	234
Minnesota	249	Wyoming	20
Mississippi	24	Total U.S.	81,073
Missouri	243	Foreign Nations	1176
Montana	32	Other	3967
Nebraska	61	Total Alumni	86,216

*California, New York and Washington include APO addresses.
NOTE: Also included are individuals who attended Boston College for at least one year without graduating. These alumni are referred to as "EX Alumni" (see pages 46–49). Double- and triple-degreed alumni are counted by their primary (or first-received) degree only.
Source: Information Services, University Relations

Living Alumni By Primary School, Sex and Class, Fall 1985

Class	A.6.S.	Ed.	S.O.M.	S.O.N.	Evening College	Newton College	Grad. A.&S.	Grad. S.O.M.	Social Work	Law	Weston Theo.	EX Alumni	Total	Women	Men	Total	Class
1900	-	_		_	_	_	_	_	_	_	_	2	2	1	1	2	1900
1901	-	-	-	-	-	-	-	-	-	-	-	-	-	-	-	-	1901
1902	1	-	-	-	-	-	-	-	-	-	-	-	1	1	-	1	1902
1903			-	-				-	-	-	-	L	1	-	1	1	1903
1904	-	-	· –	-	_	-	-	-	-	-	-	-	-	-	-	-	1904
1905	-	-	-	-	-	-	-	-	-	-	-	-	-	-	-	-	1905
1906	-	-	-	-	-	-	-	-	-	-	-	-	-	-	-	-	1906
1907			-	-	-		-	-	-	-	-	-	-	-	-		1907
1908	-	-	-	-	-	-	-	-	-	-	-	-	-	-	-	-	1908
1909	1	-	-	-	-	-	-	-	-	-	-	-	L	-	1	1	1909
1910	-	-	-	-	-	-	-	-	-	-	-	-	-	-	-	-	1910
1911	1	-	-	_		· -	-	-	-	-	-	4	5	4	1	5	1911
1912	_	_	_	_		_	_	_	_	_	-	_	-	-	_	-	1912
1913	1	-	-	-	-	-	3	-	-	-	-	-	4	-	4	4	1913
1914	-	-	-	-	_	-	1	-	-	-	-	1	2	1	1	2	1914
1915	4	-	-	-	-	-	2			-	-	3	9	2	7	9	1915
1916	10	-	_		-	-	-	_		_	_	9	19	4	15	19	1916
1917	4	-	-	-	_	-	-	-	-	-	-	8	12	5	7	12	1917
1918	6	-	-	_	_	-	-	-	-	-	-	5	11	4	7	11	1918
1919	4	-	-	-	-	-	-	-	-	-		17	21	9	12	21	1919
1920	13			_	_		1	_	_	-	_	19	33	8	25	33	1920
1921	15	_	-	-	-	_	1	-	-	-	-	22	38	9	29	38	1921
1922	19	_	-	_	-	_	1	-	-	-	-	25	45	17	28	45	1922
1923	26	-	-	-	-	-	-	-	-	-	-	20	46	13	33	46	1923
1924	33	_	-	_	_	_	_	· _	_	_	6	31	70	20	50	70	1924
1925	42	_	-	-	-	-	1	-	-	-	6	32	81	16	65	81	1925
1926	78	_	-	-	1	-	3	-	-	-	10	33	125	19	106	125	1926
1927	74	-	-	-	_	-	8	-	-	-	8	35	125	31	94	125	1927
1928	87	-	_		1	_	15	-				32	146	31	115	146	1928
1929	85	_	-	_	3	-	14	-	-	-	8	48	158	44	114	158	1929
1930	96	_	-	-	12	-	11	-	-	-	5	55	179	59	120	179	1930
1931	119			-	8	-	16	-	-	-	15	62	220	57	163	220	1931
1932	119	_	_	_	12		15	_	-	6	8	55	215	41	174	215	1932
1933	151	_	-	-	15	-	28	-	-	11	19	59	283	63	220	283	1933
1934	166	-	-	-	20	-	32	-	-	16	12	69	315	82	233	315	1934
1935	181	-	-	-	23	-	23	-	-	15	11	58	311	69	242	311	1935
1936	154	_	_	_	18	_	17	_	_	20	7	56	272	48	224	272	1936
1937	182	_	_	-	16	_	22	_	-	27	3	72	322	50	272	322	1937
1938	191	_	_	_	32	-	16	-	11	23	1	56	330	54	276	330	1938
1939	223	-	-	-	35	-	30	-	6	28	1	81	404	78	326	404	1939
1940	239	_	_	_	27	_	23	_	11	29	2	69	400	60	340	400	1940
1941	194	_	_	_	40	_	18	_	15	24	2	52	345	66	279	345	1941
1942	197	_	45	_	34	_	31	_	10	14	1	70	402	76	326	402	1942
1943	212	_	43	_	22	_	11	_	12	17	L	77	395	59	336	395	1943

.

Living Alumni By Primary School, Sex and Class, (Continued)

Class	A.&S.	Ed.	S.O.M.	S.O.N.	Evening College	Newton College	Grad. A.&S.	Grad. S.O.M.	Social Work	Law	Weston Theo.	EX Alumni	Total	Women	Men	Total	Class
1944	165	-	50		13	-	4	-	11	6	2	80	331	38	293	331	1944
1945	105	-	21	-	16	-	10	-	9	5	1	189	356	87	319	356	1945
1946	14	-	2	-	26	-	22	-	17	12	3	45	141	52	89	141	1946
1947	135	-	23	-	20		31	-	22	26	3	49	309	57	252	309	1947
1948	163	-	76	-	18	-	33	_	24	44	2	16	376	64	312	376	1948
1949	407	-	95	25	35	-	58	-	26	74	1	40	761	131	630	761	1949
1950	817	-	307	37	22	33	68	-	26	84	3	64	1461	176	1285	1461	1950
1951	762	-	346	42	50	28	95	-	28	100	6	90	1547	206	1341	1547	1951
1952	472	_	302	70	56	30	61	_	25	84	I	50	1151	185	966	1151	1952
1953	406	_	257	78	52	39	118	-	35	64	i	41	1091	244	847	1091	1953
1954	348	-	230	114	63	20	133	_	28	53	2	70	1061	276	785	1061	1954
1955	291	-	199	122	73	37	118	_	26	49	3	40	958	289	669	958	1955
1956	300	137	287	122		36	122	_	28	59	5	88	1260	391	869	1260	1956
1957	327	98	255	130	61	50	105	_	27	62	4	96	1215	355	860	1215	1957
1958	371	132	354	170	64	58	137	-	25	59	. 3	151	1524	477	1047	1524	1958
1959	360	118	347	152	80	75	122	_	31	73	16	116	1490	439	1051	1490	1959
1960	328	130	344	205	133	99	201	2	34	61	20	54	1611	591	1020	1611	1960
1961	286	96	290	153	73	99	160	8	33	79	38	32	1347	469	878	1347	1960
1962	324	131	230	190	92	123	100	27	40	91	23	50	1439	554	885		1961
1963	479	167	329	167	52 61	125	255	30	32	75	25 30	50 54	1459	554 659	1159	1439 1818	1962
1964 1965	481 422	186	359	134	76 78	186	217	25	46	81	34	65	1890	684	1206	1890	1964
		181	357	145	-	134	236	34	49	107	42	57	1842	617	1225	1842	1965
1966 1967	441 454	183 197	345 379	218 182	74 84	158 150	263 420	42 53	53 56	112 92	36 33	48 54	1973 2154	757 805	1216 1349	1973 2154	1966 1967
1968	552	282	417	142	64	185	372	49	52	117	28	56	2316	832	1484	2316	1968
1969	544	235	400	117	86	187	513	45	51	137	36	75	2426	917	1509	2426	1969
1970	535	233	354	145	91	208	480	100	59	115	-	66	2386	982	1404	2386	1970
1971	534	283	386	162	69	174	525	77	85	147	-	66	2508	1021	1487	2508	1971
1972	614	287	399	137	78	252	571	59	89	173	22	75	2756	1145	1611	2756	1972
1973	609	249	319	152	69	245	512	60	79	198	-	63	2555	1110	1445	2555	1973
1974	962	324	383	156	79	199	415	67	99	201	-	51	2936	1381	1555	2936	1974
1975	927	296	334	208	110	210	550	77	111	177	-	12	3012	1611	1401	3012	1975
1976	1159	367	493	226	87	5	586	74	102	204	_	4	3307	1713	1594	3307	1976
1977	1034	290	450	163	76	_	420	71	104	220	-	_	2828	1545	1283	2828	1977
1978	1213	257	454	170	93	_	483	77	92	194	-	3	3036	1557	1479	3036	1978
1979	1106	221	503	194	109	-	460	108	115	217	-	1	3034	1673	1361	3034	1979
1980	1184	170	470	200	95	_	481	116	121	229		2	3068	1706	1362	3068	1980
1981	1175	209	559	173	91	_	502	128	90	238	_	3	3168	1772	1396	3168	1981
1982	1243	195	558	177	111	-	521	121	98	210	_	3	3237	1878	1359	3237	1982
1983	1262	165	559	179	144	-	423	120	130	228	_	1	3211	1954	1257	3211	1983
1984	1362	147	547	137	129		368	127	118	236							1984
1985	1362	147	547 565	137	129		368 257	127	118 89	236 257		-	3171 2807	1816 1654	1355 1153	3171 2807	
			· · ·			_											1985
TOTAL	28,720	6109	14,034	5434	3402	3159	11,877	1828	2480	5280	535	3358	86,216	35,921	50,295	86,216	TOTAL

Source: Information Services, University Relations

A second

·

Alumni Donors By Primary School and Class, 1984–1985

-

Class	A.&S.	Ed.	S.O.M.	S.O.N.	Evening College	Newton College	Grad. A.&S.	Grad. S.O.M.	Social Work	Law	Weston Theo.	EX Alumni	Total Alumni Donors	Class
1907		_	_		_	_	_	_	_			_		1907
1908	_	-	_	_	_	_	_	_	_	-	_	-	-	1908
1909	-	-	_	_	_	-	_	_	_	_	_	-	_	1909
1910	_	-	_	-	-		-		-	-	-	-	-	1910
1911		-	_	_		_		_	-	-	_	_	_	1911
1912	-	-	_	-			_	-	-	-	_	-	-	1912
1913	-	-	-	-	-	-	-	-	-	-	-	-	-	1913
1914	-	-		-	· -	-	-				-	-		1914
1915	-	_	_	-	-	_	_	_	_	-	-	-	_	1915
1916	6	-	-	_	_	-	-	-	-	_	-	-	6	1916
1917	-	-	-	-	-	-	-	-	-	_	-	1	1	1917
1918	2	-		-	-	-	-				-	1	3	1918
1919	-	-	-	-	-	-	_		_	-	-	7	7	1919
1920	5	-	-	_	_	-	1	-	-	-	-	2	8	1920
1921	4	_	-	-	-	-	-	-	-	-	-	3	7	1921
1922	8	_			-	_	-					4	12	1922
1923	10	_	-	_	-	_		_	-	-	-	2	12	1923
1924	18	-	-	-	-	-	-	-	-	-	-	2	20	1924
1925	14	-	-	-	_	_	-	-	-	-	-	4	18	1925
1926	37	_			-	-	-		-			3	40	1926
1927	34	-	-	-	_	-	1	-	-	-		5	40	1927
1928	54	-	-	-	-	-	-	-	-	-	-	3	57	1928
1929	40	-	-	-	-	-	1	-	-	-	-	6	47	1929
1930	49	-		-	-	-	1		_			4	54	1930
1931	65	-	_	-	_	-	3	-	_	_	-	6	74	1931
1932	58	-	-	-	-	-	1	-	· —	2	1	4	66	1932
1933	66	-	-	-	3	-	1	-	-	2	-	9	81	1933
1934	73	-			2	-	9			3	_	13	100	1934
1935	106	-	_	-	2	-	4	-	-	3	-	19	134	1935
1936	76	-	-	-	1	_	1	-	-	7	-	5	90	1936
1937	78	_	-		2	-	3	-	-	6	-	9	98	1937
1938	74	_		_	6	-	1		4	10	-	4	99	1938_
1939	112	_	_	· _	5	-	5	-	2	7	_	9	140	1939
1 94 0	117	-	-	-	4	-	4	-	3	7	-	10	145	1940
1941	81	-	-	-	3	-	2	-	4	9	-	7	106	1941
1942	92	_	16		6		8		4	9		8	143	1942_
1943	75	-	23	-	1	-	2	-	_	5	_	7	113	1943
1944	78	-	31	-	4	-	1	-	6	_	_	12	132	1944
1945	52	_	10	-	2	-	-	-	2	1	-	20	87	1945
1946	3	-	1	_	5	_	3		7	4	-	7	30	1946

.

Alumni Donors By Primary School and Class, (Continued)

Class	A.&S.	Ed.	S.O.M.	S.O.N.	Evening College	Newton College	Grad. A.&S.	Grad. S.O.M.	Social Work	Law	Weston Theo.	EX Alumni	Total Alumni Donors	Class
1947	36		9		2		5		5		_	3	68	1947
1948	68	-	33	-	4	-	6	_	7	11	-	_	129	1948
1949	149	_	37	7	5	_	5	-	8	24	_	4	239	1949
1950	283	_	135	9	4	13	8	-	3	33	-	3	491	1950
1951	278	_	120	12	10	8	21	_	8	29	_	14	500	1951
1952	156	-	124	16	20	11	7	-	11	34	-	5	384	1952
1953	144	-	78	19	14	11	17	-	10	23	-	4	320	1953
1954	113	-	78	31	21	3	29	-	2	15	-	6	298	1954
1955	122	-	72	43	15	6	13	-	6	17	-	4	298	1955
1956	100	25	92	33	18	9	21	-	6	17	-	12	333	1956
1957	99	25	58	33	18	7	8	-	5	23	-	4	280	1957
1958	112	39	101	38	13	14	16		4	25	-	7	369	1958
1959	103	31	116	44	21	16	13	-	4	25	2	4	379	1959
1960	112	49	121	53	20	27	21	2	3	24	-	4	436	1960
1961	90	28	100	36	15	24	27	3	7	24	-	3	357	1961
1962	98	30	83	62	19	33	12	7	4	36	-	7	391	1962
1963	155	61	95	44	19	19	23	5	3	36	2	4	466	1963
1964	152	56	130	34	17	45	21	5	8	24	-	2	494	1964
1965	148	45	124	30	19	16	21	5	7	39	-	3	457	1965
1966	147	38	124	61	19	32	36	12	6	33	-	2	510	1966
1967	161	54	134	50	23	32	49	15	10	47	4	6	585	1967
1968	196	70	146	32	14	32	43	14	8	50	3	2	610	1968
1969	172	51	141	21	26	23	41	12	7	64	5	3	566	1969
1970	182	59	133	36	21	35	41	15	9	38	-	<u> </u>	569	1970
1971	187	61	147	27	15	27	61	21	8	57	-	2	613	1971
1972	191	64	123	28	16	19	50	24	10	68	-	1	594	1972
1973	171	55	115	39	15	30	52	19	5	80	-	1	582	1973
1974	250	56	112	26	29	21	37	17	6	73	-	1	628	1974
1975	243	61	97	47	23	47	35	12	11	77		-	653	1975
1976	269	69	152	55	18	-	58	21	10	62	-	-	714	1976
1977	217	41	136	32	19		46	20	4	69	-	-	584	1977
1978	267	39	124	45	12	-	52	25	9	60			633	1978
1979	272	35	162	40	18	-	39	23	9	57	-	-	655	1979
1980	276	25	121	43	13	-	42	39	3	50	-	2	614	1980
1981	267	42	190	47	29	-	45	35	5	59	-	-	719	1981
1982	275	36	181	31	32	-	44	26	7	47	-	<u> </u>	680	1982
1983	244	31	159	31	40	-	33	32	10	34	-	1	615	1983
1984	194	16	114	-	26	-	24	15	12	28	-		429	1984
TOTAL	8186	1292	4398	1235	728	560	1174	424	292	1595	17	311	20,212	TOTAL

Source: Information Services, University Relations

•

.

Gifts to the University Total Volunteer Giving, 1984–1985


Source	Goal	Gifts*
Alumni	\$3,600,000	\$4,060,853
Parents	800,000	1,187,481
Friends	425,000	485,097
Corporations	- 575,000	569,268
Matching Gifts	400,000	511,681
Foundations	525,000	488,939
Planned Giving	475,000	540,499
Associations	200,000	178,589
Total	\$7,000,000	\$8,022,407

*Gifts represent cash received as of 5/31/85 Source: Office of Development

Individual Donors* By Giving Club

Giving Club	Level of Gift	1980-81	1981-82	1982-83	1983-84	1984-85
President's Circle	\$5,000 +	91	126	135	167	217
FIDES	\$1,000-\$4,999	595	666	866	941	1109
Tower Builders	\$500-\$999	253	330	359	415	441
John Bapst Associates	\$250-\$499	529	673	764	1,093	961
McElroy Associates	\$100-\$249	2,650	2,973	3,764	5,401	4,466
Other Annual Fund	\$1-\$99	11,032	12,326	14,953	12,294	14,998
Total Individual Donors		15,150	17,094	20,841	20,311	22,192

*Includes only alumni, parents and friends. Source: Office of Development



Physical Plant

ø

. .

ø



Buildings Related to Boston College Operations Location and Primary Use

Name	Location	Primary Use	Date Constructed or Acquired
Alumni Hall	74 Commonwealth Avenue	Administrative	1948
Alumni Stadium	Lower Campus	Sports	1957
Bapst Library	Middle Campus	Library	1928
Barat House	885 Centre Street	Jesuit Residence & Administrative	1974
Barry Fine Arts Pavilion	885 Centre Street	Academic & Administrative	1974
Bea House ¹	176 Commonwealth Avenue	Jesuit Residence	1965
Botolph House	18 Old Colony Road	Administrative	1967
Bourneuf House	36 College Road	Administrative	1974
Brock House	78 College Road	Administrative	1971
Campion Hall ²	Middle Campus	Academic & Administrative	1955
Canisius House ¹	67 Lee Road	Jesuit Residence	1966
Carney Hall	Middle Campus	Academic & Administrative	1962
Cheverus Hall	127 Hammond Street	Student Residence	1960
Claver Hall	40 Tudor Road	Student Residence	1955
Connolly Faculty Center	300 Hammond Street	Academic	1955
	885 Centre Street	Residence	1975
Cottage and Garage	Middle Campus	Academic & Administrative	1974
Cushing Hall	L		1900
Cushing House	885 Centre Street	Student Residence	1974
Daly House' Devlin Hall	262 Beacon Street	Jesuit Residence	1981
	Middle Campus	Academic & Administrative	
Donaldson House	90 College Road	Administrative	1975
Duchesne East	885 Centre Street	Student Residence	1974
Duchesne West	885 Centre Street	Student Residence	1974
Edmond's Hall	200 St. Thomas More Drive	Student Residence	1975
Faber House	102 College Road	Academic	1938
Fenwick Hall	46 Tudor Road	Student Residence	1960
Fitzpatrick Hall	137 Hammond Street	Student Residence	1960
William J. Flynn Student			1070
Recreation Complex	Lower Campus	Sports & Administrative	1972
Fulton Hall	Middle Campus	Academic & Administrative	1948
Gasson Hall	Middle Campus	Academic & Administrative	1913
Gonzaga Hall	149 Hammond Street	Student Residence	1958
Greycliff Hall	2051 Commonwealth Avenue	Student Residence	1969
Gym (Newton)	885 Centre Street	Gymnasium	1974
Haley House	314 Hammond Street	Residence	1969
Hancock House	223 Beacon Street	Residence	1907
Hardey House	885 Centre Street	Student Residence	1974
Higgins Hall	Middle Campus	Academic & Administrative	1966
Hillside A	100 Commonwealth Avenue	Student Residence	1973
Hillside B	100 Commonwealth Avenue	Student Residence	1973
Hillside C (Renamed Rubenstein Hall)			
Hillside D	90 Commonwealth Avenue	Student Residence	1973
Hopkins House	116 College Road	Administrative	1968
Hovey House	258 Hammond Street	Academic	1971
Kenny-Cottle Library	885 Centre Street	Library	1974
Keyes North	885 Centre Street	Student Residence	1974
Keyes South	885 Centre Street	Student Residence	1974
Kostka Hall	149 Hammond Street	Student Residence	1957

Buildings Related to Boston College Operations (Continued)

Name	Location	Primary Use	Date Constructed or Acquired
Lawrence House	122 College Road	Administrative	1968
Loyola Hall	42 Tudor Road	Student Residence	1955
Lyons Hall	Middle Campus	Academic & Administrative	1951
McElroy Commons ³	Middle Campus	Student Services & Administrative	1960
McGuinn Hall	Middle Campus	Academic & Administrative	1968
McHugh Forum	Lower Campus	Ice Skating Rink	1958
Medeiros Townhouses	60 Tudor Road	Student Residence	1971
Mill Street Cottage	29 Mill Street	Residence	1974
Modular Apartments	Lower Campus	Student Residence	1970
Murray House	292 Hammond Street	Commuter Center	1967
O'Connell Hall	185 Hammond Street	Student Union	1938
Thomas P. O'Neill, Jr. Library	Middle Campus	Central Research Library	1984
Parking Garage	2599 Beacon Street	General Use Parking Facility	1979
Philomatheia Hall	86 Commonwealth Avenue	Academic & Administrative	1920
Putnam Center	885 Centre Street	Academic	1974
Rahner House	96 College Road	Administrative	1952
Roberts Center	Middle Campus	Academic, Administrative & Gym	1958
Roncalli Hall	182 Hammond Street	Student Residence	1965
Rubenstein Hall	90 Commonwealth Avenue	Student Residence	1973
Service Building	Middle Campus	Administrative & Trade Shops	1948
Shaw House	377 Beacon Street	Student Residence	1962
Commander Shea Field	Lower Campus	Baseball Diamond	1960
Southwell Hall	38 Commonwealth Avenue	Administrative	1937
St. Mary's Hall ⁴	Middle Campus	Jesuit Residence	1917
St. Mary's House	885 Centre Street	Academic & Administrative	1974
St. Thomas More Hall	St. Thomas More Drive	Administrative	1955
James W. Smith Wing	885 Centre Street	Academic & Administrative	1974
Stuart House (Law School)	885 Centre Street	Academic & Administrative	1974
Theater Arts Center	Lower Campus	Student Services & Academic	1981
Trinity Chapel (Newton)	885 Centre Street	Chapel	1974
Michael P. Walsh Hall	150 St. Thomas More Drive	Student Residence & Dining Facility	1980
Welch Hall	200 Hammond Street	Student Residence	1965
Weston Observatory ⁵	Weston, MA	Research & Administrative	1948
Williams Hall	143 Hammond Street	Student Residence	1965
Xavier Hall	44 Tudor Road	Student Residence	1955
<u> </u>	72 College Road	Administrative	1970
	84 College Road	Administrative	1985
	66 Commonwealth Avenue ⁶	Student Residence	1985
	31 Lawrence Avenue	Academic	1979
	55 Lee Road	Residence	1978

'Rented to Jesuit Community of Boston College.

²Academic & Administrative (classrooms and offices).
³Student Services in McElroy Commons include bookstore, dining halls, mail room, U.S. Post Office.
⁴Owned by the Jesuit Community of Boston College.
⁵Land rented from the New England Province of the Society of Jesus. Building owned by Boston College.
⁶Leased from Baptist Home of Massachusetts.

Source: Space Management

Boston College Properties Fall 1985

ŗ.

	Square Feet	Acres
Upper Campus		
Roncalli, Welch, and Williams	137,446	3.1
O'Connell and Upper Campus Dormitories	472,838	10.9
Total Upper Campus	610,284	14.0
Middle Campus	·····	
Area bounded by Beacon Street,		
Lower Campus Road, College Road, and		
Commonwealth Avenue—including Hillside, Alumni,		
Philomatheia, Southwell	1,677,845	38.5
18 Old Colony Road (Botolph)	17,346	0.4
122 College Road (Lawrence)	9,579	0.2
116 College Road (Hopkins)	7,349	0.2
102 College Road (Faber)	7,191	0.2
96 College Road (Rahner)	6,463	0.1
90 College Road (Donaldson)	7,960	0.2
84 College Road	7,460	0.2
78 College Road (Brock)	6,308	0.1
72 College Road	7,100	0.2
36 College Road (Bourneuf)	9,126	0.2
176 Commonwealth (Bea)	18,184	0.4
Total Middle Campus	1,781,911	40.9
Lower Campus		
Area bounded by Lower Campus Road,		
Beacon Street, and St. Thomas More		
Drive (excluding MDC property)	2,279,266	52.3
2150 Commonwealth Avenue		
(St. Thomas More Hall)	156,575	3.6
Total Lower Campus	2,435,841	55.9
Total Upper, Middle and Lower Campuses	4,828,036	110.8
Newton Campus	1,751,112	40.2
Total Chestnut Hill and Newton Campuses	6,579,148	151.0
Outlying Properties		•
Newton		
262 Beacon Street (Daly)	19,793	0.5
258 Hammond Street (Hovey)	178,390	4.1
292 Hammond Street (Murray)	50,554	1.2
300 Hammond Street (Connolly)	70,767	1.6
314 Hammond Street (Haley)	55,710	1.3
31 Lawrence Avenue	13,109	0.3
67 Lee Road (Canisius)	10,436	0.2
55 Lee Road	16,032	0.4
	414,791	9.6
Boston		
2051 Commonwealth (Greycliff)	4,623	0.1
Total Properties Owned by Boston College	6,998,562	160.7

NOTE: The above statistics do not include rented properties used in University operations. Source: Buildings and Grounds

Facility Capacities

Facility	Location	Lecture Seating	Dinner Seating	Reception/ Standing
Athletics				
Alumni Stadium:	Lower Campus			
Sporting Events		32,000	_	_
Field Seating		3,000	-	-
William J. Flynn Student Recreation Complex	Lower Campus	4,000	2,500	4,000
McHugh Forum:	Lower Campus	,	,	
Sporting Events	1	3,800	<u> </u>	-
Floor Seating		2,400	-	_
Roberts Center:	Middle Campus			
Sporting Events		4,000	_	-
Floor Seating		800	550	-
Auditoriums				
Barry Fine Arts Pavilion 223	Newton Campus	330	_	
Cushing Hall 001	Middle Campus	217	_	-
Devlin Hall 008	Middle Campus	322	-	_
Fulton Hall 412	Middle Campus	224	_	_
Gasson Hall 305	Middle Campus	104	_	-
Higgins Hall 304	Middle Campus	160	-	_
Higgins Hall 307	Middle Campus	160	_	_
McGuinn Hall 121	Middle Campus	266	_	_
Stuart Hall 411	Newton Campus	130	_	_
Stuart Hall 315	Newton Campus	178	-	_
Theater Arts Center	Lower Campus	600	_	_
Conference Rooms	•, • • • • • • • • • • • • • • • • •			
Murray Conference Room	McElroy Commons	100	_	_
Putnam Center (2 Conference Rooms)	Newton Campus	25/room	-	_
Roberts Lounge	St. Thomas More Hall	30	-	75
Trustees' Board Room	McElroy Commons	40	40	-
Dining Halls*				
Eagle's Nest	McElroy Commons	-	450	_
Faculty Dining Room	McElroy Commons	· _	125	-
Lyons Cafeteria	Lyons Hall	-	500	_
McElroy Dining Hall	McElroy Commons	-	900	_
Newton Campus Cafeteria	Stuart House	_	250	-
Newton Campus Snack Bar	Stuart House	_	200	-
Walsh Hall Dining Facilities:	Michael P. Walsh Hall	_	518	_
Dining Room		-	(360)	_
Golden Lantern		-	(108)	_
Function Rooms		-	(50)	
Houses				
Alumni Hall	74 Commonwealth Avenue	-	80	125
O'Connell Hall	185 Hammond Street	-	_	200
Philomatheia Hall	86 Commonwealth Avenue	-	80	125
Lounges				
Cushing Faculty Lounge	Middle Campus	_	60	100
McElroy Student Lounge	McElroy Commons	_	-	100
McGuinn 3rd Floor Lounge	Middle Campus	-	50	75
McGuinn 5th Floor Lounge	Middle Campus	-	50	75
Multi-Purpose				
Campion Auditorium	Middle Campus	300	-	_
Gasson T-100	Middle Campus	300	200	400
Newton Chapel	Newton Campus	500		-

*Capacities shown for dining facilities are those used for function seating, and therefore differ from capacities for student dining. Note: University facilities are available for function purposes through the Bureau of Conferences and/or the primary user responsible for the facility. All facilities are not available to all groups. The capacity figures are those used by the Bureau of Conferences in determining appropriate space needs for functions being scheduled. Source: Bureau of Conferences

Dining Facilities Fall 1985

Name	Location	Capacity
Eagle's Nest Snack Bar	McElroy Commons	450
Faculty Dining Room	McElroy Commons	175
Lyons Cafeteria	Lyons Hall	550
McElroy Dining Hall	McElroy Commons	1,000
Newton Campus Cafeteria	Stuart House	360
Newton Campus Snack Bar	Stuart House	200
Trustees' Board Room	McElroy Commons	40
Walsh Hall Dining Facilities	Michael P. Walsh Hall	650
Total Capacity		3,425

Source: Dining Department

Offices

Fall 1985

Building	Offices	Building	Offices	Building	Offices	Building	Offices
Chestnut Hill Cam	npus					Newton Campus	
Alumni Hall	10	Higgins Hall	54	Rahner	6	Barat House	3
Botolph House	10	Hillside B	3	Roberts Center	24	Barry Fine Arts	
Bourneuf House	9	Hillside D	7	Rubenstein Hall	12	Pavilion	25
Brock House	7	Hovey House	8	Service Building	26	Kenny-Cottle Librar	ry 11
Campion Hall	56	Hopkins House	11	Southwell Hall	26	James W. Smith Wing	21
Carney Hall	230	Lawrence House	11	St. Thomas More		Stuart House	65
Cushing Hall	67	Lyons Hall	99	Hall	85		- +
Devlin Hall	40	McElroy Commons	32	31 Lawrence Avenue	e 8	St. Mary's House	3
Donaldson House	7	McGuinn Hall	188	72 College Road	8	Subtotal	128
Fulton Hall	105	O'Neill Library	45	84 College Road	9	Weston	17
Gasson Hall	39	Philomatheia Hall	7	Subtotal	1,249	Observatory*	17
			_			Total Offices	1,394

.

.

*In addition to 17 offices, Weston Observatory houses 12 laboratories. Source: Space Management

Classrooms Fall 1985

Building	Number of Classrooms	Stations		
Barry	5	470		
Campion	13	651		
Carney	25	1,107		
Cushing	11	818		
Devlin	2	373		
Fulton	13	948		
Gasson	18	883		
Higgins	6	549		
Kenny-Cottle Library	1	125		
Lyons	7	310		
McGuinn	12	512		
O'Neill Library	9	444		
Stuart	7	525		
Theater Arts Center	_1	_ 20		
Total	130	7,735		

Summary of Building Use Fall 1985

Building Use	Number of Buildings
Student Residences ¹	24
Administrative	14
Academic and Administrative ²	20
Jesuit Residence	5
Miscellaneous Use ³	<u>19</u>
Total	82

¹Keyes North and South = 1, Duchesne East and West = 1, Hillside A&B = 1, Hillside C&D = 1, Modulars = 1 ²Academic and Administrative = offices and classrooms. Also in-cludes Weston Observatory. ³Includes gymnasiums, libraries, student union, etc. Source: Space Management

Source: Space Management

L.

Residence Hall Capacities 1985-1986

Residence Hall	Address	Living Units	Students	Staff*	Total
Chestnut Hill Campus					
Upper Campus					
Cheverus	127 Hammond Street	68	132	3	135
Claver	40 Tudor Road	40	77	3	80
Fenwick	46 Tudor Road	74	142	3	145
Fitzpatrick	137 Hammond Street	73	141	3	144
Gonzaga	149 Hammond Street	80	152	3	155
Kostka	149 Hammond Street	81	159	3	162
Loyola	42 Tudor Road	52	101	1	102
Medeiros Townhouses	60 Tudor Road	51	98	2	100
Roncalli	182 Hammond Street	69	132	3	135 -
Shaw	377 Beacon Street	8	22	1	23
Welch	200 Hammond Street	76	154	3	157
Williams	142 Hammond Street	72	141	3	144
Xavier	44 Tudor Road	40	<u> </u>	3	82
		784	1,530	34	1,564
Lower Campus					
Edmond's Hall	200 St. Thomas More Drive	206	792	9	801
Hillside A	100 Commonwealth Avenue	36	210	3	213
Hillside B	100 Commonwealth Avenue	29	152	2	154
Hillside D	90 Commonwealth Avenue	24	188	2	190
Modulars	St. Thomas More Drive	86	498	9	507
Michael P. Walsh Hall	150 St. Thomas More Drive	144	783	17	800
Rubenstein Hall	90 Commonwealth Avenue	42	174	3	177
66 Commonwealth Avenue	66 Commonwealth Avenue	126	142	4	_146
		693	2,939	49	2,988
Newton Campus					
Cushing	885 Centre Street	64	120	4	124
Duchesne East	885 Centre Street	64	132	4	136
Duchesne West	885 Centre Street	72	131	4	135
Hardey	885 Centre Street	96	178	4	182
Keyes North	885 Centre Street	· 74	143	5	148
Keyes South	885 Centre Street	57	_105	3	108
		427	809	24	833
Off Campus					
Greycliff	2051 Commonwealth Avenue	25	39	2	41
Total		1,929	5,317	109*	5,426

.

*Area Directors not included. Source: Housing Office

Finance

ł

1

.



Highlights of Financial Operations For the Five Years Ending May 31, 1985 (Dollars in Millions)

	1981	1982	1983	1984	1985
Revenues					
Tuition and Fees	\$53.6	\$ 60.2	\$ 69.4	\$ 79.4	\$ 86.9
Contracts and Grants	14.2	13.8	12.6	11.8	12.4
Organized Activities	2.3	2.7	4.0	6.6	8.0
Gifts, Investments and Other*	10.4	12.5	13.2	13.4	17.9
Auxiliary Enterprises	16.7	18.5	20.4	22.0	25.9
Total Revenue	\$97.2	\$107.7	\$119.6	\$133.2	\$151.1
Expenditures and Transfers					
Instruction	\$30.7	\$ 35.3	\$ 39.3	\$ 42.0	\$ 45.9
Libraries	3.4	3.9	4.4	4.7	6.6
Sponsored Research	4.3	4.8	3.8	3.5	3.6
Student Services	3.6	4.2	4.8	4.7	5.9
Organized Activities	2.9	3.4	4.0	4.5	6.3
Plant Maintenance	7.5	8.2	8.8	9.3	10.4
General Administration	8.1	9.6	11.2	12.5	14.9
Student Aid/Loans	11.1	11.1	12.8	15.0	15.9
Auxiliary Enterprises	16.4	17.9	19.0	19.6	23.3
Other Transfers (Net)*	9.1	9.1	11.3	17.2	18.1
Total Expenditures and Transfers	\$97.1	\$107.5	\$119.4	\$133.0	\$150.9

* Gifts and Other Transfers include gifts restricted to Endowments and Plant Funds. Source: Office of the Controller

Boston College Tuition Restated in 1967 Dollars

Academic Year	Consumer Price Index*	Tuition in Absolute Doilars	Tuition in 1967 Dollars
1977-78	186.1	3,420	1,838
1978-79	202.9	3,645	1,796
1979-80	229.9	3,980	1,731
1980-81	258.4	4,530	1,753
1981-82	281.5	5,180	1,840
1982-83	292.4	6,000	2,052
1983-84	303.5	6,800	2,240
1984-85	317.0	7,475	2,358
1985-86	327.5**	8,200	2,504**

.

* CPI measured at December 31st of academic year. Source: Department of Commerce Economic Indicators, July 1985 ** Estimate

Source: Office of the Controller

,

.

Tuition and Fees For the Ten Years Ending May 31, 1986

	1977	1978	197 9	1980	1981	1982	1983	1 984	1985	1986
Undergraduate Schools										
Arts & Sciences, Education,										
Management, Nursing	\$3,175	\$3,420	\$3,645	\$3,980	\$4,530	\$5,180	\$6,000	\$6,800	\$7,475	\$8,200
Evening College (per course)	210	220	230	240	250	275	305	335	355	380
Summer Session (per credit hour)	75	75	80	88	96	106	120	134	143	155
Graduate Schools	·									
Arts & Sciences (per credit hour)	100	105	113	130	150	170	194	218	238	258
Law School	3,200	3,500	3,810	4,200	4,900	5,625	6,575	7,450	8,200	8,920
Management (per credit hour)	86	100	113	130	150	180	210	240	265	288
Social Work	3,125	3,380	3,645	3,980	4,600	5,260	5,900	6,540	7,135	7,730
MSW part-time (per credit hour)	-	-	-	110	130	150	170	185	200	214
DSW part-time (per credit hour)	_	_		130	150	170	190	210	228	245
Room Charge Per Student										,
Upper Campus, South Street*	775	850	950	1,050	1,190	1,350	1,510	1,645	1,775	1,940
Modulars	950	1,050	1,150	1,250	1,450	1,640	1,850	2,015	2,180	2,400
Hillside-3 bedroom	975	1,050	1,150	1,250	1,450	1,640	1,840	2,005	2,160	2,360
Hillside-2 bedroom	1,025	1,100	1,200	1,300	1,490	1,680	1,880	2,050	2,200	2,400
Exmond's Hall (Reservoir)	1,025	1,100	1,200	1,300	1,490	1,680	1,880	2,050	2,200	2,400
Newton	775	850	950	1,050	1,190	1,350	1,510	. 1,645	1,775	- 1 ,94 0
66 Commonwealth Avenue	_	_	-	-	_	_	-	-	-	1,940
Cleveland Circle	775	_	_	_	_	_	_	_	-	、 -
Pine Manor, St. Gabriel's	-	-	950	1,050	_	_	—	_	_	-
Walsh Hall	—	-	-	-	1,330	1,500	1,680	1,830	1,960	2,150
Board Per Student	750	825	875	1,025	1,236	1,434	1,600	1,725	1,840	1,950
Representative Fees	·							· · · · · ·		
Laboratory (Science)	100	100	100	100	120	130	144	154	220	230
Undergraduate Government	24	24	24	24	24	30	30	32	32	32
Graduate Student Association	5	5	5	5	7	7	7	10	10	12
Health/Infirmary	70	70	70	80	91	97	112	120	130	140
Recreation	32	32	32	35	45	52	60	65	65	70

* South Street properties sold in 1981. Source: Office of University Policies and Procedures

Summary of Contract and Grant Awards 1984-1985

	Number of Awards	Award Total	
Biology	3	\$ 179,013	
Chemistry	10	772,567	
Fine Arts	1	88,878	
Geology and Geophysics:			
Weston Observatory	3	350,275	
Chestnut Hill	1	45,296	
History	1	19,304	
Philosophy	1	50,000	
Physics	6	332,898	
Psychology	1	130,950	
Social Welfare Research Institute	3	618,386	
Sociology	2	130,194	
Space Data Analysis Laboratory	6	743,349	
School of Education:			
Special Education	6	563,612	
Campus School	4	681,341	
Center for Testing	4	125,990	
Other	5	151,706	
School of Management	1	4,000	
School of Nursing	2	192,984	
School of Social Work	2	73,024	
Other	_4	196,609	
Total	66	\$5,450,376	

.

Source: Office of Research Administration

Contracts and Grants

Source and Application of Funding (Thousands of Dollars)

	1981	1982	1983	1984	1985	
Source						
Government:						
Federal	\$12,662	\$12,225	\$10,680	\$ 9,440	\$ 9,735	
State	785	747	661	946	1,360	
Local	217	162	616	870	951	
Non-Government	534	702	669	557	492	
Total	\$14,198	\$13,836	\$12,626	\$11,813	\$12,538	
Application						
Sponsored Research	5,700	6,241	5,222	4,734	5,007	
Other Sponsored Programs	3,169	3,210	2,522	2,192	2,206	
Student Aid	5,329	4,385	4,882	4,887	5,325	
Total	\$14,198	\$13,836	\$12,626	\$11,813	\$12,538	

*The amounts represent actual accounted expenditures for the referenced fiscal year. They are not reflective of awards made to the University for that year. Source: Office of the Controller


.

Selected Contract and Grant Awards*

1984-1985


Title	Source of Funding	Amount
Biology Department Genes of Drosophila Oogensis and Eggshell Development	National Science Foundation	\$ 86,000
Chemistry Department		
The Molecular Basis of Cellular Control Mechanisms	National Institutes of Health	136,26
Fredericamycin: Practical Synthesis and Analogs	National Institutes of Health	134,43
Hewlett Packard 5993C: Gas Chromatograph/Mass Spectromet	National Institutes of Health	180,11
Practical Synthesis of the Anticancer Drug Adriamycin	National Institutes of Health	134,108
Fine Arts Department		
The Sorceress, The Friar, and The Greyhound Saint	National Endowment for the Humanities	88,878
Geology & Geophysics Department		
Chestnut Hill-Northeastern Seismic Research Program	Nuclear Regulatory Commission	249,275
Weston Observatory—Ballistic Missile Task Order	United States Air Force	97,500
Physics Department		
Research Relative to Devising Radiation	NASA	100,000
Psychology Department		
Neural Basis of Maternal Behavior	Department of Health & Human Services	130,950
Social Welfare Research Institute		
MRPIS — Level 2.0 Development Program	Department of Health & Human Services	399,799
Personnel Motives Behind Philanthropic Giving	Thomas B. Murphy Foundation	208,653
Sociology Department		
Worker Education for the Eighties	United States Department of Education	91,792
Space Data Analysis Laboratory	*	
Pre-Launch Planning Support CIRRIS	Utah State University	225,000
Infrared Target & Background Modeling Simulation and	Defense Nuclear Agency	200,999
Analysis	<u> </u>	
CIRRIS	Utah State University	182,000
School of Education — Division of Education		
Pre-Service Programs for Low Incidence & Special Target	United States Department of Education	150,000
Population		
Transition Model For Handicapped Young Adults	United States Department of Education	118,848
School of Education — Testing		
District IV Collaborative	City Of Boston	97,178
School of Nursing		
Improving Nurses' Diagnostic and Ethical Reasoning	Department of Health & Human Services	118,800
Other		
Special Services Program "Learning to Learn"	United States Department of Education	107,643

Source: Office of Research Administration



Librarfæs

.



Boston College Libraries

O'Neill Library Central Library, Middle Campus

Geophysics Library Weston Observatory Weston, MA

Law Library Kenny-Cottle Library Newton Campus

Newton Study Center (Undergraduate) Kenny-Cottle Library Newton Campus

School of Social Work Library McGuinn Hall, Basement

Rare Books and Special Collections More Hall, Rooms 215-216

Source: University Librarian





"The Year Of The Library"

Some 1,500 well-wishers gathered on the plaza of the Thomas P. O'Neill, Jr. Library on October 14, 1984 to commemorate the opening and dedication of the University's new research facility. In his dedication address and introduction of O'Neill, President Monan singled out the Speaker as an outstanding example of an alumnus who embodies the ideals of learning and leadership that are part of the Jesuit educational tradition. "The name inscribed in the granite of the Thomas P. O'Neill, Jr. Library is addressed to our students and to students of all ages everywhere. It says that wisdom and the personal search for knowledge are a university's most treasured possession, but that knowledge and learning must not be allowed to become sterile. Knowledge is creative; it does not reach its full purpose unless it is taken beyond the university - into the family, and the church, the business world, and the chambers of government. . . . In the library, then, we have the symbol and fruit of the University's search for wisdom. In its name, as the Thomas P. O'-Neill, Jr. Library, we have a graduate's name that has become synonymous with leadership in public service."

The audience gave a festive standing ovation to Speaker O'Neill, the statesman and alumnus in whose name the structure was dedicated. The Speaker responded in kind when he rose to the podium for his speech. "Today we dedicate a new library, but more than that we renew our commitment to the community that means so much to us — Boston College . . . I have declined many offers to name buildings after me. Quite honestly, I do not believe in naming them after public officials who are still in office. But this time I made an exception because this college has meant so much to me, to my family and to my community. I am proud of its past and I am proud to play a part in its future."

The O'Neill Library, the largest building on campus at 205,000 gross square feet, is located on the middle campus area of the University's Chestnut Hill campus. The site is a sloping hillside which is integrated in the design of the building through placement of the library's main entrance on the third floor of the five-story building. Thus, upon entry to the building, patrons are no more than two floors away from any of the material or services they may wish to use.

The O'Neill Library forms a quadrangle with three existing campus buildings: Gasson Hall, Devlin Hall, and St. Mary's hall. The resulting pedestrian plaza is paved in brick and terraced to form small outdoor seating areas with low plantings of shrubs and decorative trees. The building is clad in thermal finished granite quarried in Minnesota. It is centrally heated and air conditioned and serviced by two elevators. The interior decor features wall-to-wall carpeting in nearly all public areas; furnishings and cabinet work are in a natural oak finish.

Of the 205,000 gross square footage, 147,755 square feet are assignable. The \$28-million structure has the capacity to house some one million volumes, and can be expanded to accommodate another quarter million. The seating capacity of 1,150 is also expandable to 1,350. The library combines the functions previously contained in the Bapst, Management, Science and Nursing libraries. In addition, the building contains three new services: a media services department; a library photocopy center; and a vision resources room. The building also houses the University Computer Center, a 140-station public computer terminal area, nine classrooms, a faculty research office space, and the University Telecommunications Center. The facility can accommodate approximately 80 permanent library staff in a variety of private, semi-private and open office-work station configurations.

Expenditures	for	Library	Materials
--------------	-----	---------	------------------

Library		1980-81		1981–82	1982-83	1983–84	198485
O'Neill*	\$	893,469	\$	958,633	\$1,074,443	\$1,211,789	\$1,277,824
Law		229,594		261,680	294,722	345,095	387,501
Social Work		18,777		19,955	28,035	24,035	26,013
Total	\$1	1,141,840	\$1	,240,268	\$1,397,200	\$1,580,919	\$1,691,338

*Includes Special Collections and other general expenditures recorded as "University Librarian." Source: Office of the Controller

Holdings by Individual Libraries 1985

Library	Volumes	Periodical Subscriptions	Microform Units	Government Document Volumes
O'Neill & Newton Study Center	740,487	5,186	818,659	112,034
Law	147,397	843	409,497	_
Weston	8,657	28	404	-
Social Work	29,334	352	3,104	4,796
Special Collections	49,658	_	-	_
Total	975,533	6,409	1,231,664	116,830

Source: University Librarian

Circulation Statistics

			Monograp	hs		Microforms & Media	
Year	Student	Faculty	Other	Interlibrary Loans	Reserves	All Borrowers	Total
1984-85	137,004	20,477	13,398	6,529	158,443	32,327	368,178

Source: University Librarian

Special Library Services

Computer Search Service

In 1974, the Boston College Nursing Library became the first nursing library in the United States to receive a contract from the National Library of Medicine for the MEDLINE database. Since then the Boston College Libraries have added computerized databases for the humanities, social sciences, education, medicine and health sciences, business and economics, pure and applied sciences, and engineering. These include among others: BRS Inc., DIALOG, SDC (System Development Corporation), NLM (National Library of Medicine), Dow-Jones Retrieval Service, VU-TEXT, Mead Data Central (for NEXIS only on Chestnut Hill campus), Pergamon-Infoline, H. W. Wilson Company (WILSONLINE), and STN International. There are also available in the libraries many multidisciplinary databases which cover specific types of publications (e.g., dissertations, government publications, patents).

The Law School Library has access to LEXIS and WESTLAW as well as NEXIS and DIALOG. Access to some of these files may be limited by contract to members of the Law School community.

Beginning in September 1985, the Libraries will offer access to BRS After Dark, a system designed for use by individuals who have little or no system or database experience. Other end-user systems will be added. These systems do not replace the traditional computer search process; they are an adjunct to it.

Contact the appropriate reference librarian or service desk for more information or to arrange for small group discussions or demonstrations, presentations to classes, or to department meetings.

Automated Catalog

The Boston College libraries have an automated online catalog which provides access to almost a half-million bibliographical records. The catalog may be searched by author, title, subject, call-number, or keyword-in-subject headings and titles.

Interlibrary Loan

The Interlibrary Loan Service is offered to students, faculty, administration and staff to facilitate obtaining materials not available in the Boston College Libraries. Books, photocopies of journal articles, microfilm, theses, and government documents may be borrowed from other libraries. Except for unusual items, the waiting period is from one to four weeks; for anyone willing to use the material at the holding library, a computerized system will provide locations within twenty-four hours of the request. Request forms and further information are available from the reference staff in each library.

Boston Library Consortium

The library is a member of the Boston Library Consortium, a group of area libraries which includes Brandeis, Boston University, Tufts, Wellesley, Northeastern, MIT, Massachusetts State Library, Boston Public Library, and University of Massachusetts. Faculty and graduate students may apply for a Consortium borrowers card at the reference department in O'Neill. The Consortium maintains a central office at the Boston Public Library. Further information may be found in the User Guide and the Consortium Handbook, available in all libraries.

United States Government Publications

In 1964 Boston College was designated as one of the Federal Depository Libraries for this congressional district. This status entitles the O'Neill Library to receive, on a selective basis, United States government publications at no cost with the stipulation that they be made available to the general public. Most of the material circulates in the same manner as books. Inquiries related to the use of government documents should be directed to the Government Documents Department on the first floor of the O'Neill Library.

Media Services

The Media Services Department in O'Neill Library houses information in many formats — videocassettes, 16mm films, audiocassettes, 35mm slides, phonograph records, filmstrips, and computer disks. All materials are used in the library in small group rooms or individually with headsets. The Department collects materials in all subject areas within the university's teaching and research interests.

New England Library Information Network/ OCLC

Through membership in the New England Library Information Network (NELINET), our users have online access to publishing, cataloging, and inter-library loan location information from the data bank of OCLC, Inc. which contains over 10 million records from the Library of Congress and some 2,900 other contributing institutions in North America.

Source: University Librarian

Special Collections

Rare and valuable books, manuscripts and archives form Special Collections. Access is controlled because of their scarcity, value or fragile nature. Outstanding collections are listed below. Contact Special Collections for further information.

Hilaire Belloc Collection and Archives, 1870– 1953

The world's most complete assemblage of materials dealing with this controversial British Catholic "publicist." Includes his personal library, all published works, most of his correspondence and manuscripts.

Liturgy and Life, 1925-1975

Formed by William J. Leonard, S.J., this ever-growing collection of books, ephemera, and the personal papers of the twentieth century pioneer liturgists documents the life of the Church in America in the pre-Vatican II era. Highlights include books on pastoral and devotional literature and liturgical theory and commentary, and thousands of devotional items.

Citywide Coordinating Council Archives, 1975– 1978

Complete records of the council formed to desegregate the Boston school system as ordered by Judge Arthur Garrity.

Robert F. Drinan, S.J. Papers, 1970-

Covers his congressional term as representative for the Fourth Massachusetts Congressional District, 1970– 1980 and his continuing work for the Americans for Democratic Action, 1980–.

Irish Collection

Formed by Helen Landreth, the eminent scholar of Robert Emmet and the Irish Rebellion, the collection richly represents the periods 1790–1810 and 1850– 1885. Included also are samplings of the Irish literary renaissance poets and playwrights, and writers and private presses of Ireland today.

Rita Kelleher Collection

In recognition of her twenty-five years of service to the School of Nursing, including twenty years as Dean, this collection contains archival, historical, research, and other significant materials in nursing.

Jesuitana Collection, 1543-1773

Includes rare works dealing with missionary letters written from the Far East in the sixteenth and seventeenth centuries, works of science, on Biblical exegesis and on classical scholarship. An original holograph letter from St. Francis Xavier to John III, King of Portugal, dated 31 January 1552 crowns this exceptional body of unusual works.

Rex Stout Collection and Archives, 1886–1975

Famed creator of the Nero Wolfe mysteries, Stout is here represented by the best collection in existence of his personal manuscripts, correspondence, editions and secondary sources, together with his own library.

Francis Thompson Collection, 1859-1907

The most complete body of original material by Francis Thompson, one of the foremost poets of the British Catholic literary renaissance. Includes autograph manuscripts, 1500 frames of microfilm of hitherto unknown manuscripts, and first editions. There is also material by and about Coventry Patmore.

Meynell Family Collection

The Meynell Family Collection is both an adjunct to the Francis Thompson Collection and important in its own right. Includes correspondence, first editions and works about the poet Alice Meynell, her publisher husband Wilfred, and their children Francis, the proprietor of the Nonesuch Press, and Viola.

Nicholas M. Williams Collection

A collection assembled by Joseph Williams, S.J. in honor of his father. The emphasis on Jamaica and its black culture is supplemented by West African roots and South American parallelisms. Includes the Anansi Folktale Archives.

Other collections include:

- Maurice Baring Collection, 1874–1945 Bookbuilders of Boston Archives, 1938– Burns, Oates and Washbourne Collection, 1847–1954 Gibert Keith Chesterton Collection, 1874–1936 Annie Christitch (Christic) Papers, 1885–1977 Charlotte Louisa Hawkins Dempster Collection, 1835–1913 Eleanor Early Papers, 1895–1969
- Eire Society of Boston Archives
- Fatherless Children of France Memorial Volume Records, 1915–1921

Eric Gill Collection David Goldstein Papers, 1870-1958 Graham Greene Collection, 1904-Peter Levi Collection and Papers, 1931-Joseph McCarthy Papers, 1915–1980 Thomas Merton Collection, 1915-1968 Morrisey Collection of Japanese Prints, 18th-19th centuries Music Manuscripts of American Popular Songs, 1900-1940 Nonesuch Press Collection James Spencer Northcote Collection, 1821–1907 **Bruce Rogers Collection** Salem, Massachusetts, First Church of Christ Library, (Including the library of John Prince, 1751-1836) Joseph Coolidge Shaw Collection, 1821-1851 Edith Sitwell Collection, 1887–1964 McNiff Collection of the Stanbrook Abbey Press Playbill Collection George Francis Trenholm Papers, 1886–1958 Evelyn Waugh Collection, 1903–1966

Special Nursing Collections O'Neill Library

The Boston College Guild of St. Luke of Boston Health Ethics Collection

Initiated in 1974, this contains books, pamphlets, periodicals, reprints, and audio-visual materials which concern the ethics of medicine and health care.

National Health Planning Information Center

O'Neill Library is one of the twenty-six United States and European depositories for NHPIC non-copyrighted materials in microfiche format. These cover a variety of topics relevant to health planning and resources with a strong nursing component. Consult reference librarians for additional information in regard to the scope and use of this collection.

Source: University Librarian

University Archives

Archives are the official non-current papers and records of an institution that are deemed worthy of permanent preservation for their legal, fiscal or historical values. The University Archives contain the office records and documents of the various University offices, academic and otherwise, copies of all University publications, including student publications, movie footage of Boston College football, some audio-visual materials, and tape recordings of the University Lecture Series and other significant events. A significant collection of photographs documents the pictorial history of Boston College. Alumni, faculty, and Jesuit records are also preserved. A museum houses various ephemera and memorabilia that accompany the documents. In addition, the Archives are the repository for the documents of Newton College of the Sacred Heart (1946-1975); The Jesuit Education Association (1934-1970); the Catholic International Education Office (1952-1976); and the documents of the Jesuit Community at Boston College (1863-).

Source: University Archivist

The Language Laboratory

The Language Laboratory serves all of the language departments, and provides English for Foreign Students. In addition to its 70 state-of-the-art listening/ recording stations and dual-teacher consoles, the facility includes video and film viewing rooms and three audio-interfaced microcomputers. The Laboratory's audio and videotape collection, computer software, and other audio-visual learning aids, directly support and/or supplement the curriculum requirements in foreign language, literature and music.

Source: Language Laboratory

Athletics

1.4

Photo courtesy of Sports Publicity Office



Doug Flutie Boston College's Heisman Trophy Winner

Doug Flutie, without question one of the finest quarterbacks ever to play college football, won the 1984 Heisman Trophy as the outstanding player in all of college football this year. In achieving this magnificent honor, he set the all time major college career passing record (10,579 yards), and the all time major college career total offense record (11,054 yards). He was a First Team All America selection, and was named to United Press International and Sporting News "Player of the Year" honors. He was selected as captain of the Kodak All America squad, and was winner of the prestigious Maxwell Club Trophy as the nation's premier player.

Flutie's scholastic achievement was similarly recognized as he was chosen as a recipient of a National Football Foundation post-graduate scholarship, and was nominated as a candidate for a Rhodes Scholarship by Boston College.

Locally, Doug won the ECAC Player of the Year Award; the Gold Helmet Award, presented by the New England Football Writers Association; the O'Melia Trophy, as the MVP of the BC-Holy Cross game; and the George Bulger Lowe Award, presented by the Gridiron Club of Boston to the region's outstanding player.

The highlights of Doug's senior year were as numerous as they were sparkling. THE 48-yard touchdown pass with no time left on the clock that gave Boston College a 47-45 victory over the Miami Hurricanes,



1983 National Champions, ranked as one of the most thrilling plays in college football history. Other highlights included two touchdown passes on fourth-down plays leading the Eagles to a 38-31 comeback win over the Alabama Crimson Tide at Birmingham. Doug's six touchdown passes in a 52-20 romp over North Carolina set still another school record. He pitched for four touchdowns against Western Carolina and had three scoring tosses in the games against Rutgers, Army and Holy Cross. His best yardage output of the year was 472 yards against Miami as he connected on 34 of 46 aerials (73.9%) without an interception, the highest full-game percentage of his career. Doug also has the distinction of passing for more yards against a single opponent than any other player in college history, 1420 yards against the Penn State Nittany Lions (135 in his first freshman game; 520 in 1982; 380 in 1983; and 447 this past season).

The Year in Review 1984–1985

Sports Participation Levels 1984–1985

Sport	Men's	Women's
Varsity		
Baseball	26	_
Basketball	15	12
Cross Country	36	24
Fencing	_	8
Field Hockey	-	17
Football	100	_
Golf	20	8
Ice Hockey	25	_
Lacrosse	38	21
Sailing	12	10
Skiing	14	10
Soccer	25	22
Softball	_	18
Swimming/Diving	20	28
Tennis	8	10
Track — Indoor	46	32
Track — Outdoor	46	32
Volleyball	_	16
Wrestling	12	
Total	443	268
Club Sports		
Ice Hockey	_	18
Rugby	24	-
Volleyball	12	-
Waterpolo		23
Total	57	41

Source: Sports Information Office

Overall Achievements

During the year 1984–1985, nine Boston College teams were nationally ranked, and nine teams won league, conference or district championships. 22 Boston College student athletes were chosen for "All-America" teams. Baseball captain Rick Murphy was named "Academic All-America." In addition to his many football honors, Doug Flutie was awarded a National Football Foundation and Hall of Fame postgraduate scholarship, and was named one of the NCAA's "Top Five" senior student athletes.

Seven Boston College coaches were named "Coach of the Year" in their respective sports: Jack Bicknell, football (New England and CBS-TV National Coach of the Year); Len Ceglarski, hockey (National Coach of the Year); Margo Plotzke, women's basketball (BIG EAST Coach of the Year); Jack McDonald, men's cross-country (BIG EAST and NCAA District I); Dick Mahoney, women's cross-country (NCAA District I); Tom Groden, swimming (New England); and Bill Toof, skiing (Eastern Collegiate Ski Conference).

Intercollegiate Athletic Accomplishments

Football Team

1985 Cotton Bowl Champion; ranked fourth in the nation by Associated Press, fifth by UPI; Eastern champions for the second consecutive year; third consecutive post-season bowl appearance; Doug Flutie won the Heisman Trophy as the nation's outstanding college player.

Men's Basketball

Finished in NCAA final for fourth time in five years (equaled only by Georgetown and North Carolina).

Men's Hockey

Regular season HOCKEY EAST champions; NCAA final four.

Men's Cross Country

Greater Boston Champions; New England Champions; NCAA qualifier (first time ever).

Women's Cross Country

New England Champions (first time ever).

Field Hockey ECAC Champions.

Men's Skiing

National Giant Slalom champions; second in the nation in combined category.

Women's Skiing and Women's Soccer NCAA qualifiers.

Swimming/Diving New England champions; NCAA (Division I) qualifier.

Men's Tennis BIG EAST champions.

Women's Tennis New England champions.

Women's Softball State champions (Division B).

Wrestling Two New England champions; two NCAA qualifiers.

Outdoor Track NCAA qualifier.

Men's Golf Fifth in New England (up from 37th in previous year).

Varsity Sports Records

	1980-81 W-L-T	1981-82 W-L-T	1982-83 W-L-T	1983-84 W-L-T	1984-85 W-L-T
Men's Records					· ···
Football	7-4	5-6	8-2-1	9-2	10-2
Basketball	23-7	22-10	25-7	18-12	20-11
Ice Hockey	20-8-3	19-11	15-13-2	26-13	28-15-2
Wrestling	5-13	9-7	9-6	9-6	8-8
Soccer	15-3-3	13-7-1	14-3-5	9-9-2	7-8-3
Lacrosse	9-6	5-9	6-10	6-8	6-8
Tennis	11-1	7-7	17-3	13-2	11-3
Baseball	11-12	13-12	11-9	7-17	12-22
Swimming	7-1	3-5	6-3	7-2	8-3
Golf	2-6	8-6	12-6	9-8	8-6
Women's Records					
Basketball	12-11	10-15	17-9	11-16	19-9
Field Hockey	5-10-2	6-9-1	5-10-1	9-8-2	13-4-1
Swimming	6-2	7-3	7-2	7-2	7-4
Tennis	4-3	3-3	10-4	12-3	13-4
Volleyball	8-15	13-22	12-18	7-20	4-33
Lacrosse	8-5	5-5-2	5-8-1	7-8	7-8
Soccer	10-4	8-4-1	10-2	15-5	12-6-1
Softball	-	_	-	5-6	19-11

-

Source: Sports Information Office

.

Varsity Football Schedules

August 29		Brigham Young*
September 7		Temple
September 14		Maryland
September 21	at	Pittsburgh
September 28		Miami
October 5	at	Rutgers*
October 12	at	Army
October 19		West Virginia
October 26	at	Cincinnati
November 2	at	Penn State
November 16	at	Syracuse
November 23		Holy Cross

*at Meadowlands

1986

September 6		Rutgers
September 13		California
September 20		Penn State
October 4	at	SMU
October 11	at	Maryland
October 18		Louisville
October 25	at	West Virginia
November 1	at	Army
November 8	at	Temple
November 15		Syracuse
November 22	at	Holy Cross

1987

at	USC
	Temple
at	Penn State
at	Pittsburgh
	Army
at	Rutgers
	West Virginia
at	Tennessee
at	Notre Dame
at	Syracuse
	Holy Cross
	at at at at at

1988

	USC
at	Penn State
at	Temple
	Pittsburgh
	Cincinnati
	Rutgers
at	West Virginia
at	Army
at	Tennessee
	Syracuse
at	Holy Cross
	at at at at

Source: Sports Information Office

Varsity Hockey Schedule 1985–1986

October 26	at Maine
October 30	Northeastern
November 2	University of New Hampshire
November 5	Providence
November 8	Wisconsin
November 9	Wisconsin
November 11	Holy Cross
November 13	at Boston University
November 19	Lowell
November 22	at Northern Michigan
November 23	at Northern Michigan
November 26	at Harvard
December 1	Denver
December 3	Denver
December 6	at Minnesota/Duluth
December 7	at Minnesota/Duluth
December 11	at University of New Hampshire
December 27	at North Dakota
December 28	at North Dakota
January 10	at Colorado College
January 11	at Colorado College
January 14	at Providence
January 17	Minnesota
January 18	Minnesota
January 21	at Lowell
January 24	Michigan Tech
January 26	Michigan Tech
January 30	at Northeastern
February 3	at Beanpot
February 6	University of New Hampshire
February 10	at Beanpot Finals
February 13	at Providence
February 16	Lowell
February 19	Boston University
February 22	Maine
February 23	Maine
February 26	at Northeastern
March 2	at Boston University
Sauras Enorte Informati	

Varsity Basketball Schedule 1985–1986

November 18	Puerto Rico (exhibition)
November 30	at Maine
December 2	University of New Hampshire
December 7	at Wake Forest
December 10	at University of Rhode Island
December 12	Utica
December 15	Holy Cross
December 22–23	at Citrus Bowl, Orlando
December 27-28	at Fiesta Bowl
January 2	at Syracuse
January 4	University of Connecticut
January 7	Saint John's
January 11	at University of Connecticut
January 16	Providence
January 18	Open Date
January 22	at Pittsburgh
January 25	Georgetown
January 28	Syracuse
January 30	Seton Hall
February 1	at Providence
February 4	Villanova
February 8	at Saint John's
February 15	at Seton Hall
February 22	Pittsburgh
February 26	at Georgetown
March 2	at Villanova
March 5–8	at Big East Tournament

Source: Sports Information Office

Source: Sports Information Office

Ceneral Information



Founder of Boston College

Rev. John McElroy, S.J. Pastor, Immaculate Conception Parish, Boston 1861–1863

Presidents of Boston College

1.	John Bapst, S.J.	1863-1869
2.	Robert W. Brady, S.J.	1869-1870
3.	Robert Fulton, S.J.	1870-1880
4.	Jeremiah O'Connor, S.J.	1880-1884
5.	Edward V. Boursaud, S.J.	1884-1887
6.	Thomas H. Stack, S.J.	1887
7.	Nicholas Russo, S.J.	1887–1888
8.	Robert Fulton, S.J.	1888–1991
9.	Edward I. Devitt, S.J.	1891–1894
10.	Timothy Brosnahan, S.J.	1894–1898
11.	W. G. Read Mullan, S.J.	1898-1903
12.	William F. Gannon, S.J.	1903-1907
13.	Thomas I. Gasson, S.J.	1907-1914
14.	Charles W. Lyons, S.J.	1914-1919
15.	William Devlin, S.J.	1919-1925
16.	James H. Dolan, S.J.	1925-1932
17.	Louis J. Gallagher, S.J.	1932–1937
18.	William J. McGarry, S.J.	1937–1939
19.	William J. Murphy, S.J.	19391945
20.	William L. Keleher, S.J.	1945-1951
21.	Joseph R. N. Maxwell, S.J.	1951-1958
	Michael P. Walsh, S.J.	1958-1968
23.	W. Seavey Joyce, S.J.	1968-1972
24.	J. Donald Monan, S.J.	1972–

Source: Secretary of the University

Honorary Degrees Awarded by Boston College 1952–1985

1952

Gregory Peter XV Cardinal Agagianian, LL.D. (January 14, 1952) James B. Connolly, Litt.D. James M. O'Neill, LL.D. Most Rev. Thomas F. Markham, LL.D.* Rt. Rev. Thomas J. Riley, LL.D. James J. Ronan, LL.D.

1953

Dorothy L. Book, LL.D. Most Rev. James L. Connolly, LL.D. Clifford J. Laube, LL.D. Francis J. O'Halloran, A.M. Most Rev. Leonard J. Raymond, LL.D.* Alex Ross, A.M. John C. H. Wu, LL.D.

1954

Edward H. Chamberlin, LL.D. John J. Hearne, LL.D.* James W. Manary, Sc.D. Thomas A. Printon, LL.D. Ven. Bro. William Sheehan, C.F.X., LL.D. Most Rev. Christopher J. Weldon, LL.D. Louis de Wohl, Litt.D. William J. O'Keefe, LL.D. (November 21, 1954)

1955

Fred J. Driscoll, LL.D. Christian A. Herter, LL.D. Edward A. Hogan, Jr., LL.D.* Rear Adm. Bartholomew W. Hogan, Sc.D. John B. Hynes, LL.D. His Beatitude Maximos IV, LL.D. (August 23, 1955) Valerian Cardinal Gracias, LL.D. Russel Kirk, Litt. D. Edward A. Sullivan, LL.D.

1956

Bartholomew A. Brickley, LL.D. Peter J. W. Debye, Sc.D. Most Rev. Frederick A. Donaghy, LL.D. John F. Kennedy, LL.D.* John W. King, LL.D. Charles Munch, D.Mus. Edward F. Williams, LL.D.

*Commencement Speaker

1957

Wallace E. Carroll, LL.D. Arthur J. Kelly, LL.D. Augustus C. Long, LL.D.* Adrian O'Keeffe, LL.D. Very Rev. Msgr. Patrick W. Skehan, LL.D. Nils Y. Wessell, LL.D.

1958

Most Rev. Amleto G. Cicognani, LL.D. (April 21, 1958) Carl J. Gilbert, LL.D. Paul Horgan, Litt.D. Barnaby C. Keeney, LL.D.* Henry M. Leen, LL.D. Jacques Maritain, LL.D. Raissa Maritain, LL.D. Harold Marston Morse, D.Sc. Rev. John B. Sheerin, C.S.P., LL.D. Francis Cardinal Spellman, LL.D. (December 8, 1958)

1959

His Excellency Sean T. O'Kelly, LL.D. (March 22, 1959) Ernest Henderson, LL.D. Rev. John LaFarge, S.J., LL.D. Henry Cabot Lodge, LL.D. George Meany, LL.D. Carlos P. Romulo, LL.D.* Helen C. White, Litt.D.

1960

Marian Anderson, D.Mus. J. Peter Grace, LL.D. Caryl P. Haskins, LL.D. Robert F. Kennedy, LL.D. Charles Malik, LL.D.* Most Rev. Russell J. McVinney, LL.D. Samuel Eliot Morison, LL.D. Rt. Rev. Matthew P. Stapleton, LL.D. Rev. Henry M. Brock, S.J., D.Sc. (October 12, 1960)

1961

Allen W. Dulles, LL.D. Anthony Julian, LL.D. Robert D. Murphy, LL.D.* Louis R. Perini, LL.D. Abraham Ribicoff, LL.D. Rt. Rev. Robert J. Sennott, LL.D. Edward Teller, LL.D.

1962

Detlev W. Bronk, D.Sc.* Ralph J. Bunche, LL.D. Christopher J. Duncan, M.D., LL.D. Sir Alec Guinness, D.F.A. Rt. Rev. Francis J. Lally, Litt.D. Ralph Lowell, LL.D. Phyliss McGinley, Litt.D. Perry G. Miller, Litt.D.

1963

Augustin Cardinal Bea, S.J., J.U.D. (March 26, 1963) Rev. Edward B. Bunn, S.J., LL.D. (April 20, 1963) Lady Barbara Ward Jackson, Litt.D. (April 20, 1963) Nathan Marsh Pusey, L.H.D. (April 20, 1963) Bruce Catton, Litt.D. Anthony Joseph Celebrezze, LL.D.* Arthur Joseph Goldberg, LL.D. John Jay McCloy, LL.D. James Barrett Reston, LL.D. Rt. Rev. John Joseph Ryan, L.H.D. Jose Luis Sert, Litt.D. loseph Leo Sweeney, LL.D. Robert Clifton Weaver, LL.D. James Edwin Webb, D.Sc.

1964

John Coleman Bennett, LL.D. Henri Maurice Peyre, LL.D. Most Rev. Ernest John Primeau, LL.D. Sidney R. Rabb, L.H.D. Paul Anthony Samuelson, LL.D. Rev. Joseph L. Shea, S.J., LL.D. Robert Sargent Shriver, Jr., LL.D.* Mary Sullivan Stanton, LL.D.

1965

John P. Birmingham, LL.D. Robert McAffee Brown, LL.D. J. N. Douglas Bush, Litt.D. Victor L. Butterfield, L.H.D. John T. Connor, LL.D. Edith Green, LL.D. Rev. John Courtney Murray, S.J., L.H.D.* Rt. Rev. Lawrence J. Riley, LL.D. Alan T. Waterman, D.Sc.

1966

Most Rev. John W. Comber, M.M., L.H.D. Edward F. Gilday, L.H.D. Edward M. Kennedy, LL.D. Francis Keppel, LL.D.* Mother Eleanor M. O'Byrne, R.S.C.J., LL.D. Stephen P. Mugar, LL.D. Abram L. Sachar, L.H.D. Rene Wellek, Litt.D. George Wells Beadle, D.Sc. (November 12, 1966) William Bosworth Castle, M.D., L.H.D. (November 12, 1966) Donald Frederick Hornig, LL.D. (November 12, 1966) James Alfred Van Allen, D.Sc. (November 12, 1966)

1967

Sarah Caldwell, Litt.D.
Richard Palmer Chapman, LL.D.
Very Rev. John Francis Fitzgerald, C.S.P., L.H.D.
John Kenneth Galbraith, LL.D.
John William Gardner, LL.D.*
Everett Cherrington Hughes, LL.D.
John Anthony Volpe, LL.D.

1968

Kingman Brewster, Jr., LL.D.* Rev. Henri de Lubac, S.J., L.H.D. Erwin N. Griswold, LL.D. Rita P. Kelleher, D.Sc. Most Rev. John J. McEleney, S.J., LL.D. Cornelius W. Owens, LL.D. James J. Shea, Sr., LL.D. Roger J. Traynor, LL.D.

1969

R. Buckminster Fuller, D.F.A.* Katharine Graham, D.Journ. Philip J. McNiff, L.H.D. Talcott Parsons, D.S.S. A. Philip Randolph, LL.D. Henry Lee Shattuck, D.C.S. Terence Cardinal Cooke, LL.D.

1970

James Edward Allen, Jr., D.Sc.Ed. Rt. Rev. John Melville Burgess, LL.D. Joan Ganz Cooney, D.Sc.Ed. Sterling Dow, L.H.D. Hartford Nelson Gunn, Jr., L.H.D.

*Commencement Speaker

Rev. Bernard Joseph Francis Lonergan, S.J., Hist.Phil.D. Elliot Norton, L.H.D. Perry Townsend Rathbone, D.F.A. Earl Warren, D.Sc.L.*

1971

Walter Jackson Bate, H.D. Andrew Felton Brimmer, S.S.D. Rev. Msgr. George William Casey, Litt.D. Mircea Eliade, R.D. Eli Goldston, LL.D. Elma Lewis, D.F.A. Michael Joseph Mansfield, LL.D.* William James McGill, S.S.D. Most Rev. Humberto Sousa Medeiros, S.T.D. Walter George Muelder, D.Sc.T. Leverett Saltonstall, LL.D.

1972

Mary Ingraham Bunting, D.Sc. Arthur Fiedler, D.Mus. Northrop Frye, L.H.D. John James Griffin, D.C.S. Sir William Arthur Lewis, L.H.D. Louis Martin Lyons, D.Journ. Rev. John Anthony McCarthy, S.J. Litt.D. Hildegarde Elizabeth Peplau, D.N.S. Adlai Ewing Stevenson, III, LL.D.* Walter Edward Washington, LL.D.

1973

A. J. Antoon, L.H.D. Harold Bloom, L.H.D. Fred J. Borch, D.B.A. Vernon E. Jordan, Jr., LL.D. John George Kemeny, D.Sc.* Rev. Daniel Linehan, S.J., D.Sc. Thomas Philip O'Neill, Jr., LL.D.

1974

Soia Mentschikoff, LL.D.* Thomas L. Phillips, D.B.A. Carl Thomas Rowan, L.H.D. Thomas Paul Salmon, LL.D. Sir Ronald Syme, L.H.D. Henry Bradford Washburn, Jr., L.H.D.

1975

Melnea A. Cass, L.H.D. Silvio O. Conte, LL.D. John Thomas Dunlop, LL.D. Rev. Francis J. Gilday, S.J., L.H.D. Edward Lewis Hirsh, L.H.D. Paul Ricoeur, L.H.D.* Vincent Charles Ziegler, D.B.A.

Bicentennial Convocation Sept. 28, 1975 Thomas Joseph Galligan, Jr., D.B.A. Oscar Handlin, L.H.D. William J. Harrington, M.D. D.Sc. Edward Hirsh Levi, LL.D. Rev. Michael Patrick Walsh, S.J., L.H.D. Mary Lou Williams, D.A.

1976

Abram Thurlow Collier, D.B.A. John Hope Franklin, L.H.D. Rev. Martin Patrick Harney, S.J., H.D. Mildred Fay Jefferson, M.D., D.Sc. Asa Smallidge Knowles, D.Sc.Ed. Joseph Francis Maguire, LL.D. Daniel Patrick Moynihan, LL.D.*

1977

Rev. Raymond Edward Brown, Litt.D.* Gerhard D. Bleicken, LL.D. Alice Bourneuf, D.Sc. James F. McDonough, M.D., D.Sc. Maria Tallchief Paschen, D.A. Michael Joseph Walsh, Litt.D.

1978

Bruno Bettelheim, Litt.D. Rev. Charles F. Donovan, S.J., L.H.D. Charles D. Ferris, LL.D.* Marvin E. Frankel, LL.D. John William McDevitt, LL.D. Leo Perlis, D.S.S.

1979

Dorothy Baker, D.S.S. Edward Patrick Boland, LL.D. George P. Donaldson, LL.D. Richard Ellmann, L.H.D. Robben W. Fleming, L.H.D. Walter F. Mondale, LL.D.* David S. Nelson, LL.D.*

1980

Germaine Bree, Litt.D.* Albert M. Folkard, L.H.D. Edward J. King, D. Pub. Admn. Joseph Cardinal Malula, LL.D. Bernard J. O'Keefe, D.E.Sc. Kevin H. White, LL.D.

General Information 91

1981

Tomás Cardinal Ó Fiaich, Litt.D. (October, 1981)
Rev. Joseph Delphis Gauthier, S.J., L.H.D.
Margaret M. Heckler, LL.D.
Rose Fitzgerald Kennedy, L.H.D.
Donald F. McHenry, LL.D.
Joseph Harry Silverstein, D.A.
Paul Donovan Sullivan, D.S.S.
Thomas P. O'Neill, Jr., The Ignatius Medal*

1982

Rev. Robert I. Burns, S.J., L.H.D. George Bush, LL.D.* Robert A. Charpie, D.Sc. Josephine L. Taylor, D.Sc.Ed.

1983

Maya Angelou, L.H.D. Virginia A. Henderson, D.N.S. Joseph McKenney, D.Ed. Vincent T. O'Keefe, S.J., L.H.D. (March, 1983) Bruce J. Ritter, O.F.M., D.S.S.* An Wang, LL.D.

1984

Leon Higginbotham, LL.D. Richard Hill, D.B.A. Most Rev. Bernard F. Law, S.T.D.* Robert Merrifield, D.Sc. Muriel Sutherland Snowden, D.S.S. Otto Phillip Snowden, D.S.S.

1985

Rev. Frederick Joseph Adelmann, S.J., L.H.D.
Lena Frances Edwards, D.Sc.
Rev. J. Bryan Hehir, LL.D.
Agnes Mongan, D.F.A.
Anthony John Francis O'Reilly, D.B.A. (March, 1985)
Andrew J. Young, LL.D.*
Edward Zigler, L.H.D.

*Commencement Speaker Source: Secretary of the University

Types of Degrees Conferred at Boston College

Bachelor of Arts (A.B.) Bachelor of Science (B.S.) Master of Arts (M.A.) Master of Arts in Teaching (M.A.T.) Master of Business Administration (M.B.A.) Master of Education (M.Ed.) Master of Science (M.S.) Master of Science in Teaching (M.S.T.) Master of Social Work (M.S.W.) Certificate of Advanced Educational Specialization (C.A.E.S.) Doctor of Philosophy (Ph.D.) Doctor of Law (J.D.) Doctor of Education (D.Ed.) Doctor of Social Work (D.S.W.)

Honorary Degrees Granted by Boston College

D.A.	Doctor of Arts
D.B.A.	Doctor of Business Administration
D.C.S.	Doctor of Commercial Science
D.E.Sc.	Doctor of Engineering Science
D.F.A.	Doctor of Fine Arts
D.Journ.	Doctor of Journalism
D.Mus.	Doctor of Music
D.N.S.	Doctor of Nursing Science
D.Pub.Adm.	Doctor of Public Administration
D.Sc.	Doctor of Science
D.Sc.Ed.	Doctor of Science in Education
D.Sc.L.	Doctor of the Science of Law
D.Sc.T.	Doctor of the Science of Theology
D.S.S.	Doctor of Social Science
H.D.	Doctor of History
Hist.Phil.D.	Doctor of History in Philosophy
J.U.D.	Doctor of Civil and Canon Laws
L.H.D.	Doctor of Humane Letters
LL.D.	Doctor of Laws
Litt.D.	Doctor of Letters, Doctor of Literature
R.D.	Doctor of Religion
S.T.D.	Doctor of Sacred Theology
Sc.D.	Doctor of Science

Source: Commencement Programs, 1952-1985

Association Memberships*

American Association of Colleges of Nursing American Association of College Registrars and Admissions Officers American Association of Colleges for Teacher Education American Association of Comparative Law American Association for Higher Education American Association of University Women American Council on Education American Educational Research Association American Public Welfare Association Association of American Colleges Association of Catholic Colleges and Universities Association of Collegiate Schools of Planning Association for Continuing Higher Education Association of Independent Colleges and Universities in Massachusetts Association for Institutional Research Association of Jesuit Colleges and Universities Association of Urban Universities **Boston Library Consortium Boston Theological Institute** The College Board Council for Advancement and Support of Education Council for Exceptional Children Council of Graduate Schools in the United States International Association of Schools of Social Work International Association of Universities International Federation of Catholic Universities Jesuit Student Personnel Association National Association of College Admissions Counselors National Association of College and University **Business Officers** National Association of Independent Colleges and Universities National Association of Student Financial Aid Administrators National Association of Student Personnel Administrators National Association of Catholic Charities American Association of Schools of Social Work National Conference of Social Welfare National League for Nursing

New England Educational Research Organization North American Association of Summer Sessions Northeastern Association of Graduate Schools Alpha Sigma Nu** Order of the Coif** Phi Beta Kappa**

*The above listing is meant only to be representative of the major types of memberships to which the University belongs.

**A complete listing of honor societies to which the University belongs may be found in the University Student Guide. Source: Deans' Offices

Accrediting Agencies

American Assembly of Collegiate Schools of Business American Bar Association American Chemical Society American Psychological Association Association of American Law Schools Council on Social Work Education Interstate Certification Compact National Council of Accreditation of Teacher Education

National League for Nursing New England Association of Schools and Colleges

Academic Department Locations

•	
Accounting Department	Fulton 400
Administrative Sciences Department	Fulton 214
Arts and Sciences	Gasson 103
Biology Department	Higgins 321
Chemistry Department	Devlin 223
Classical Studies Department	Carney 122
Computer Sciences Department	Fulton 423
Counseling Psychology	McGuinn 304
Counselors:	
Arts and Sciences	Gasson 108
Education	Campion 301
Management	Fulton 201
Nursing	Campion 301
Economics Department	Carney 131
Education	Campion 103–104A
Educational Foundations Program	Campion 310
English Department	Carney 449
Evening College	Fulton 314
Finance Department	Fulton 312
Fine Arts Department	Barry Pavilion 216, Newton Campus
General Management Program	Fulton 306
Geology and Geophysics Department	Devlin 209
Germanic Studies Department	Carney 326
Graduate Arts and Sciences	McGuinn 221
History Department	Carney 115
Honors Program:	
Arts and Sciences	Gasson 111
Education	Campion 104A
Management	Fulton 301
Instructional Leadership and Adminstrator Progra	
Language Laboratory	Lyons 313
Law School	Stuart Hall, Newton Campus
Law Department	Fulton 403
Management Center	Fulton 201A
Marketing Department	Fulton 301
Mathematics Department	Carney 318
Music Program	St. Mary's House, Newton Campus
Nursing	Cushing 210
Organizational Studies Program	Fulton 214
Philosophy Department	Carney 251
Physics Department	Higgins 355
Political Science Department	McGuinn 201
Psychology Department	McGuinn 301
Religious Education and Pastoral Ministry, Institut	
Romance Languages and Literatures Department	Lyons 304
Slavic and Eastern Languages Department	Carney 235
Social Work Graduate School	McGuinn 131
Sociology Department	McGuinn 426
Special Education and Rehabilitation Program	McGuinn B29
Speech Communication and Theater	Lyons 214
Summer Session	Fulton 314
Theology Department	Carney 418

•

Source: Registrar

1985–1986 Academic Calendar

First Semester	
August 31–	Saturday–Tuesday: Freshman and Transfer
September 3	Orientation
September 3	Tuesday: Registration for students not pre- registered
September 4	Wednesday: Classes begin
September 4	Wednesday: Faculty Convocation
October 14	Monday: Celebration of Columbus Day — No Classes
November 11	Monday: Veterans Day — No Classes
November 27-29	Wednesday–Friday: Thanksgiving holidays
December 11-12	Wednesday and Thursday: Study days - No classes for undergraduate day students
December 13–20	Friday-Friday noon: Term examinations
Second Semester	
January 10–11	Friday and Saturday: Freshman and Transfer Orientation
Januaryl I	Saturday: Registration for students not pre- registered
January 13	Monday: Classes begin
January 20	Monday: Martin Luther King Day - No Classes
February 17	Monday: Celebration of Washington's Birthday — No Classes
March 3–7	Monday–Friday: Spring Vacation
March 28–31	Good Friday-Easter Monday: Easter Recess
April 21	Monday: Celebration of Patriot's Day - No Classes
April 29–30	Tuesday and Wednesday: Study Days — No classes for undergraduate day students
May 1–8	Thursday–Thursday noon: Term examinations
May 19	Monday: Commencement

1986-1987

First SomesterAugust 30- September 2Saturday-Tuesday: Freshman and Transfer OrientationSeptember 2Tuesday: Registration for students not pre- registeredSeptember 3Wednesday: Classes beginSeptember 3Wednesday: Casses beginSeptember 3Wednesday: Calebration of Columbus Day — No classesOctober 13Monday: Celebration of Columbus Day — No classesNovember 11Tuesday: Veterans Day — No classesNovember 26-28Wednesday-Friday: Thanksgiving holidaysDecember 10-11Wednesday and Thursday: Study Days — No classes for undergraduate day studentsDecember 12-19Friday-Friday noon: Term examinationsSecond SemesterMonday-Tuesday: Freshman and Transfer OrientationJanuary 12-13Monday-Tuesday: Freshman and Transfer OrientationJanuary 14Wednesday: Classes begin Monday: Celebration of Martin Luther King Day — No classesFebruary 16Monday: Celebration of Washington's Birthday — No classesMarch 2-6Monday-Friday: Spring vacation April 17-20Good Friday-Easter Monday: Easter Recess April 28-29Tuesday and Wednesday: Study Days — No classes for undergraduate day studentsApril 30-May 7Thursday-Thursday noon: Term ExaminationsMay 18Monday: Commencement		
September 2OrientationSeptember 2Tuesday: Registration for students not pre- registeredSeptember 3Wednesday: Classes beginSeptember 3Wednesday: Faculty ConvocationOctober 13Monday: Celebration of Columbus Day — No classesNovember 11Tuesday: Veterans Day — No classesNovember 26-28Wednesday-Friday: Thanksgiving holidaysDecember 10-11Wednesday and Thursday: Study Days — No classes for undergraduate day studentsDecember 12-19Friday-Friday noon: Term examinationsSecond SemesterJanuary 12-13January 13Tuesday: Registration for students not pre- registeredJanuary 14Wednesday: Classes beginJanuary 15Monday-Celebration of Martin Luther King Day — No classesFebruary 16Monday: Celebration of Washington's Birthday — No classesMarch 2-6Monday-Friday: Spring vacation April 17-20April 30-May 7Thursday-Thursday noon: Term Examinations	First Semester	
registeredSeptember 3Wednesday: Classes beginSeptember 3Wednesday: Faculty ConvocationOctober 13Monday: Celebration of Columbus Day — No classesNovember 13Monday: Celebration of Columbus Day — No classesNovember 14Tuesday: Veterans Day — No classesNovember 26-28Wednesday-Friday: Thanksgiving holidaysDecember 10-11Wednesday and Thursday: Study Days — No classes for undergraduate day studentsDecember 12-19Friday-Friday noon: Term examinationsSecond SemesterJanuary 12-13January 12-13Monday-Tuesday: Freshman and Transfer OrientationJanuary 13Tuesday: Registration for students not pre- registeredJanuary 14Wednesday: Classes begin Monday: Celebration of Martin Luther King Day — No classesFebruary 16Monday-Elebration of Washington's Birthday — No classesMarch 2-6Monday-Friday: Spring vacation April 17-20April 28-29Tuesday and Wednesday: Study Days — No classes for undergraduate day studentsApril 30-May 7Thursday-Thursday noon: Term Examinations		
September 3Wednesday: Faculty ConvocationOctober 13Monday: Celebration of Columbus Day — No classesNovember 11Tuesday: Veterans Day — No classesNovember 26-28Wednesday-Friday: Thanksgiving holidaysDecember 10-11Wednesday and Thursday: Study Days — No classes for undergraduate day studentsDecember 12-19Friday-Friday noon: Term examinationsSecond SemesterJanuary 12-13January 13Tuesday: Registration for students not pre- registeredJanuary 14Wednesday: Classes beginJanuary 15Monday-Clebration of Martin Luther King Day — No classesFebruary 16Monday: Celebration of Washington's Birthday — No classesMarch 2-6Monday-Friday: Spring vacation April 17-20April 30-May 7Thursday-Thursday noon: Term Examinations	September 2	
October 13Monday: Celebration of Columbus Day — No classesNovember 11Tuesday: Veterans Day — No classesNovember 26-28Wednesday-Friday: Thanksgiving holidaysDecember 10-11Wednesday and Thursday: Study Days — No classes for undergraduate day studentsDecember 12-19Friday-Friday noon: Term examinationsSecond SemesterJanuary 12-13January 13Tuesday: Registration for students not pre- registeredJanuary 14Wednesday: Classes beginJanuary 15Monday-Clebration of Martin Luther King Day — No classesFebruary 16Monday: Celebration of Washington's Birthday — No classesMarch 2-6Monday-Friday: Spring vacation April 17-20April 30-May 7Thursday-Thursday noon: Term Examinations	September 3	Wednesday: Classes begin
classesNovember 11Tuesday: Veterans Day — No classesNovember 26-28Wednesday-Friday: Thanksgiving holidaysDecember 10-11Wednesday and Thursday: Study Days — No classes for undergraduate day studentsDecember 12-19Friday-Friday noon: Term examinationsSecond SemesterJanuary 12-13January 13Tuesday: Registration for students not pre- registeredJanuary 14Wednesday: Classes beginJanuary 19Monday: Celebration of Martin Luther King Day — No classesFebruary 16Monday: Celebration of Washington's Birthday — No classesMarch 2-6Monday-Friday: Spring vacation April 17-20April 30-May 7Thursday-Thursday noon: Term Examinations	September 3	Wednesday: Faculty Convocation
November 26–28Wednesday–Friday: Thanksgiving holidaysDecember 10–11Wednesday and Thursday: Study Days — No classes for undergraduate day studentsDecember 12–19Friday–Friday noon: Term examinationsSecond SemesterJanuary 12–13January 12–13Monday–Tuesday: Freshman and Transfer OrientationJanuary 13Tuesday: Registration for students not pre- registeredJanuary 14Wednesday: Classes begin Monday: Celebration of Martin Luther King Day — No classesFebruary 16Monday-Elebration of Washington's Birthday — No classesMarch 2–6Monday–Friday: Spring vacation April 17–20April 28–29Tuesday and Wednesday: Study Days — No classes for undergraduate day studentsApril 30–May 7Thursday–Thursday noon: Term Examinations	October 13	
December 10–11Wednesday and Thursday: Study Days – No classes for undergraduate day studentsDecember 12–19Friday–Friday noon: Term examinationsSecond SemesterJanuary 12–13Monday–Tuesday: Freshman and Transfer OrientationJanuary 13Tuesday: Registration for students not pre- registeredJanuary 14Wednesday: Classes begin Monday: Celebration of Martin Luther King Day – No classesFebruary 16Monday–Friday: Spring vacation April 17–20March 2–6Monday–Friday: Spring vacation April 28–29April 30–May 7Thursday–Thursday noon: Term Examinations	November 11	Tuesday: Veterans Day — No classes
classes for undergraduate day studentsDecember 12–19Friday–Friday noon: Term examinationsSecond SemesterJanuary 12–13Monday–Tuesday: Freshman and Transfer OrientationJanuary 13Tuesday: Registration for students not pre- registeredJanuary 14Wednesday: Classes begin Monday- Cleberation of Martin Luther King Day — No classesFebruary 16Monday: Celebration of Washington's Birthday — No classesMarch 2–6Monday-Friday: Spring vacation April 17–20April 28–29Tuesday and Wednesday: Study Days — No classes for undergraduate day studentsApril 30–May 7Thursday–Thursday noon: Term Examinations	November 2628	Wednesday–Friday: Thanksgiving holidays
Second SemesterJanuary 12–13Monday–Tuesday: Freshman and Transfer OrientationJanuary 13Tuesday: Registration for students not pre- registeredJanuary 14Wednesday: Classes beginJanuary 19Monday-Celebration of Martin Luther King Day - No classesFebruary 16Monday: Celebration of Washington's Birthday No classesMarch 2–6Monday-Friday: Spring vacation April 17–20April 28–29Tuesday and Wednesday: Study Days No classesApril 30-May 7Thursday–Thursday noon: Term Examinations	December 10–11	Wednesday and Thursday: Study Days — No classes for undergraduate day students
January 12–13Monday–Tuesday: Freshman and Transfer OrientationJanuary 13Tuesday: Registration for students not pre- registeredJanuary 14Wednesday: Classes beginJanuary 19Monday: Celebration of Martin Luther King Day No classesFebruary 16Monday: Celebration of Washington's Birthday No classesMarch 2–6Monday–Friday: Spring vacationApril 17–20Good Friday–Easter Monday: Easter RecessApril 28–29Tuesday and Wednesday: Study Days No classesApril 30–May 7Thursday–Thursday noon: Term Examinations	December 12–19	Friday–Friday noon: Term examinations
OrientationJanuary 13Tuesday: Registration for students not pre- registeredJanuary 14Wednesday: Classes beginJanuary 19Monday: Celebration of Martin Luther King Day No classesFebruary 16Monday: Celebration of Washington's Birthday No classesMarch 2-6Monday-Friday: Spring vacationApril 17-20Good Friday-Easter Monday: Easter RecessApril 28-29Tuesday and Wednesday: Study Days No classesApril 30-May 7Thursday-Thursday noon: Term Examinations	Second Semester	
registeredJanuary 14Wednesday: Classes beginJanuary 19Monday: Celebration of Martin Luther King Day No classesFebruary 16Monday: Celebration of Washington's Birthday No classesMarch 2-6Monday-Friday: Spring vacationApril 17-20Good Friday-Easter Monday: Easter RecessApril 28-29Tuesday and Wednesday: Study Days No classes for undergraduate day studentsApril 30-May 7Thursday-Thursday noon: Term Examinations	January 12–13	
January 19Monday: Celebration of Martin Luther King Day No classesFebruary 16Monday: Celebration of Washington's Birthday No classesMarch 2-6Monday-Friday: Spring vacationApril 17-20Good Friday-Easter Monday: Easter RecessApril 28-29Tuesday and Wednesday: Study Days No classes for undergraduate day studentsApril 30-May 7Thursday-Thursday noon: Term Examinations	January 13	
No classesFebruary 16Monday: Celebration of Washington's Birthday No classesMarch 2-6Monday-Friday: Spring vacationApril 17-20Good Friday-Easter Monday: Easter RecessApril 28-29Tuesday and Wednesday: Study Days No classes for undergraduate day studentsApril 30-May 7Thursday-Thursday noon: Term Examinations	January 14	Wednesday: Classes begin
No classesMarch 2–6Monday–Friday: Spring vacationApril 17–20Good Friday–Easter Monday: Easter RecessApril 28–29Tuesday and Wednesday: Study Days — No classes for undergraduate day studentsApril 30–May 7Thursday–Thursday noon: Term Examinations	January 19	
April 17–20Good Friday–Easter Monday: Easter RecessApril 28–29Tuesday and Wednesday: Study Days - No classes for undergraduate day studentsApril 30–May 7Thursday–Thursday noon: Term Examinations	February 16	
April 28–29Tuesday and Wednesday: Study Days — No classes for undergraduate day studentsApril 30–May 7Thursday–Thursday noon: Term Examinations	March 2–6	Monday-Friday: Spring vacation
for undergraduate day students April 30–May 7 Thursday–Thursday noon: Term Examinations	April 17–20	Good Friday-Easter Monday: Easter Recess
	April 28–29	
	April 30–May 7	Thursday–Thursday noon: Term Examinations
	May 18	Monday: Commencement

Sources

Academic Vice President Admissions Alumni Association **Buildings and Grounds** Bureau of Conferences Controller's Office **Deans'** Offices **Development Office Dining Department Financial Aid Office** Office of Financial Vice President and Treasurer **Health Services Office Housing Office** Human Resources Office Policies and Procedures Office President's Office Registrar **Research** Administration Secretary of the University Space Management Sports Information Office Office of Student Programs and Resources Summer Session Office **University Archivist University Counseling Services** University Librarian Information Services, University Relations

N.B. Sources are responsible for the accuracy and completeness of data submitted for publication. Photos by Lee Pellegrini, except where noted

Source: Office of the Academic Vice President

Fact Book Index

Academic Calendars, 94 Academic Deans, 12 Academic Department Locations, 93 Accrediting Agencies, 92 Administration and Faculty, 7-19 Administrators, University, 13 Alumni, 43-50 Alumni Association Board of Directors, 44 Alumni Awards, 44 Alumni by Primary School, Sex and Class, 46-47 Alumni Clubs, 44 Alumni Donors by Primary School and Class, 48 - 49Alumni, Comparative Regional Analysis, 45 Alumni, Geographic Analysis by State, 45 Applications, Acceptances and Enrollment, Freshmen, 22 Applications, Acceptances and Enrollment, Transfer Students, 24 Archives, 77 Association Memberships, 92 Athletics, 79-85 Board of Trustee Membership, 9 Boston College Profile, 5 Boston College Properties, 56 Boston College, A Brief History, 3 Building Use, Summary, 59 Buildings, Boston College, 54-55 Buildings and Grounds (See Physical Plant) Campus Maps, 96-97 Chairmen and Chairwomen, Department, 12 Chart of Administration, 8 Classrooms, 59 Contract and Grant Awards, 66-68 **Counseling Services**, 41 Deans, Academic, 12 Degrees Conferred at Boston College, Types, 91 Degrees Conferred, Undergraduate, 35-37 Degrees Conferred, Undergraduate and Graduate, 38 Department Chairmen and Chairwomen, 12 Development Office Annual Report, 50 **Dining Facilities**, 58 Donors by Giving Club, 50 Dormitories (See Residence Halls) Enrollment, Evening College, 30 Enrollment, Full-Time Equivalent, 29 Enrollment, Full-Time Freshmen by Year and Sex, 22 Enrollment, Graduate and Undergraduate, Full- and Part-Time, 25 Enrollment, Graduate by School, 26 Enrollment, Graduate, by Degree Program and Discipline, 27 Enrollment, Minority Students, 34

Enrollment, Undergraduate by School, 26 Enrollment, Undergraduate Day and Evening and Graduate, 25 Enrollment, Veterans, 34 Evening College Enrollment, 30 Facility Capacities, 57 Faculty, Administration and, 7-19 Faculty, Average Compensation by Rank, 19 Faculty, by Highest Earned Degree and Rank, 17 Faculty, by Highest Earned Degree and Sex, 17 Faculty, by Rank and Sex, 17 Faculty, by School and Rank, 15 Faculty, by School and Sex, 16 Faculty, by School and Tenure Status, 16 Faculty, Full-Time Equivalent by School, 15 Faculty, Full-Time, Graduate Assistants, Teaching Fellows, 18 Finance, 63-69 Financial Aid, Undergraduate and Graduate, 39 Financial Operations, Highlights, 64 Foreign Student and Scholar Statistics, 32 Foreword, 1 Founder of Boston College, 88 Freshmen Applications, Acceptances and Enrollment, 22 Freshmen Enrollees, SAT Averages by Class, 22 Freshmen, Full-Time, Enrollment by Year and Sex. 22 Freshmen, Geographic Distribution, 23 Full-Time Equivalent Enrollment, 29 General Information, 87-94 Geographic Distribution of Students, Graduate and Undergraduate, 31 Geographic Distribution, Freshmen, 23 Gifts to the University, 50 Graduate Assistants, Teaching Fellows, Full-Time Faculty, 18 Graduate Enrollment by Degree Program and Discipline, 27 Graduate Enrollment by School, 26 Graduate Enrollment by Sex, 28

Enrollment, Summer Session, 29

Institution and Sex, 24

Sex, 28

Enrollment, Transfer Students, 24

Enrollment, Transfer Students by Previous

Enrollment, Undergraduate and Graduate by

Graduate Enrollment, Full- and Part-Time, 25

Health Services, 40 History, Boston College, 3 Honorary Degrees Awarded, 89–91 Honorary Degrees Granted, 91

Infirmary, 40 International Student and Scholar Statistics, 32 Language Laboratory, 77 Libraries, 71–77 Library Circulation Statistics, 74 Library Expenditures, 74 Library Holdings, 74 Library Special Collections, 76

Maps, Campus, 96–97 Minority Student Enrollment, 34

Officers of the University, 11 Offices, 58 Organization Chart, Administration, 8

Personnel, Professional, Administrative and Support Staff, 14
Physical Plant, 53–61
Presidents of Boston College, 88
Professional, Administrative, and Support Staff Personnel, 14
Profile, Boston College, 5
Properties, Boston College, 56

Residence Hall Capacities, 60

SAT Averages by Class, Freshmen Enrollees, 22 Sources of Fact Book Information, 94 Special Collections, 76 Sports Participation Levels, 81 Sports Records, 83 Sports Schedules, 84-85 Students, 21-41 Summer Session Enrollment, 29 Teaching Fellows, Full-Time Faculty, Graduate Assistants, 18 Transfer Students, Applications, Acceptances and Enrollment, 24 Transfer Students, Enrollment by Previous Institution And Sex, 24 Trustee Associate Membership, 10 Trustee Membership, Board of, 9 Trustees of Boston College, 8 Tuition and Fees, 65 Undergraduate and Graduate Degrees Conferred, 38 Undergraduate and Graduate Financial Aid, 30 Undergraduate Degrees Conferred, 35-37 Undergraduate Enrollment by School, 26 Undergraduate Enrollment by Sex, 28 Undergraduate Enrollment, Full- and Parttime, 25 University Administrators, 13 University Archives, 77

University Counseling Services, 41

Veterans Enrolled at Boston College, 34

