

Boston College FACT BOOK 1981 - 1982



BOSTON COLLEGE FACT BOOK TABLE OF CONTENTS

	Page
	Foreword
	Boston College — A Brief History
	Boston College Profile
١.	ADMINISTRATION AND FACULTY
	Trustees of Boston College, December, 1972 — September, 1983
	Chart of Administration
	Board of Trustees
	Trustee Associate Membership
	Officers of the University
	Academic Deans
	University Administrators
	Department Chairmen and Chairwomen
	Professional, Administrative and Support Staff Personnel
	Faculty:
	- by School and Rank 10
	- Full-Time Equivalent by School
	- by School and Tenure Status
	- by School and Sex
	- by Highest Earned Degree and Rank
	- by Highest Earned Degree and Sex
	- by hank and Sex
	rull-Time Faculty, Graduate Assistants, Teaching Fellows:
	- by School and Department
	Average Faculty Compensation:
	— by Rank, AAUP Category I, 1981-82
	Boston College Faculty — For Six Years Ended June 30, 1982
	STUDENTS
	Freshman Enrollment by Year and Sex (Full-Time)
	Freshman Enrollees — SAT Average by Class
	Freshman Applications, Acceptances and Enrollment (Full-Time)
	Class of 1986 Applications and Enrollees — Geographic Distribution
	Undergraduate Transfer Students:
	- Applications, Acceptances and Enrollment (Full-Time)
	by Type of Previous Institution and Sex
	Enrollment:
	Graduate and Undergraduate, Full- and Part-Time
	Undergraduate, Day and Evening, and Graduate
	- Undergraduate, by School
	- Graduate, by School
	- Graduate, by Degree Program and Discipline
	Undergraduate and Graduate, by Sex
	— Full-Time Equivalent
	— Evening College
	- Summer Session

			Page
	 Geographic Distribution of Students, 	1981	23
		1982	
	 International Students and Scholars, 		
		***************************************	25

	- Veteran Enrollment 1997 92		. Z/
		***********************************	. 27
	Undergraduate Degrees Conferred:		
		•••••	
	- by School and by Major		30
		erred by Degree and Sex	31
	Undergraduate and Graduate Financial Aid:		
	Dollars		32
	Health Services		33
	University Counseling Services		33
III.	ALUMNI	•	
••••			
	Boston College Alumni Clubs		36
	Alumni Association Board of Directors, 198	2-83	36
		Class	
	Alumni Donors by Primary School and Class	s	40
	Boston College Fund, 1981-82		42
	Individual Donors by Giving Club	*******************************	42
IV.	PHYSICAL PLANT		
	•		
	Map — Weston Observatory		46
	Boston College Properties	• • • • • • • • • • • • • • • • • • • •	47
	Buildings Related to Boston College Operati	ion	48
	Summary of Building Use		49
	Classrooms	·	. 50

	Facility Capacities	***************************************	51
	Residence Hall Capacities	*************************************	52
			. JŁ
V.	FINANCE		
			- 4
	Engineers of Financial Operations		54
	⊓.c.F.A. Bong issues		54

	r	age-
	Tuition and Fees — For the Eight Years Ended June 30, 1983 Tuition Restated in 1967 Dollars Contracts and Grants, Source and Application Summary, Contract and Grant Awards Selected Contract and Grant Awards	56 56 57
VI.	LIBRARIES	
	Libraries Expenditures for Library Materials Holdings by Individual Libraries Circulation Statistics Special Library Services Special Collections	. 62 . 62 62 63
VII.	ATHLETICS	
	Varsity Sports Club Sports Intramurals Unstructured Recreation and Lessons Varsity Sports Records Varsity Football Schedules, 1982-85 Varsity Hockey Schedule, 1982-83 Varsity Basketball Schedule, 1982-83	69 69 70 70
VIII.	GENERAL INFORMATION Honorary Degrees Honorary Degrees Awarded, 1952-82 Founder and Presidents Types of Degrees Conferred Accreditation and Memberships of the University Academic Department Locations Sources	75 78 79 79
	Apadamia Calanda	

FOREWORD

The Boston College Fact Book is a summary of significant statistics gathered from various sources throughout the University. Once again, we wish to extend sincere thanks and appreciation for the excellent cooperation and assistance received from these many sources.


The purpose of the *Fact Book* is to produce a single-source publication and reference document touching upon and integrating all aspects of the institution's people and its operations. We do wish to point out to all users that the information presented herein was compiled at a specific time — August-October, 1982 — to reflect the Academic Year 1981-1982. This year we have also been able to include the most current enrollment statistics for 1982-83, as of October 7, 1982. Other new data has been incorporated into the appropriate sections.

The majority of the information is extracted from management reports produced on a regular basis by the various source offices. When reviewing the figures presented we advise you to always note the time frame referenced in the individual tables.


We continue our efforts to make the *Fact Book* as current as possible, as well as an historical overview. Ideas for improvements and suggestions for additional data are encouraged.

Office of the Financial Vice President and Treasurer

November, 1982



The original arrangement of the buildings at the old Boston College. Photographed sometime before 1875 by Oliver Wendell Holmes.



The Recitation Building (Gasson Hall) on the Lawrence reservoir, circa 1914.

BOSTON COLLEGE

A Brief History

Boston College was founded by the Society of Jesus in 1863, and is one of twenty-eight Jesuit colleges and universities in the United States. With three teachers and twenty-two students, the school opened its doors on September 5, 1864. While it remained a small liberal arts college, the faculty was predominantly Jesuit, but today's full-time faculty is comprised of 41 Jesuits and over 500 lay men and women. Part-time faculty positions are held by 22 Jesuits, in addition to 21 Jesuit members of the university administration.

Originally located on Harrison Avenue in the South End of Boston, where it shared quarters with the Boston College High School, the College outgrew its urban setting toward the end of its first fifty years. A new location was selected in Chestnut Hill, then almost rural, and four parcels of land were acquired in 1907. A design competition for the development of the campus was won by the firm of Maginnis and Walsh, and ground was broken on June 19, 1909, for the construction of Gasson Hall. It is located on the site of the Lawrence farmhouse, in the center of the original tract of land purchased by Father Gasson, and is built largely of stone taken from a quarry which occupied part of the sites of Devlin, Higgins, and Cushing Halls. The foundations were blasted out of solid ledge. Because of its historic value, Gasson was completely restored in 1976 in order to preserve its familiar Gothic spires for future generations of students and alumni.

Later purchases doubled the size of the property, with the addition of the upper campus in 1941, and the lower campus with the purchase of the Lawrence Basin and adjoining land in 1949. In 1974 Boston College acquired Newton College of the Sacred Heart, a mile-and-a-half from the main campus. With fifteen hand-some Georgian buildings standing in a park-like estate of forty acres, it is now the site of the Boston College Law School, as well as several academic departments, and dormitories housing over 800 freshmen and sophomores.

Though incorporated as a University since its beginning, it was not until its second half-century that Boston College began to fill out the dimensions of its University charter. The Summer Session was inaugurated in 1924; the Graduate School of Arts and Sciences in 1925; the Law School, 1929; the Evening College, 1929; the Graduate School of Social Work, 1936; the College of Business Administration, 1938. The latter, along with its Graduate School established in 1957, is now known as the School of Management. The Schools of Nursing and Education were founded in 1947 and 1952, respectively. Weston Observatory, founded in 1928, was accepted as a Department of Boston College in 1947, offering courses in geophysics and geology to graduate students.

In 1927 Boston College conferred one earned bachelor's degree and fifteen master's degrees on women through the Extension Division, the precursor of the Graduate School of Arts and Sciences, the Evening College, and the Summer Session. Today's women students comprise more than 57 percent of the University's enrollment, and 38 percent of a total alumni body of almost 78,000.

Now the fourth largest private university in New England, with full- and part-time enrollment of over 14,000, Boston College consists of eleven schools, colleges, and institutes offering thirteen degree programs and one certification program.

BOSTON COLLEGE PROFILE

ADMISSIONS (Class of 1986)	
Applicants	12,110
Enrollees Men	(946)
Women	(1,242)
Total Freshman Class	2,188
ENROLLMENT — (Full- and Part-Time 1982-83)	
Undergraduate	10,529 3,540
Graduate Total Enrollment	14,069
FACULTY (1981-82)	,
Full-Time Faculty	558
Part-Time Faculty (FTE)	128
Teaching Fellows Graduate Assistants	100 370
PROFESSIONAL, ADMINISTRATIVE AND SUPPORT STAFF (July, 1982) Total Administrative/Professional Staff	525
& Sponsored Research Total Secretarial/Clerical	477
& Sponsored Research	210
Total Physical Plant Positions General Service	219 233
DEGREES CONFERRED (1982)	
Undergraduate	2,265
Graduate & Professional	1,125
Total Degrees Conferred	3,390
ALUMNI (August, 1982)	77,942
LIBRARIES — (Total Holdings) — Volumes (1982)	914,033
PHYSICAL PLANT (Fali, 1982)	
Acres (owned properties)	110.60
Chestnut Hill Campus Newton Campus	40.20
Other	9.62
Total Acres	160.42
Buildings (utilized properties)	33
Administrative/Academic Student Housing	23
Other	23 <u>23</u>
Total Buildings	79
FINANCE (1981-82)	
Revenues	\$107,700,000 \$107,500,000
Expenditures and Transfers	\$107,500,000

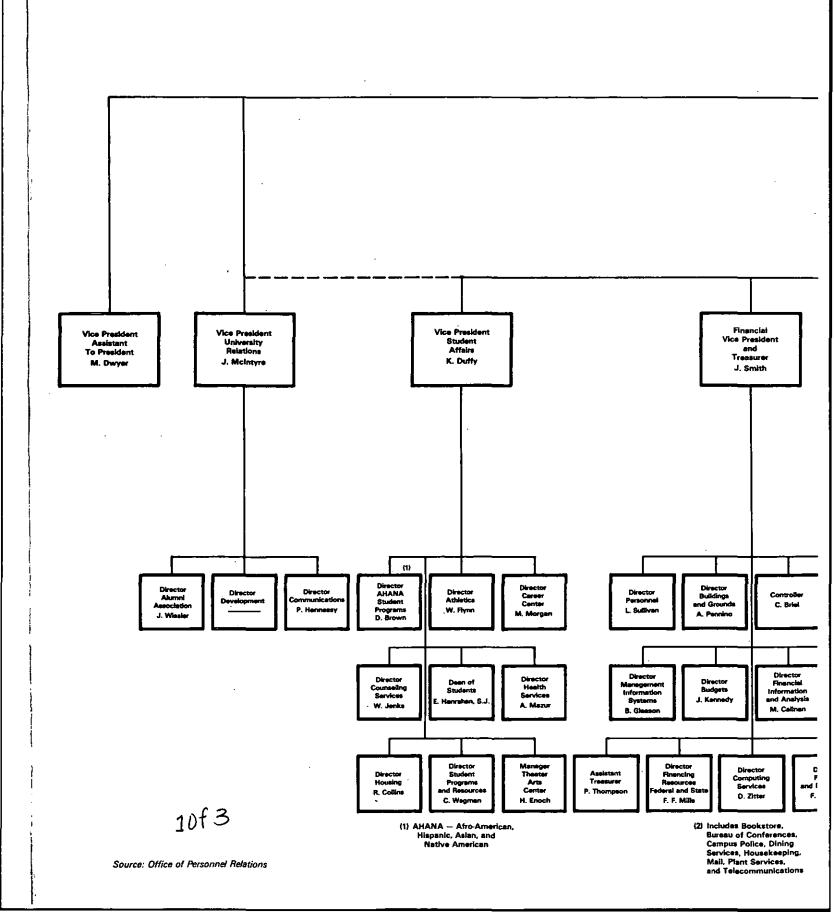
ADMINISTRATION & FACULTY

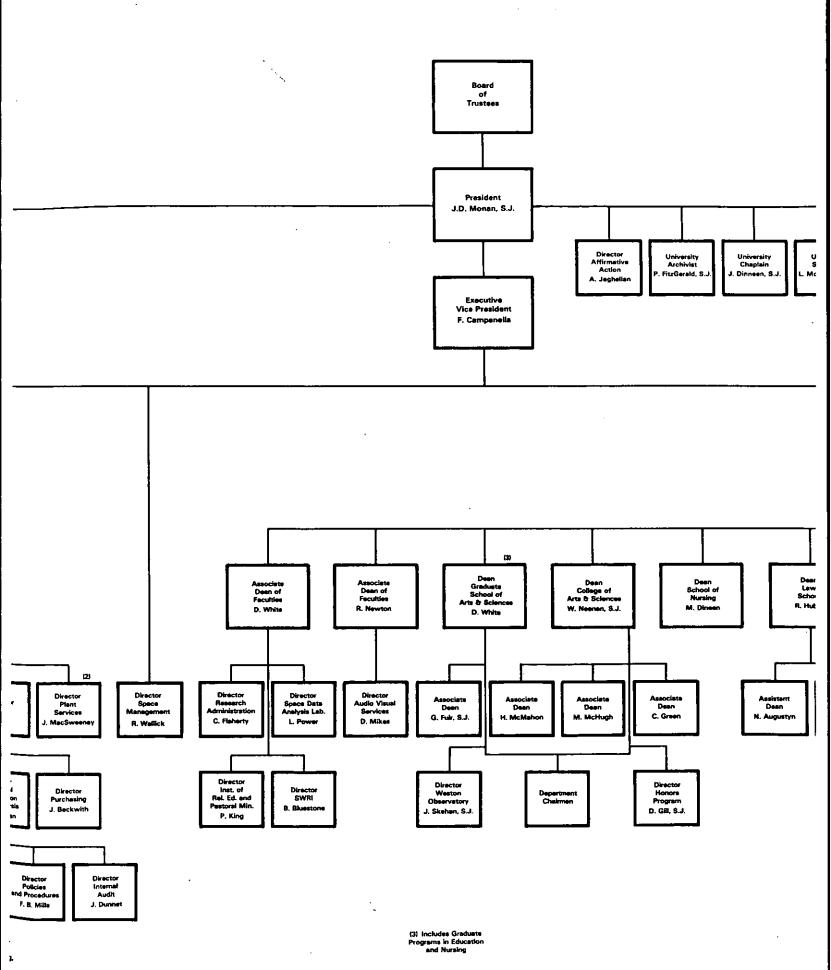


TRUSTEES OF BOSTON COLLEGE DECEMBER, 1972 THROUGH SEPTEMBER, 1983

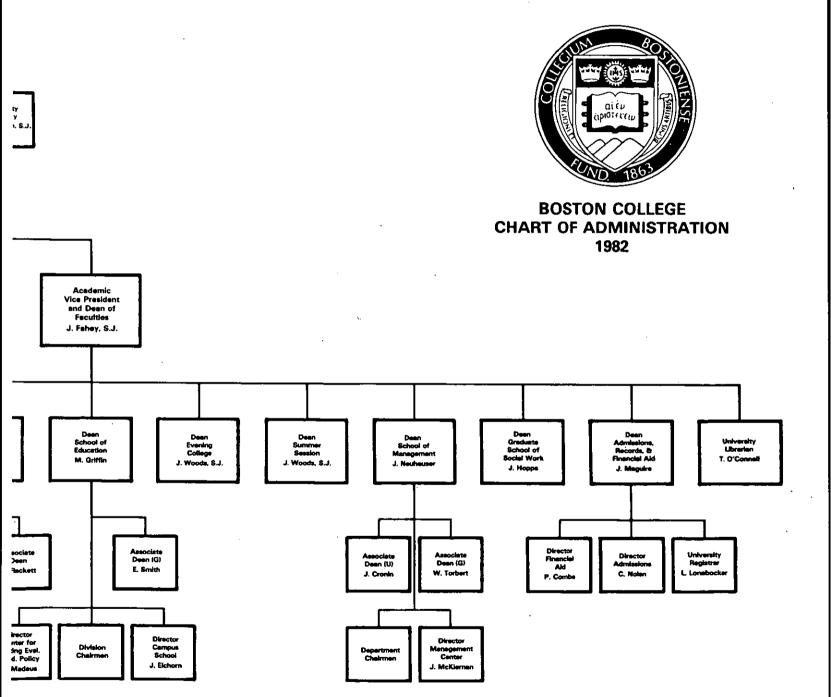
	1975-83	Francis C. Mackin, S.J.	1972-78,
Joseph F. Abely, Jr.	1972-73	, , , , , , , , , , , , , , , , , , , ,	1980-84
Raymond C. Baumhart, S.J.		Joseph E. McCormick, S.J.	1977-85
Geoffrey T. Boisi	1981-85	John G. McElwee	1978-86
Milton C. Borenstein	1979-83 1972-73	Leo J. McGovern, S.J.	1974-77
Joseph G. Brennan	1972-73	James T. McGuire	1982-86
William L. Brown	1980-84	John J. McMullen	1978-86
Wayne A. Budd		William W. Meissner, S.J.	1979-83
Robert F. Byrnes	1972-73	Robert A. Mitchell, S.J.	1972-80,
Donald R. Campion, S.J.	1980-84 1972-74	(tobott / tt //tttoria; / a to .	1982-86
Wallace E. Carroll	· · · · ·	J. Donald Monan, S.J.	1972-
John M. Cataldo	1978-86	Thomas M. Moran	1980-84
James F. Cleary	1972-80,	Diane J. Morash	1977-81
	1982-86	Robert J. Morrissey	1980-84
William F. Connell	1974-86 1979-83	Giles E. Mosher, Jr.	1972-78
John M. Connors, Jr.	1972-79	Emma Jeanne Mudd	1981-85
Joseph F. Cotter	4030 75	Michael E. Murphy	1980-84
James H. Coughlin, S.J.	. 1972-75	David S. Nelson	1972-78,
John F. Cunningham	1982-86	David S. Noison	1979-83
George L. Drury, S.J.	1977-85	Walter J. Neppl	1981-85
Francis Dubreuil	1972-73	Francis Nicholson, S.J.	1972-76
Joseph P. Duffy, S.J.	1982-86	William J. O'Halloran, S.J.	1972-78
Christopher Duncan	1972-73	Joseph A. O'Hare, S.J.	1973-81
Joseph R. Fahey, S.J.	1972-79,	Robert J. O'Keefe	1974-82
	1981-82	Adrian O'Keeffe	1972-73
John T. Fallon	1972-78	James P. O'Neill	1973-85
Joseph A. Fitzmyer, S.J.	1972-73	Thomas P. O'Neill, Jr.	1972-84
Stephen E. Fix	1976-80	Cornelius W. Owens	1972-80
Thomas J. Flanagan	1979-83	John W. Padberg, S.J.	1975-83
Thomas J. Flatley	1978-86	John P. Reboli, S.J.	1972-75
Maureen Foley	1973-77		1980-84
Jean Ford, R.S.C.J.	1974-77	Clare A. Schoenfeld Joseph L. Shea, S.J.	1972-77
Thomas J. Galligan, Jr.	1972-80	•	1976-82
Thomas J. Gibbons, S.J.	1975-83	Daniel J. Shine, S.J.	1977-85
Avram J. Goldberg	1972-78	Helen M. Stanton	1978-86
Eli Goldston	1972-74	Robert J. Starratt, S.J.	1977-85
Patricia A. Goler	1972-80	Sandra J. Thomson	1981-85
Anne P. Jones	1977-85	Joseph F. Turley	1978-86
William J. Kenealy, S.J.	1972-74	Thomas A. Vanderslice	1972-80
Edward M. Kennedy	1976-83	Michael P. Walsh, S.J.	1978-82
Mary M. Lai	1972-79	An Wang	1973-76
T. Vincent Learson	1974-76	Thomas J. Watson, III	
S. Joseph Loscocco	197 2 -77	Thomas J. White	1972-76
John Lowell	1972-79	Vincent C. Ziegler	1972-78
Joseph F. MacDonnell, S.J.	1973-81		

Source: President's Office





2 of 3



BOARD OF TRUSTEE MEMBERSHIPT 1982-83

Joseph F. Abely, Jr., '50

Vice Chairman of the Board

R.J. Reynolds Industries, Inc.

Geoffrey T. Boisi, '69 General Partner Goldman Sachs & Company

Milton C. Borenstein, '35

President

Sweetheart Paper Products Co.

Wayne A. Budd, '63 Partner Budd, Reilly & Wiley

Donald R. Campion, S.J. Secretary for Communication Jesuit Conference

John M. Cataldo, '44

President

National Freight Traffic Service

James F. Cleary, '50

Managing Director

Blyth Eastman Paine Webber, Inc.

William F. Connell*, '59

Chairman of the Board and President

Ogden Food Service Corporation

John M. Connors, Jr., '63

President

Hill, Holliday, Connors, Cosmopulos, Inc.

John F. Cunningham, '64
Executive Vice President
Wang Laboratories, Inc.

George L. Drury, S.J., '45, M.A. '46, M.S. '49, M.S. '58

Director of Retreats

Eastern Point Retreat House

Joseph P. Duffy, S.J., '50, M.A. '51 Rector of the Jesuit Community Boston College

Thomas J. Flanagan, '42

President

Pan Am World Services, Inc.

Thomas J. Flatley
President
The Flatley Company

Thomas J. Gibbons, S.J.*, '53, M.A. '54, S.T.L. '61

Principal

Boston College High School'

Anne P. Jones,* '58, J.D. '61
Commissioner
Federal Communications Commission

The Honorable Edward M. Kennedy, LL.D. '66 (Hon.) United States Senator Francis C. Mackin, S.J.*, M.A. '53 Vice President: Westchester Fordham University

Joseph E. McCormick, S.J., M.A. '46

Director for Vocations

Society of Jesus of New England

John G. McElwee, J.D. '50 Chairman and Chief Executive Officer John Hancock Mutual Life Insurance Co.

James T. McGuire '39

President and Chief Executive Officer

Canteen Corporation

John J. McMullen

Chairman of the Board

John J. McMullen Associates, Inc.

William W. Meissner, S.J. Professor of Clinical Psychiatry Harvard Medical School

Robert A. Mitchell, S.J.

President

University of Detroit

J. Donald Monan, S.J.*

President

Boston College

Thomas M. Moran, '48
Vice President
Charter Oil Company

Robert J. Morrissey, '60

Partner

Withington, Cross, Park & Groden

Emma Jeanne Mudd Boston College Parent

Michael E. Murphy, '58

Executive Vice President and Chief Financial and
Administrative Officer

Consolidated Foods Corporation

The Honorable David S. Nelson*, '57, J.D. '60, LL.D. '79 (Hon.)

United States District Judge

Walter J. Neppl Vice Chairman of the Board (retired) J.C. Penney Co., Inc.

James P. O'Neill*, '42
Executive Vice President (retired)
Xerox Corporation

The Honorable Thomas P. O'Neill, Jr., '36, LL,D. '73 (Hon.)

Speaker of the House of Representatives

John W. Padberg, S.J.

President

Weston School of Theology

Clare A. Schoenfeld, '72 Systems Liaison J. Aron & Company

†Only Boston College degrees listed. *Executive Committee Member Helen M. Stanton, M.S.W. '43 Boston College Alumna

Robert J. Starratt, S.J., '59, M.A. '60 Director

> Commission on Research and Development Jesuit Secondary Education Association

*Executive Committee Member Source: President's Office

Sandra J. Thomson, M.D., '58 (Newton College)

Department of Orthopaedic Surgery

Children's Hospital Medical Center

Joseph F. Turley
President and Chief Operating Officer
The Gillette Company

Thomas A. Vanderslice*, '53

President and Chief Operating Officer

General Telephone & Electronics Corporation

TRUSTEE ASSOCIATE MEMBERSHIPT 1982-83

William L. Brown

President

Bank of Boston Corp.

Joseph F. Cotter, '49

Executive Vice President and
Comptroller

The Sheraton Corporation

John T. Fallon

Chairman of the Board and Chief Executive Officer R.M. Bradley, Inc.

Thomas J. Galligan, Jr., '41, D.B.A. '75 (Hon.)

Chairman of the Board and Chief Executive Officer

Boston Edison Company

Avram J. Goldberg

President and Chief Executive Officer

The Stop & Shop Companies, Inc.

Patricia A. Goler, M.A. '51, Ph.D. '57

Dean of the College of Liberal Arts

University of Lowell

Mary M. Lai
Treasurer
Long Island University

†Only Boston College degrees listed. Source: President's Office S. Joseph Loscocco, '43 President Naukeag Hospital

John Lowell Welch & Forbes

Joseph F. MacDonnell, S.J., '52, M.A. '59, S.T.B. '62 Associate Professor of Mathematics Fairfield University

Giles E. Mosher, Jr., '55

Chairman of the Board and President
Baybank/Middlesex

Joseph A. O'Hare, S.J. Editor-in-Chief America Magazine

Robert J. O'Keefe, '51 Senior Vice President American Security Bank N.A.

Cornelius W. Owens, '36, LL.D. '68 (Hon.)

Executive Vice President (retired)

American Telephone & Telegraph Co.

OFFICERS OF THE UNIVERSITY FALL 1982

President
Executive Vice President
Vice President of Student Affairs
Vice President, Assistant to the President
Academic Vice President and Dean of Faculties
Secretary of the University
Vice President for University Relations
Financial Vice President and Treasurer

J. Donald Monan, S.J.
Frank B. Campanella
Kevin P. Duffy
Margaret A. Dwyer
Joseph R. Fahey, S.J.
Leo J. McGovern, S.J.
James P. McIntyre
John R. Smith

ACADEMIC DEANS FALL 1982

Admissions, Records and Financial Aid John J. Maguire, Dean

Faculties

Robert R. Newton, Associate Dean Donald J. White, Associate Dean

The College of Arts and Sciences
William B. Neenan, S.J., Dean
Carol Hurd Green, Associate Dean
Marie M. McHugh, Associate Dean
Henry J. McMahon, Associate Dean

The Evening College of Arts, Sciences and Business Administration James A. Woods, S.J., Dean

The Graduate School of Arts and Sciences
Donald J. White, Dean
George R. Fuir, S.J., Associate Dean

The School of Education
Mary D. Griffin, Dean
Edward B. Smith, Associate Dean

The Law School
Richard G. Huber, Dean
John M. Flackett, Associate Dean
Noel J. Augustyn, Assistant Dean

The School of Management
John J. Neuhauser, Dean
Justin C. Cronin, Associate Dean
William B. Torbert, Associate Dean

The School of Nursing Mary A. Dineen, Dean

The Graduate School of Social Work
June G. Hopps, Dean

The Summer Session
James A. Woods, S.J., Dean

Source: Office of Personnel Relations

Note: Administrative positions listed on pages 6 and 7 are limited to those reflected on the Chart of Administration, page 3.

UNIVERSITY ADMINISTRATORS FALL 1982

Director, Admissions
Charles S. Nolan

Director, Affirmative Action
Alice Jeghelian

Director, AHANA, Student Programs

Donald Brown

Executive Director, Alumni Association John F. Wissler

University Archivist
Paul A. FitzGerald, S.J.

Director, Athletics
William J. Flynn

Director, University Audio-Visual Services
Donald Mikes

Director, University Budgets
James P. Kennedy

Director, Buildings and Grounds
Alfred G. Pennino

Director, Campus School
John R. Eichorn

Director, Career Center Marilyn S. Morgan

University Chaptain
John A. Dinneen, S.J.

Director, Communications
Paul J. Hennessy

Director, Computing Services

Donald S. Zitter

Controller

Catherine H. Briel

Director, University Counseling Services Weston M. Jenks, Jr.

Director, Development
Open

Director, Financial Aid
Paul C. Combe

Director, Financial Information and Analysis
Michael T. Callnan

Director, Financing Resources, Federal and State Francis F. Mills

Director, Health Services
Arnold F. Mazur, M.D.

Director, Honors Program, College of Arts & Sciences David H. Gill, S.J. Director, Housing Richard E. Collins

Director, Internal Audit
John Dunnet

University Librarian
Thomas F. O'Connell

Director, Management Center
John McKiernan

Director, Management Information Systems
Bernard W. Gleason, Jr.

Director, Personnel Leo V. Sullivan

Director, Plant Services
Joseph F. MacSweeney

Director, University Policies and Procedures Fred B. Mills, Jr.

Director, Purchasing
John D. Beckwith

University Registrer
Louise M. Lonabocker

Director, Religious Education and Pastoral Ministry Philip R. King

Director, Research Administration
Charles F. Flaherty

Director, Social Welfare Research Institute
Barry A. Bluestone

Director, Space Data Analysis Laboratory Leo F. Power, Jr.

Director, Space Management Roderick G. Wallick

Dean of Students
Edward J. Hanrahan, S.J.

Director, Student Programs and Resources
Carole L. Wegman

Director, Center for Testing Evaluation and Educational Policy George F. Madaus

Manager, Theater Arts Center
Howard Enoch

Assistant Treasurer
Philip C. Thompson

Director, Weston Observatory James W. Skehan, S.J.

Source: Office of Personnel Relations

DEPARTMENT CHAIRMEN AND CHAIRWOMEN FALL 1982

Accounting

Administrative Sciences

Biology

Chemistry

Classical Studies

Computer Sciences

Economics

English

Finance

Fine Arts

Geology and Geophysics

Germanic Studies

History

Law

Marketing

Mathematics

Organizational Studies

Philosophy

Physics

Political Science

Psychology

Romance Languages and Literatures

Slavic and Eastern Languages

Sociology

Speech Communication and Theater

Theology

Louis S. Corsini

Mary L. Hatten

Jonathan J. Goldthwaite

Jeong-Long Lin

Eugene W. Bushala

Peter Kugel

H. Michael Mann

Joseph A. Appleyard, S.J.

Jerry A. Viscione

Michael W. Mulhern

John C. Hepburn

Christoph Eykman

Alan Rogers

Alfred E. Sutherland

Michael P. Peters

Paul R. Thie

James L. Bowditch

Joseph F.X. Flanagan, S.J.

Rein A. Uritam

David Manwaring

Randolph Easton

Vera G. Lee

Michael J. Connolly

Michael A. Malec

Donald Fishman

Ernest L. Fortin (Acting)

Source: Office of the Academic Vice President

PROFESSIONAL, ADMINISTRATIVE AND SUPPORT STAFF PERSONNEL JULY 1982

	Full	-Time	Open	Total	Part		Open	Total
	Men	Women	Positions	Positions	Men	Women	Positions	Positions
Professional/Administrative					}			
Dean of Faculties	44	46	2	92	10	4	4	110
Business/Finance	71	39	2	32 112	1 10	2	*	115
Student Affairs	47	30	2	79	24	13	9	125
University Relations	20	8	1	79 29	2	1	_	32
President's Office	3	3		6			_	6
Chaplain's Office	5	4	_	9	\	_	_	9
Executive Vice President	2	-	_	2	_	_	_	2
Libraries	16	22	_	38	1	1	_	40
	10	22	_	30	i '	•	-	40
Subtotal Professional/	200	450	7		-		13	400
Administrative	208	152	/	367	38	21	13	439
Sponsored Research	58	12	-	70	8	8	-	86
Total Professional/								
Administrative and					١ ـــ		_	<u> </u>
Sponsored Research	266	164	7	437	46	29	13	525
Secretary/Clerical	25	265	15	305	2	38	3	348
Libraries	23	39	4	66	2	7	-	75
Subtotal Secretary/Clerical	48	304	19	371	4	45	3	423
Sponsored Research		001		0,,	· '		•	
(Includes Research					}			
Assistants)	10	28	-	38	2	14	-	54
Total Secretary/Clerical				•	1			
and Sponsored Research	58	332	19	409	6	59	3	477
Physical Plant Personnel								}
Grounds	30	1	1	32	2	_	_	34
Tradespeople	44	-	-	44] _	_	-	44
Housekeeping	91	13	6	110	2	1	-	113
Mailroom	10	2	_	12	-	2	-	14
Switchboard	1	7	_	8	з	3.	-	14
Total Physical Plant	176	23	7	206	7	6	_	219
Campus Police	35	3		38		 -		38
Gate Attendants	10	-	2	12	5	_	_	17
Dining Department	69	39	_	· 115	5	8	-	128
General Service	17	3	2	22	21	6	1	50
Total General Service	131	45	11	187	31	14	1	233
4					i			l

^{*}The totals represent all of the authorized and budgeted positions for the above classifications as of July 1982. Source: Office of Personnel Relations

FACULTY

FACULTY BY SCHOOL AND RANK 1981-82

	Pro	ofessor %	As	sociate %	As	sistant %	Ins	tructor %	То	tal
School	No.	Faculty	No.	Faculty	No.	Faculty	No.	Faculty	No.	%
Arts & Sciences	80	24	147	44	93	28	12	4	332	100
Education	18	36 ·	16	32	11	22	5	10	50	100
Management	12	20	23	36	16	25	12	19	63	100
Nursing	2	3	21	35	22	36	16	26	61	10
Law	17	52	4	12	8	24	4	12	33	10
Social Work	4	21	11	58	1	5	3	16	19	10
Total	133	24	222	40	151	27	52	9	558	10

Source: Office of the Academic Vice President

FULL-TIME EQUIVALENT FACULTY BY SCHOOL* 1981-82

	Full-1	Гime	FTE of Pa	art-Time	Total FTE Faculty	
School	No.	%	No.	%	No.	%
Arts & Sciences	332	60	80	62	412	60
Education	50	9	12	9	62	9
Management	63	11	10	8	73	11
Nursing	61	11	12	9	73	11
Law	33	6	7	6	40	5
Social Work	19	3	7	6	26	4
Total		100	128	100	686	100

^{*}Method of computation: three courses equals one full-time faculty member.

Source: Office of the Academic Vice President

NOTE: Figures representing full-time faculty do not include the following: full-time academic administrators or directors, teaching fellows, special contracts; part-time academic administrators or staff.

Graduate faculty of the Departments of Education and Nursing of the Graduate School of Arts and Sciences are included in tables with their respective schools.

FACULTY BY SCHOOL AND TENURE STATUS 1981-82

	Te	enured %	Non	Tenured %	То	tal
School	No.	Faculty	No.	Faculty	No.	%
Arts & Sciences	246	74	86	26	332	100
Education	35	70	15	30	50	100
Management	30	48	33	52	63	100
Nursing	21	34	40	66	61	100
Law	18	55	15	45	33	100
Social Work	13	68	6	32	19	100
Total	363	65	195	35	558	100

Source: Office of the Academic Vice President

FACULTY BY SCHOOL AND SEX 1981-82

	Women		M	Men		%		
School	No.	%	No.	%	Total	Women	Men	
Arts & Sciences	58	37	274	68	332	17	83	
Education	14	9	36	9	50	28	72	
Management	7	5	56	14	63	11	89	
Nursing	60	38	1	1	61	98	2	
Law	7	5	26	6	33	21	- 79	
Social Work	9	6	10	2	19	47	53	
Total	155	100	403	100	558	28	72	

Source: Office of the Academic Vice President

FACULTY BY HIGHEST EARNED DEGREE AND RANK 1981-82

	Profe	ssor	Asso	ciate	Assis	tant	Instru	ctor	То	tal
Degree	No.	%	No.	%	No.	%	No.	%	No.	%
Doctorate	124	23	206	37	122	22	-	_	452	81
Masters	1	_	13	2	25	4	44	8	83	15
First Professional*	8	1	3	1	4	1	8	1	23	4
Total	133	24	222	40	151	27	52	9	558	100

^{*}Including LLB, JD, STB, PhL, and STL.

Source: Office of the Academic Vice President

FACULTY BY HIGHEST EARNED DEGREE AND SEX 1981-82

	Wor	nen	Me	en	Total		
Degree	No.	%	No.	%	No.	%	
Doctorate	92	59	360	89	452	81	
Masters	56	36	27	7	83	15	
First Professional*	7	5	16	4	23	4	
Total	155	100	403	100	558	100	

^{*}Including LLB, JD, STB, PhL, and STL.

Source: Office of the Academic Vice President

FACULTY BY RANK AND SEX 1981-82

	Woi	Women		Men		Total	
Rank	No.	%	No.	%	No.	%	
Professor	17	11	116	29	133	24	
Associate	61	39	161	40	222	40	
Assistant	53	34	98	24	151	27	
Instructor	24	16	28	7	52	9	
Total	155	100	403	100	 558	100	

Source: Office of the Academic Vice President

FULL-TIME FACULTY, GRADUATE ASSISTANTS, TEACHING FELLOWS BY SCHOOL AND DEPARTMENTS 1981-82

Arts & Sciences Biology 17 Chemistry 18 Classics 4 Economics 21 English 37 Fine Arts 12 Geology 9 German 4 History 33 Mathematics 22 Music 2 Philosophy 24 Physics 10 Political Science 18 Psychology 20 Romance Languages 14 Slavic/Eastern 4 Sociology 20 Speech 10 Theology 33 Arts & Sciences 332 Education 50	31 (No Gradu 34 (No Gradu 5 22 12 7	6 - - 15 10 uate Dept.) - uate Dept.) 15 7 uate Dept.)
Chemistry 18 Classics 4 Economics 21 English 37 Fine Arts 12 Geology 9 German 4 History 33 Mathematics 22 Music 2 Philosophy 24 Physics 10 Political Science 18 Psychology 20 Romance Languages 14 Slavic/Eastern 4 Sociology 20 Speech 10 Theology 33 Arts & Sciences 10 Total 332	40 - 17 7 (No Gradu 31 (No Gradu 5 (No Gradu 5 22 12 7	- 15 10 uate Dept.) - uate Dept.) 15 7
Classics 4 Economics 21 English 37 Fine Arts 12 Geology 9 German 4 History 33 Mathematics 22 Music 2 Philosophy 24 Physics 10 Political Science 18 Psychology 20 Romance Languages 14 Slavic/Eastern 4 Sociology 20 Speech 10 Theology 33 Arts & Sciences 10 Total 332	- 17 7 (No Gradu 31 (No Gradu 5 (No Gradu 5 22 12	uate Dept.) uate Dept.) 15 7 uate Dept.)
Economics 21 English 37 Fine Arts 12 Geology 9 German 4 History 33 Mathematics 22 Music 2 Philosophy 24 Physics 10 Political Science 18 Psychology 20 Romance Languages 14 Slavic/Eastern 4 Sociology 20 Speech 10 Theology 33 Arts & Sciences 332	7 (No Gradu 31 (No Gradu 34 - (No Gradu 5 22 12 7	uate Dept.) uate Dept.) 15 7 uate Dept.)
English 37 Fine Arts 12 Geology 9 German 4 History 33 Mathematics 22 Music 2 Philosophy 24 Physics 10 Political Science 18 Psychology 20 Romance Languages 14 Slavic/Eastern 4 Sociology 20 Speech 10 Theology 33 Arts & Sciences 332	7 (No Gradu 31 (No Gradu 34 - (No Gradu 5 22 12 7	uate Dept.) uate Dept.) 15 7 uate Dept.)
Fine Arts 12 Geology 9 German 4 History 33 Mathematics 22 Music 2 Philosophy 24 Physics 10 Political Science 18 Psychology 20 Romance Languages 14 Slavic/Eastern 4 Sociology 20 Speech 10 Theology 33 Arts & Sciences 332	(No Gradu 31 (No Gradu 34 - (No Gradu 5 22 12	uate Dept.) uate Dept.) 15 7 uate Dept.)
Geology 9 German 4 History 33 Mathematics 22 Music 2 Philosophy 24 Physics 10 Political Science 18 Psychology 20 Romance Languages 14 Slavic/Eastern 4 Sociology 20 Speech 10 Theology 33 Arts & Sciences 332	31 (No Gradu 34 (No Gradu 5 22 12 7	uate Dept.) 15 7 uate Dept.)
German History 33 Mathematics 22 Music Philosophy 24 Physics 10 Political Science 18 Psychology Romance Languages 14 Slavic/Eastern 4 Sociology Speech Theology 33 Arts & Sciences Total 332	(No Grade 34 - (No Grade 5 22 12 7	15 7 uate Dept.)
History 33 Mathematics 22 Music 2 Philosophy 24 Physics 10 Political Science 18 Psychology 20 Romance Languages 14 Slavic/Eastern 4 Sociology 20 Speech 10 Theology 33 Arts & Sciences Total 332	34 - (No Gradu 5 22 12 7	15 7 uate Dept.)
Mathematics 22 Music 2 Philosophy 24 Physics 10 Political Science 18 Psychology 20 Romance Languages 14 Slavic/Eastern 4 Sociology 20 Speech 10 Theology 33 Arts & Sciences Total 332	- (No Gradu 5 22 12 7	7 uate Dept.)
Music 2 Philosophy 24 Physics 10 Political Science 18 Psychology 20 Romance Languages 14 Slavic/Eastern 4 Sociology 20 Speech 10 Theology 33 Arts & Sciences Total 332	5 22 12 7	uate Dept.)
Philosophy 24 Physics 10 Political Science 18 Psychology 20 Romance Languages 14 Slavic/Eastern 4 Sociology 20 Speech 10 Theology 33 Arts & Sciences Total 332	5 22 12 7	
Physics 10 Political Science 18 Psychology 20 Romance Languages 14 Slavic/Eastern 4 Sociology 20 Speech 10 Theology 33 Arts & Sciences Total 332	22 12 7	20 - -
Political Science 18 Psychology 20 Romance Languages 14 Slavic/Eastern 4 Sociology 20 Speech 10 Theology 33 Arts & Sciences Total 332	12 7	- -
Psychology 20 Romance Languages 14 Slavic/Eastern 4 Sociology 20 Speech 10 Theology 33 Arts & Sciences Total 332	7	
Romance Languages 14 Slavic/Eastern 4 Sociology 20 Speech 10 Theology 33 Arts & Sciences Total 332	•	<u>_</u>
Slavic/Eastern 4 Sociology 20 Speech 10 Theology 33 Arts & Sciences Total 332		-
Sociology 20 Speech 10 Theology 33 Arts & Sciences 332	3	10
Speech 10 Theology 33 Arts & Sciences Total 332	1	1
Theology 33 Arts & Sciences Total 332	20	10
Arts & Sciences Total 332	(No Gradi	uate Dept.)
Total 332	5	-
**-		
Education 50	225	94
24021.01	96*	6
Law 33	-	_
Management 63	38	-
Nursing 61	_	-
Social Work 19		-

^{*}School of Education Graduate Assistants include 17 in Audio-Visual Services and 4 with the Institute of Religious Education and Pastoral Ministry.

Source: Office of the Academic Vice President; Dean of Graduate School of Arts and Sciences.

AVERAGE COMPENSATION BY RANK* AAUP CATEGORY I (9-MONTH EQUIVALENT) 1981-82

Rank	Boston College	All Combined Category	Church-Related
Professor	\$44,500	\$43,340	\$41,190
Associate	33,400	31,880	31,360
Assistant	25,900	26,030	25,210
Instructor	20,700	19,760	20,610

^{*}Includes salary and fringe benefits.

Sources: Office of the Academic Vice President; Academe, page 18, August, 1982.

BOSTON COLLEGE FACULTY AVERAGE COMPENSATION BY RANK*

Year	Professor	Associate	Assistant	Instructor
1976-77	\$29,800	\$23,300	\$18,900	\$16,300
1977-78	31,500	24,500	19,700	16,500
1978-79	34,100	26,000	20,700	15,900
1979-80	37,000	27,800	22,000	18,000
1980-81	40,700	30,500	24,500	19,400
1981-82	44,500	33,400	25,900	20,700
		·	<u> </u>	·

^{*}Includes salary and fringe benefits.

Source: Office of the Academic Vice President

STUDENTS



FULL-TIME FRESHMAN ENROLLMENT BY YEAR AND SEX

FRESHMAN ENROLLEES SAT AVERAGES BY CLASS

Fall	Enrollment Men Women	Total
1973 1974	913 874	1,787
1975	1,144 1,008 962 1,069	2,152 2,031
1976 1977	1,041 1,091 1,028 1,177	2,132 2,205
1978 1979	901 1,176 856 1,186	2,077 2,042
1980	927 1,244	2,171
1981 1982	796 1,148 946 1,242	1,944 2,188

Class	Verbal	Mathematical
1977	518	554
1978	515	548
1979	504	544
1980	511	550
1981	496	538
1982	509	544
1983	516	552
1984	512	55 5
1985	507	555
1986	506	54 9

Source: Admissions Office

Source: Admissions Office

FRESHMAN APPLICATIONS, ACCEPTANCES AND ENROLLMENT (FULL-TIME)

Fall	Applications	Acceptances	Acceptances % of Applications	Total Enrollment	Enrollment % of Acceptances	Enrollment % of Applications
1973	8,358	4,660	56	1,787	38	21
1974	8,377	4,964	59	2,152	43	26
1975	9,486	4,952	52	2,031	41	21
1976	10,848	5,548	51	2,132	38	20
1977	11,336	5,479	48	2,205	37	18
1978	12,411	4,821	39	2,077	43	17
1979	12,505	4,514	36	2,042	45	16
1980	12,640	4,389	35	2,171	49	17
1981	12,748	4,227	33	1,944	46	15
1982	12,110	5,233	43	2,188	42	18

Source: Admissions Office

NOTE: Freshman enrollments as reported herein are actual deposits received, on or before the deadline set by the Committee on Admissions, from students accepting the offer of admission extended by the University. Withdrawals may occur during the summer and the first two weeks in September.

Acceptance and enrollment figures reported are based on deposits received as of 5/30/82.

CLASS OF 1986 APPLICATIONS, ACCEPTANCES AND ENROLLEES GEOGRAPHIC DISTRIBUTION

State	Applications	Acceptances	Enrollees	State	Applications	Acceptances	Enrollees
Alabama	3	1	1	New Hampshire	208	71	29
Arizona	5	-	-	New Jersey	1,254	421	197
California	177	44	13	New Mexico	8	2	-
Colorado	34	9	_	New York	2,026	703	281
Connecticut	1,386	483	212	North Carolina	7	1	-
Delaware	32	13	9	North Dakota	1	-	-
District of Columbia	37	20	6	Ohio	150	44	19
Florida	150	50	19	Oklahoma	4	3	1
Georgia	13	4	1	Oregon	11	4	-
Hawaii	13	6	1	Pennsylvania	388	123	64
Idaho	2	-	-	Puerto Rico	108	43	15
Illinois	234	86	47	Rhode Island	385	154	74
Indiana	17	5	-	South Carolina	10	4	1
lowa	7	4	í	Tennessee	6	5	2 2
Kansas	5	3	1	Texas	44	9	2
Kentucky	6	1	1	Utah	4	-	-
Louisiana	9	3	1	Vermont	62	23	10
Maine	164	63	27	Virginia	100	32	13
Maryland	234	90	37	Virgin Islands	3	1	1
Massachusetts	4,218	2,466	1,030	Washington	17	10	2
Michigan	100	33	14	West Virginia	10	6	-
Minnesota	50	23	5	Wisconsin	44	18	8
Missouri	49	12	3	Wyoming	2	-	-
Montana	1	-	-	Foreign Nations	300	128	37
Nebraska	12	9	3	Ī			
				Total	12,110	5,233	2,188

Source: Admissions Office

UNDERGRADUATE TRANSFER STUDENT APPLICATIONS, ACCEPTANCES AND ENROLLMENT (FULL-TIME)

Fall*	Applications	Acceptances	Acceptances % of Applications	Total Enrollment	Enrollment % of Acceptances	Enrollment % of Applications
1978	2,252	508	23	300	59	13
1979	2,236	525	23	302	57	13
1980	2,066	619	30	379	61	18
1981	1,840	581	32	341	59	19
1982	1,617	660	41	375	57	23

Source: Admissions Office

UNDERGRADUATE TRANSFER STUDENT ENROLLMENT BY TYPE OF PREVIOUS INSTITUTION AND SEX

Fall*	2-Year Public	2-Year Private	4-Year Public	4-Year Private	Total	Men	Women	Total
1978	42	22	64	172	300	96	204	300
1979	33	11	95	163	302	114	188	302
1980	43	25	93	218	379	124	255	379
1981	26	47	74	194	341	131	210	341
1982	28	30	71	246	375	√ 130	245	375

^{*}Transfer enrollment typically increases 75-125 students second semester.

Source: Admissions Office

GRADUATE AND UNDERGRADUATE ENROLLMENT FULL AND PART-TIME

	Undergraduate						
Year	F.T.*	P.T.	Total	F.T.	P.T.	Total	Total
1973-74	7,774	967	8,741	2,005	1,635	3,640	12,381
1974-75	8,325	893	9,218	1,861	1,670	3,531	12,749
1975-76	8,749	1,095	9,844	1,881	1,820	3,701	13,545
1976-77	8,792	1,107	9,899	1,880	1,833	3,713	13,612
1977-78	9,066	1,221	10,287	1,837	1,844	3,681	13,968
1978-79	8,846	1,339	10,185	1,911	1,817	3,728	13,913
1979-80	8,842	1,480	10,322	1,845	1,810	3,655	13,977
1980-81	9,090	1,677	10,767	1,919	1,759	3,678	14,445
1981-82	8,980	1,667	10,647	1,921	1,598	3,519	14,166
1982-83	8,877	1,652	10,529	1,878	1,662	3,540	14,069

^{*}Includes full-time students in Evening College.

Source: Registrar

UNDERGRADUATE DAY AND EVENING AND GRADUATE ENROLLMENT

		Undergraduate	e	Graduate/	
Year	Day	Evening	Total	Professional	Total
1972-73	7,313	1,173	8,486	3,301	11,787
1973-74	7,543	1,198	8,741	3,640	12,381
1974-75	8,024	1,194	9,218	3,531	12,749
1975-76	8,463	1,381	9,844	3,701	13,545
1976-77	8,486	1,413	9,899	3,713	13,612
1977-78	8,705	1,582	10,287	3,681	13,968
1978-79	8,483	1,702	10,185	3,728	13,913
1979-80	8,474	1,848	10,322	3,655	13,977
1980-81	8,729	2,038	10,767	3,678	14,445
. 1981-82	8,589	2,058	10,647	3,519	14,166
1982-83	8,516	2,013	10,529	3,540	14,069

Source: Registrar

NOTE: All enrollment statistics are as of the sixth week of the first semester. Enrollment figures fluctuate throughout the year as a result of withdrawals, transfers, and mid-year graduations.

: .

Please note that enrollment charts reflect two years of new enrollment statistics. The current academic year 1982-83 has been included, in addition to 1981-82.

UNDERGRADUATE ENROLLMENT BY SCHOOL

Year	A&S	SOM	Education :	Nursing	Evening	Total
1972-73	3,589	1,663	1,344	717	1,173	8,486
1973-74	3,864	1,657	1,266	756	1,198	8,741
1974-75	4,284	1,724	1,263	753	1,194	9,218
1975-76	4,651	1,947	1,150	715	1,381	9,844
1976-77	4,848	1,911	1,021	706	1,413	9,899
1977-78	5,013	2,010	926	756	1,582	10,287
1978-79	4,826	2,076	812	769	1,702	10,185
1979-80	4,839	2,159	753	723	1,848	10,322
1980-81	5,022	2,261	765	681	2,038	10,767
1981-82	5,024	2,191	728	646	2,058	10,647
1982-83	5,049	2,203	641	623	2,013	10,529

Source: Registrar

GRADUATE ENROLLMENT BY SCHOOL

			Social		
Year	A&S*	SOM	Work	Law	Total
1972-73	2,048	317	228	708	3,301
1973-74	2,388	320	244	688	3,640
1974-75	2,245	319	257	710	3,531
1975-76	2,302	398	267	734	3,701
1976-77	2,255	446	258	754	3,713
1977-78	2,187	493	243	758	3,681
1978-79	2,157	503	271	79 7	3,728
1979-80	2,129	489	252	785	3,655
1980-81	2,124	496	280	778	3,678
1981-82	1,915	483	329	792	3,519
1982-83	1,848	484	363	845	3,540

^{*}Includes Graduate Education and Nursing.

GRADUATE ENROLLMENT* BY DEGREE PROGRAM AND DISCIPLINE **FULL- AND PART-TIME**

	1978-	79	1979	-80	1980	-81	1981	-82
	Masters	Ph.D.	Masters	Ph.D.	Masters	Ph.D.	Masters	Ph.D.
			l					
American Studies	26	1	25	1	21	1	10	1
A&S Unspecified	<u>22</u> 6	18	311	9	15	3	21	2
Biology	40	22	43	22	44	17	40	16
Chemistry	23	21	20	19	23	25	19	24
Classics	5	-	9	-	9	-	6	-
Economics	5	76	8	70	13	65	10	59
Education	958	457	885	521	795	471	642	439
English	91	21	81	22	76	20	63	24
French	26	17	25	17	29	12	18	10
Geology	13	-	12	•	16	-	12	-
Geology-Geophysics	34	-	31	-	30	-	29	-
Geophysics	9	-	4	•	6	-	5	-
Greek	3	-	-	-		-	1	-
History	42	26	41	28	34	25	29	30
Interdisciplinary	2	8	2	6	3	14	7	9
Italian	5	-	5	_	5	-	5	-
Latin	1	_	1	_	3	-	4	-
Law	811	· _	788	-	789	-	796	-
Linguistics	2	-	-	-	-	_	-	-
Management	552	-	544	-	588	-	583	
Mathematics	17	-	16	-	13	-	10	-
Mathematics NSF	27	_	31	-	_	-		-
Nursing	107	1	121	-	123	-	124	-
Philosophy	27	40	33	45	40	45	35	50
Physics	11	19	6	21	8	23	5	23
Political Science	51	32	32	29	42	33	24	30
Psychology	13	45	l 7	49	2	41] з	34
Religious Education**	-	-	_	-	124	4	132	4
Russian	1	-	4	-	4	-	3	-
Slavic	2	-	3	-	3	-	3	-
Social Work	279	1	258	1	288	-	357	_
Sociology	27	38	28	47	40	48	38	54
Spanish	15	8	16	8	15	6	14	6
Theology	30	29	32	35	30	37	31	41
Total	3,481	880	3,422	950	3,231	890	3,079	856

^{*}Figures include students who attended for just one semester, as well as those who attended a full year. **Previously included in "A&S Unspecified" and "Education."

UNDERGRADUATE AND GRADUATE ENROLLMENT BY SEX

	11			duate/	_		
	Unaer	graduațe	Prote	ssional	To	otal	Total
Year	Men	Women	Men	Women	Men	Women	Enrollment
1972-73	4,945	3,541	1,975	1,326	6,920	4,867	11,787
1973-74	4,700	4,041	2,022	1,618	6,722	5,659	12,381
1974-75	4,745	4,473	1,831	1,700	6,576	6,173	12,749
1975-76	4,779	5,065	1,908	1,793	6,687	6,858	13,545
1976-77	4,695	5,204	1,867	1,846	6,562	7,050	13,612
1977-78	4,850	5,437	1,802	1,879	6,652	7,316	13,968
1978-79	4,625	5,560	1,783	1,945	6,408	7,505	13,913
1979-80	4,556	5,766	1,701	1,954	6,257	7,720	13,977
1980-81	4,603	6,164	1,642	2,036	6,245	8,200	14,445
1981-82	4,471	6.176	1,542	1,977	6,013	8,153	14,166
1982-83	4,397	6,132	1,540	2,000	5,937	8,132	14,069

Source: Registrar

FULL-TIME EQUIVALENT ENROLLMENT*

		Undergraduate		Graduate/	
Year	Day	Evening	Total	Professional	Total
1972-73	7,313	637	7,950	2,378	10,328
1973-74	7,543	578	8,121	2,550	10,671
1974-75	8,024	614	8,638	2,418	11,056
1975-76	8,463	651	9,114	2,486	11,600
1976-77	8,486	675	9.161	2,491	11,652
1977-78	8,705	768	9,473	2,440	11,913
1978-79	8,483	809	9,292	2,516	11,808
1979-80	8,474	861	9.335	2.448	11.783
1980-81	8,729	920	9,649	2,505	12,154
1981-82	8,589	947	9,536	2,454	11,990
1982-83	8,500	928	9,428	2,432	11,860

^{*}Method of computation: three part-time students equal one full-time equivalent student.

EVENING COLLEGE ENROLLMENT

	Full	-Time	Part	t-Time	T	otal	
Year	Men	Women	Men	Women	Men	Women	Total
Fall 1976-77	188	118	397	710	585	828	1,413
Spring 1976-77	181	117	326	542	507	659	1,166
Fall 1977-78	224	137	449	772	673	909	1,582
Spring 1977-78	204	153	. 391	618	595	771	1,366
Fall 1978-79	222	141	510	829	732	970	1,702
Spring 1978-79	165	1,14	426	707	591	821	1,412
Fall 1979-80	201	167	550	930	751	1,097	1,848
Spring 1979-80	173	133	449	761	622	894	1,516
Fall 1980-81	200	161	587	1,090	787	1,251	2,038
Spring 1980-81	154	142	494	788	648	930	1,578
Fall 1981-82	189	202	616	1,051	805	1,253	2,058
Spring 1981-82	153	164	480	843	633	1,007	1,640
Fall 1982-83	174	211	598	1,030	772	1,241	2,013

Source: Registrar

SUMMER SESSION ENROLLMENT

Summer	Undergraduate	Graduate/ Professional*	Total
1975	889	1,876	2,765
1976	887	1,732	2,619
1977	898	1,714	2,612
1978	924	1,679	2,603
1979	1,068	1,590	2,658
1980	1,122	1,700	2,822
1981	1,136	1,759	2,895
1982	1,349	1,784	3,133

^{*}Includes students registered through Institute of Religious Education, and Graduate School of Management.

Source: Summer Session Office

GEOGRAPHIC DISTRIBUTION OF STUDENTS* (GRADUATE AND UNDERGRADUATE) FALL 1981

			Grad.	Social	Grad.	Law	
	Undergrad.	Evening	A&S	Work	SOM	School	Total
Alabama .	2	- -	_	_	_	_	2
Arizona	1 1	_	1 4	_	_	l _	5
Arkansas	<u> </u>	_	1]	_	_	1 1	3
California	38	6	11	_	2	10	67
Colorado	10	· •	'ä	_	_	l s	16
Connecticut	966	13	32	14	10	25	1,060
D.C.	15	13	32	"-	1	25	1,000
D.C. Delaware	15	•	2	_	-	2	19
Florida	83	2	2		- 2	10	99
•		1	3	-	ľ		14
Georgia	9	•	2	} -	-	1	19
Hawaii	8	1		-	_	8	
Idaho	1 1	_	1 -	-			1
Illinois	134	1	5	_	1	3	144
Indiana	11	-	2	_	-	3	16
lowa	2	-	2) -] -	2	6
Kansas	5	_	2	_] 1	-	8
Kentucky	8	-	1 1	_	-	-	9
Louisiana	3	-	1 1	_		1 1	5
Maine	100	. 3	19	(5	. 3	2	132
Maryland	101-	2	5	1 .	1	7	117
Massachusetts	4,054	1,961	1,521	268	417	479	8,700
Michigan	53	1	13	1	4	7	79
Minnesota	27	2	3	_	1	2	35
Missouri	16	_	3	1	-	} 3	23
Montana	1 1	_	2	-	_	-	3
Nebraska	8	-	2	-	-] -	10
Nevada	1 1	=	-	_	-	2	3
New Hampshire	131	9	44	3	1	21	209
New Jersey	738	10	21	3	7	26	805
New Mexico	3	1 _	1	1	-	1	6
New York	1,122	24	56	9	10	97	1,318
North Carolina	2	_	3	_	-] 2	7
Ohio	73	3	9	2	l 1	10	98
Oklahoma	1 1	_	1 2	_	_	-	3
Oregon	1 1	_	-	_	2	-	3
Pennsylvania	209	5	30	2	3	13	262
Puerto Rico		-		ith foreign stu	dents)		
Rhode Island	320	3	41	14	1 4	22	404
South Carolina	4	_	2	_		-	6
Tennessee	2	<u>-</u>	1 -	_	_	1 1	3
Texas	11	_	9	_	1	<u> </u>	23
Utah	'2 -	_	-	1	<u> '</u>	_	3
Vermont	22	-	5	i	2	3	33
Virginia	42	2	8	2	-	5	59
Virgin Islands	"	_		ith foreign stu		ı	~~
Washington	4	1	5	ia, ioreigii stu I	_	3	13
West Virginia	3	i	2		I	_	6
Wisconsin	26	•	4]] .	3	33
Wyoming	4	_	1 7	_	l -	'	3
	198	6	30	1	10	10	255
Foreign	i ———		· —		l 		
Totals	8,589	2,058	1,915	329	483	792	14,166
L	<u> </u>			L	L		L

^{*}These figures are based on the state which the student lists as a permanent address, which may not necessarily reflect the true "home" state or country.

GEOGRAPHIC DISTRIBUTION OF STUDENTS* (GRADUATE AND UNDERGRADUATE) FALL 1982

			Grad.	Social	Grad.	Law	
	Undergrad.	Evening	A&S	Work	SOM	School	Total
Alabama	3	l	!				3
		-	1 1	_	-	1	. 4
Arizona	2	-	'	-	-		4
Arkansas	2	-	- 1	-	-	2	•
California	46	3	15	1	2	17	84
Colorado	6	1	1	_	1	4	13
Connecticut	947	17	39	7	7	26	1,043
D.C.	9	1	1	-	1	1	13
Delaware	21	_	2		-	3	26
Florida	85	5	4	1	-	14	109
Georgia	9	-	3	-	-	4	16
Hawaii	6	-	2	-	-	10	18
Idaho	-	-	1	-	-	-	1
Illinois	144	2	4	-	3	7	160
Indiana	9	-	2	-	-	1	12
iowa	2	-	-	- '	- '	1	3
Kansas	7	-	-	-	-	1	8
Kentucky	7	-	1	-	-	1	9
Louisiana	5	-	4	-	-		9
Maine	104	2	14	7	-	3	130
Maryland	110	1	9	-	1	6	127
Massachusetts	3,928	1,923	1,421	304	416	500	8,492
Michigan	54	4	4	-	1	5	68
Minnesota	27	_	1	_	-	1	29
Missouri	15	1	1	_	-	1	18
Montana	1	_	2	_	_	-	3
Nebraska	12	_	-	_	-	_	12
Nevada	1.	-	_	_	_	_	1
New Hampshire	136	8	39	4	4	14	205
New Jersey	747	7	28	l 4	2	30	818
New Mexico	l 1	1	l -i	l <u>-</u>	_	1	4
New York	1,102	16	59	9	11	99	1,296
North Carolina	2	_	1 -			5	7
Ohio	l 8 <u>1</u>	1	13	3	l 1	a a	108
Oklahoma	l i	_	1 -	1 -	Ιi	' 1	3
Oregon	1	_	1 1	_	2	l i	5
Pennsylvania	223	5	36	l 2	l 3	17	286
Puerto Rico		_		ith foreign stud		"	
Rhode Island	316	5	43	i 18	1 4	33	419
South Carolina	3,4	_	1 7	'-	7	~	5
Tennessee	6		l i	1	1 1		8
Texas	11	_	9]	l <u>'</u>	2	22
Utah	'i	_	1 1	<u> </u>	_	1 1	3
Vermont	37	2	8	2	4	6	59
Virginia	28	1	3	1 1	l *	5	38
	20	•			, _ damaa\] °	30
Virgin Islands				ith foreign stud	ມປາເຮ <i>າ</i>	2	42
Washington	4	1	5] -	l -	4	12
West Virginia	. 1	~	4	l -	-	<u> </u>	5
Wisconsin	28	-	5	l -	-	_	33
Wyoming	1	-	-	-		-	1
Foreign		6	59_	l <u> </u>	<u>19</u>	10	317
Totals	8,516 .	2,013	1,848	363	484	845	14,069
	· ·	,	1	[ļ	· ·

^{*}These figures are based on the state which the student lists as a permanent address, which may not necessarily reflect the true "home" state or country.

INTERNATIONAL STUDENT AND SCHOLAR STATISTICS FALL 1981

BY SCHOOL

College of Arts & Sciences	61
School of Nursing	3
School of Management	57
School of Education	7
Evening College	8
Graduate School ofArts & Sciences	111
Graduate School of Social Work	2
Graduate School of Management	18
Law School	_3
Sub-total	270
Practical Training (Field Work)	11
Post Doctoral Research Scholars	61
Total	342

Source: Office of Student Programs & Resources

BY CLASS OR PROGRAM

Freshmen	41	1
Sophomores	44	
Juniors	20	İ
Seniors	23	
Visiting Students	8	
Total Undergraduate		136
Graduate/Professional		į
Masters	77	
Ph.D	49	Į
J.D.	3	
Special Programs	4	
C.A.E.S.	1	
Total Graduate/Professional	_	134
Practical Training		11
Research Scholars		61
Total		342

Source: Office of Student Programs & Resources

BY SEX AND PROGRAM

Program	Men	Women	Total
Undergraduate	70	66	136
Graduate	69	65	134
Practical Training	5	6	11
Research Scholars	51	10	
Total	195	147	61 342

Source: Office of Student Programs & Resources

INTERNATIONAL STUDENT AND SCHOLAR ENROLLMENT BY COUNTRY FALL 1981

Argentina	4	Jordan	1
Australia	11	Kenya	2
Austria	1	Korea	4
Bangladesh	2	Kuwait	1
Barbados	1	Lebánon	3
Belgium	3	Lesotho	1
Belize	. 1	Liberia	1
Bermuda	3	Libya	1
Bolivia	3	Mexico	8
Brazil	4	Morocco	1
Canada	16	Netherlands	6
Chile	2	Nicaragua	4
Colombia	11	Nigeria	6
Costa Rica	2	Panama	3
Cyprus	1	People's Republic of China	22
Dominican Republic	2	Peru	3
Ecuador	2	Philippines	4
Egypt	28	Portugal	3
El Salvador	4	Republic of China (Taiwan)	9
France	4	Singapore	1
Germany	2	Spain	3
Greece	10	Switzerland	3
Guyana	1 .	Thailand	6
Hong Kong	16	Trinidad	2
Honduras	1	Turkey	5
India	18	Uganda	1
Indonesia	1	United Kingdom	6
Iran	19	Uruguay	1
freland	16	Venezuela	17
Israel	4	Yugoslavia	. 1
Italy	4	Zaire	3
Ivory Coast	1		
Jamaica	2	Total Students and Scholars	342
Japan	10		
		Countries Represented	65

Source: Office of Student Programs and Resources

UNDERGRADUATE AND GRADUATE MINORITY ENROLLMENT

		1979-80			1980-81	-		1981-82			1982-83	
Undergraduate	Men	Women	Total									
Black	129	166	295	116	143	259	109	116	225	86	112	198
American Indian	6	4	10	5	4	9	2	5	7	2	5	7
Oriental	65	97	162	84	116	200	104	155	259	113	172	285
Hispanic	88	105	193	104	144	248	124	162	286	138	188	326
Other	42	38	80	53	53	106	73	88	161	87	107	194
	330	410	740	362	460	822	412	526	938	426	584	1,010
Graduate												
Black	48	47	95	47	57	104	42	50	92	44	51	95
American Indian	2	2	4	3	3	6	2	3	5	2	3	6
Oriental	36	30	66	49	48	97	41	38	79	44	44	88
Hispanic	29	25	54	29	34	63	33	37	70	37	40	77
Other	27	35	62	38	49	87	29	43	72	33	45	78
	142	139	281	166	191	357	147	171	318	161	183	344
Total Graduate					•							
and Undergraduate	472	549	1,021	528	651	1,179	559	697	1,256	587	767	1,354

Source: Registrar

VETERANS ENROLLED AT BOSTON COLLEGE 1981-82

School	Men	Women	Full- Time	Part- Time	Total
Arts and Sciences	18	10	28	-	28
Education	2	3	5		5
Evening College	19	8	10	17	27
Nursing		5	5	-	5
Management	11	6	17	_	17
Graduate School of A&S	22	7	7	22	29
Graduate SOM	13	1	l 2	12	14
Law School	9	4	12	1 1	13
Social Work	5	3	4	4	8
Total	99	47	90	56	146

Source: Registrar

1982-83

School	Men	Women	Full- Time	Part- Time	Total
Arts and Sciences	19	11	30	-	30
Education	2	4	6	-	6
Evening College	12	· 10	8	14	22
Nursing		3	3	-	3
Management	7	6	13	-	13
Graduate School of A&S	16	6	7	15	22
Graduate SOM	5	-	-	5	5
Law School	9	.3	11	1	12
Social Work	1	4	3	2	5
Total	71	47	81	37	118

Source: Registrar

UNDERGRADUATE DEGREES CONFERRED* BY DEGREE AND NUMBER OF MAJORS

•	1977-78	1978-79	1979-80	1980-81	1981-82
Arts and Sciences					
A.B.					
Single Major	726	623	653	717	792
Double Major	277	303	308	259	233
Triple Major	1	1	3	1	-
·	1,004	927	964	977	1,025
B.S.					
Single Major	162	134	168	140	168
Double Major	43	42	42	50	37
Triple Major	1	-	•	1	-
	206	176	210	191	205
Total A&S	1,210	1,103	1,174	1,168	1,230
School of Education-A.B.					
Single Major	119	60	174	194	170
Double Major	136	149	2	9	29
Triple Major	-	6			
	255	215	176	203	199
School of Management-B.S.					
Single Major	396	433	386	444	440
Double Major	57	72	79	112	107
Triple Major	-	1			_2
	453	506	465	556	549
School of Nursing-B.S.	175	197	201	177	178
Subtotal-Undergraduate Degrees	2,093	2,021	2,016	2,104	2,156
Evening College					
A.B.	70	93	93	97	109
B.S.			-		
	70	93	93	97	109
Total Undergraduate Degrees					
Conferred	2,163	2,114	2,109	2,201	2,265

*Sept.-Jan.-June Source: Registrar

UNDERGRADUATE DEGREES CONFERRED BY MAJOR*

	1977-78	1978-79	1979-80	1980-81	1981-82
Accounting	179	178	159	191	162
American Studies	2	3	.	1	-
Art History	15	12	5	1	17
Biology	154	131	156	144	149
Chemistry	29	25	29	32	36
Classics	1	2	3	1	2
Computer Science	12	33	49	69	73
Economics	120	155	204	204	203
English	149	129	175	182	186
Elementary Education	215	168	54	51	59
Finance	52	54	63	53	109
French	18	15	17	10	15
General Management	-	2	16	31	17
Geology	16	9	17	8	4
Geophysics	1	3	-	4	4
German	8	11	1	3	3_
History	74	58	87	78	. 89
Human Development	-	1	2	26	49
Independent	-	-	2	1	-
Italian	2		1	2	
Linguistics	4	1	1	2	3
Management	41	24	2	104	. 454
Marketing	157 58	173 35	163 42	184 48	151 70
Mathematics					
Nursing	175	197 25	201	177	178 4
Operations Management	-	20	1	1 5	11
Organizational Studies/Human Resources Management Philosophy	- 42	31	34	48	41
	7	8	8	3	12
Physics Political Science	210	217	124	132	124
Psychology	136	126	122	106	124
Romance Languages	7	3	5	4	13
Russian	2	3	2	3	2
Secondary Education	25	18	16	28	10
Slavic Studies	2	4	2	1	2
Sociology	97	98	54	80	63
Spanish	12	10	15	8	10
Special Education/Alternative Environments	-	-	15	11	7
Special Education/Elementary Education**	_	12	81	81	72
Speech Communication	50	42	64	64	63
Speech Theater	5	1	3	2	7
Studio Art	11	10	13	19	8
Theology	5	3	8	5	4
Third World Studies					
Total***		1	 2,016	2,104	2,156

^{*}Double and Triple majors counted by first major.

Source: Registrar

^{**}Elementary Education majors with concentration in Special Education.
***Evening College majors are not included in this total.

UNDERGRADUATE DEGREES CONFERRED BY SCHOOL AND BY MAJOR

	1		•			i												
	A.8		19 Ed.	SOM	Nurs.		A.8	. .c	19	81 SOM	Nurs.		A.E	.e		82 SOM	Nurs.	
	A.B.	B.S.	A.B.	B.S.	B.S.	Total	A.B.	в.S.	Ed. A.B .	B.S.	B.S.	Total	A.B.	B.S.	Ed. A.B.	B.S.	B.S.	Total
Accounting				159		159				191		191				162		162
American Studies	1					-	1					1	i					-
Art History	5					5	1					1	17				_	17
Biology		156				156		144				144		149				149
Chemistry		29				29		32				32		36			•	36
Classics	3					3	1					1	2					2
Computer Science				49		49				69	-	69	2		•	71	_	73
Economics	192			. 12		204	181		1	22		204	179			24		203
English	171		4			175	180		2			182	185		1			186
Elementary Education			54		_	54			51			51			59		_	59
Finance	İ			63		63				53		53				109		109
French	17					17	10					10	15				_	15
General Management				16		16				31		31				17		17
Geology	1	17				17 .		8				8		4				4
Geophysics						-		4				4	l .	4				4
German	1					1	3					3	3		***			3
History	86		1			87	78					78	89					89
Human Development			2			2	İ		26			26	<u> </u>		_ 49		_	49
Independent	2					2	1					1						-
Italian	1					1	2					2						-
Linguistics	1					_ 1	2					2	3				_	3
Management	ľ			2		2						-						•
Marketing				163		163				184		184				151		151
Mathematics	42					42	48					48	70				_	70
Nursing					201	201					177	177					178	178
Operations Management	•			1		1				1		1	į			4		4
Org. Studies/Human	1																	
Resources Mgmt.	1									5		_ 5				11		11
Philosophy	34					34	48					48	41					41
Physics	1	8				8		3				3	İ	12				12
Political Science	124					124	132					132	124					124
Psychology	122					122	106					106	124					124
Romance Languages	5					5	4					4	13					13
Russian	2					2	3					3	2					2
Secondary Education	1		15			16			28			28]		10			10
Slavic Studies	2					2	1					1	2					2
Sociology	52		2			54	79		1	_		80	62		1			63
Spanish	15					15	8					8	10					10
Sp. Ed/Alternative	1					;						_	I		_			
Environments	1		15			15			11			11			7			7
Sp. Ed/Elementary Education	<u> </u>		81			81			81	_		81			72			72
Speech Communication	62		2			64	ន		1	_		64	63					63
Speech Theater	3					3	2					2	7					7
Studio Art	13					13	19					19	8					8
Theology	8					8	4		1			5	4					4
Total*	964	210	176	466	201	2,016	977	191	203	556	177	2,104	1,025	205	199	549	178	2,156

^{*}Evening College majors are not included in this total.

Source: Registrar

UNDERGRADUATE AND GRADUATE DEGREES CONFERRED* BY DEGREE AND BY SEX

	Men	1978-79 Women	Total	Men	1979-80 Women	Total	Men	1980-81 Women	Total	Men	1981-82 Women	Total
Undergraduate College of A.&S.	į											
A.B.	454	473	927	463	501	964	460	517	977	466	559	1,025
B.S.	117	<u>59</u>	176	139	71	210	121	70	191	120	85	205
Total A.&S.	571	532	1,103	602	572	1,174	581	587	1,168	586	644	1,230
School of EdA.B.	34	181	215	21	155	176	23	180	203	24	175	199
School of Nursing-B.S.	5	192	197	_	201	201	2	175	177	2	176	178
School of Management-B.S.	332	174	506	302	163	465	351	205	556	330	219	549
Subtotal Undergraduate	942	1,079	2,021	925	1,091	2,016	957	1,147	2,104	942	1,214	2,156
Evening College A.B.	54	39	93	52	41	93_	_45_	52	97	_ 59	50_	109
Undergraduate										, , , ,		
Degrees Conferred	996	1,118	2,114	977	1,132	2,109	1,002	1,199	2,201	1,001	1,264	2,265
Graduate		•									**	
Ph.D.	44	19	63	45	25	70	52	37	89	40	28	68
D.Ed.	6	8	14	9	4	13	8	1	9	9	3	12
M.A.	43	56	99	57	78	135	59	88	147	73	123	196
M.S.	14	93	107	16	89	105	20	106	126	12	101	113
M.Ed.	67	215	282	31	175	206	53	160	213	44	163	207
M.A.T.	7	6	13	4	8	12	2	3	5	2	4	6
M.S.T.	5	5	10	3	7	10	-	5	5	1	3	4
J.D.	164	81	245	181	82	263	190	78	268	154	93	247
M.B.A.	56	62	118	83	53	136	73	71	144	95	42	137
M.S.P.	7	1	8	-	4	4	-	-	-	-	-	-
M.S.W.	23	91	114	35	89	124	22	72	94	24	78	102
C.A.E.S.	13	_19_	32	6_	19	25	14	16	_30	8	25	33
Total Graduate Degrees Conferred	449	656	1,105	470	633	1,103	493	637	1,130	462	663	1,125
Total Undergraduate Degrees Conferred	996	1,118	2,114	977	1,132	2,109	1,002	1,199	2,201	1,001	1,264	2,265
Degrees Corneried	990	1,110	2,114	3//	1,132	2,109	1,002	1,139	2,201	1,001	1,204	2,200
Total Undergraduate and Graduate Degrees**	1,445	1,774	3,219	1,447	1,765	3,212	1,495	1,836	3,331	1,463	1,927	3,390

^{*}Sept.-Jan.-June
**See page 79 "Degrees Conferred by Boston College."
Source: Registrar

UNDERGRADUATE AND GRADUATE FINANCIAL AID 1978-82 THOUSANDS OF DOLLARS

	1978-79	1979-80	1980-81	1981-82
Type of Aid — Undergraduate			:	
University Scholarships and Grants ¹	\$ 3,225	\$ 3,745	\$ 4,982	\$ 6,262
State Scholarships ²	1,034	1,018	1,158	1,287
Basic Educational Opportunity Grants ³	1,236	2,398	2,252	1,758
Supplemental Educational Opportunity Grants ⁴	569	1,065	1,002	1,001
Work-Study⁵	1,476	1,698	1,944	1,771
National Direct Student Loans®	2,654	2,855	2,638	2,336
Undergraduate Total	\$10,194	\$12,779	\$13,976	\$14,415
Type of Aid — Graduate				
Work-Study ⁵	380	400	292	215
National Direct Student Loans ⁶	743	720	579	421
Total Undergraduate and Graduate	\$11,317	\$13,899	\$14,847	\$15,051

NUMBER OF STUDENTS

	1978-79	1979-80	1980-81	1981-82
Type of Aid — Undergraduate				
University Scholarships and Grants ¹	2,861	3,294	3,807	4,275
State Scholarships ²	1,409	1,418	1,587	1,746
Basic Educational Opportunity Grants ³	1,235	2,321	2,241	1,935
Supplemental Educational Opportunity Grants ⁴	889	1,262	1,248	1,462
Work-Study	1,211	1,490	1,730	1,518
National Direct Student Loans ⁶	2,453	2,639	2,932	3,154
Undergraduate Total ⁷	10,058	12,424	13,545	14,090
Type of Aid — Graduate				
Work-Study	306	289	236	186
National Direct Student Loans ⁶	371	356	326	284
Total Undergraduate and Graduate ⁷	10,735	13,069	14,107	14,560

¹This statistic includes regular university scholarships and grants (through the operating budget), faculty kin tuition remission, minority scholarships, athletic grants, Jesuit Reduction, Alumni Association Scholarships, and endowed monies for scholarships.

This is a duplicated total since some students receive more than one type of aid.

Source: Financial Aid Office.

scholarships, athletic grants, Jesuit Reduction, Alumni Association Scholarships, and endowed monies for scholarships.

State scholarship funds to students from Massachusetts, Vermont, Connecticut, New Jersey, Pennsylvania, Rhode Island.

Students who are enrolled at least half-time in an undergraduate degree program are eligible to apply for these grants. Grants are awarded to students with need, and eligibility is determined directly by the Federal Government.

Available to students enrolled at least half-time in an undergraduate degree program. These grants are awarded to students with exceptional need and are termed "last resort." The amount of the award must be matched by an equal amount of other aid.

Gross work study wages for 1981-82 were \$198,653. The breakdown between graduates and undergraduates is estimated.

Available to undergraduates enrolled at least half-time. These loan funds are obtained by Federal Government contributions, Boston College contributions and collections of previous loans awarded. The loans have up to a 10-year repayment period with an interest rate of 5% per year on the unnaid halance. the unpaid balance.

NOTE: In an effort to minimize statistical detail, the above data does not include Boston College graduate student assistance (approximately \$2,526,203 in 1981-82), administered by the various schools and departments. Also excluded are the Nursing Scholarship and Loan Programs (\$157,100 in 1981-82), a variety of government fellowships or scholarships from fraternal organizations and clubs (\$659,259 in 1981-82), and Higher Education Loans processed by the Financial Aid Office and disbursed by banks (\$20,131,924 in 1981-82), all of which are open to both undergraduate and graduate students. (In addition to these programs, the Student Employment Office placed 2,700 students in summer and term jobs both on and off campus.)

HEALTH SERVICES NUMBER OF STUDENTS SERVED

Grand Totals	1977-78	1978-79	1979-80	1980-81	1981-82
Total Visits to M.D.	17,949	18,061	17,980	19,868	20,037
Total Visits to Nurse Practitioner	_	269	1,552	1,648	1,994
Total Visits to R.N.	10,158	8,523	7,427	7,599	7,686
Total	28,107	26,853	26,959	29,115	29,717
Infirmary*					
Total Admissions	546	587	572	704	667
Men	(256)	(242)	(286)	(276)	(289)
Women	(290)	(345)	(286)	(428)	(378)
Total Patient Days	1,223	1,360	1,396	1,520	1,592
Average Daily Census	5.8	6.4	6.5	6.6	6.5
Average Length of Stay (days)	2.2	2.3	2.4	2.0	2.4
Number of Days in Full					
Operation	210	210	212	217.5	217

^{*}Included in Grand Totals
Source: Health Services Office

UNIVERSITY COUNSELING SERVICES NUMBER OF STUDENTS, FACULTY-STAFF SERVED*

School	1978-79	1979-80	1980-81	1981-82
Arts and Sciences	1,206	1,034	1,077	1,120
Education	169	159	164	153
Evening College	25	18	27	17
Nursing	210	181	153	156
Management	406	359	366	350
Total Undergraduate	2,016	1,751	1,787	1,796
Graduate School of A&S	44	61	58	49
Graduate SOM	8	14	11	16
Law School	85	96	99	128
Social Work	25 .	24	18	21
Total Graduate/Professional	162	195	186	214
Faculty-Staff	59	46	44	52
Total Served	2,237	1,992	2,017	2,062

COUNSELING SERVICES PROVIDED UNDERGRADUATE AND GRADUATE STUDENTS* 1981-82


				 			
Academic	%	Vocational	%	Psychological	%	Total	%
307	15	183	9	1,520	76	2,010	100

^{*}Includes students served by the College Mental Health Center of Boston.

Source: University Counseling Services

NOTES

ALUMNI



BOSTON COLLEGE ALUMNI CLUBS

Arizona Mid-Hudson
Atlanta Minnesota
Buffalo New Hampshire
Cape Cod New Jersey
Central New York New Orleans
Chicago North Shore

Cincinnati

Cleveland

Dallas

Pittsburgh

Denver

Rhode Island

Detroit

Fairfield County

Florida

Northern California (San Francisco)

Philadelphia

Pittsburgh

Rhode Island

Rochester

Fairfield County

St. Louis

Florida San Diego
Hartford Seattle
Houston Toledo
Long Island Washington, D.C.

Los Angeles Western Massachusetts (Springfield)

Maine Wisconsin
Manhattan Business Group Worcester

Merrimack Valley Young Alumni of New York City

Source: Alumni Association

ALUMNI ASSOCIATION BOARD OF DIRECTORS With Committee Assignments 1982-83

Richard D. Driscoll, '52
President
Raymond J. Kenney, Jr., '53, Law '58
Vice President; President-Elect
Hon. Joseph P. Warner, '58, Law '61
Treasurer; Classes
John B. McNamara, '60
Secretary; Placement
Edward T. Bigham, Law '53
Law School Alumni Liaison
Alexis W. Blood, '52
Annual Fund

Arthur E. Capstaff, MBA '75 M.B.A. Alumni Liaison Thomas J. Condon, '74 Clubs

Jane T. Crimlisk, EC '74 Student/Young Alumni Rev. John H. Flynn, '48 By-Laws

John P. Giuggio, '51 Nominations; Clubs Mary Jane Liddell Gould, '67 Women's Resources

Source: Alumni Association

Dennis M. Griffin, M.D., 67
Nominations

James A. Hardemen, SW '73
Social Work Alumni Liaison; Minority Alumni

David P. Hasenfus, EC '65

Evening College Alumni Liaison

Joseph J. Hurley, '43, Law '49

Nominations

Kathleen E. Joyce-Coffey, NC '75, Law '78 Nominations

Robert W. Kelly, '53

Admissions

Douglas R. LaBrecque, M.D. '65 Clubs

Paul J. Mahoney, '57 Awards

Janet Chartier O'Hanley, NC '59 Continuing Education

Robert H. Quinn, '52 Business Group

Edward F. Saunders, Jr., '71

Student/Young Alumni

Addition 1 Thomas '72

William J. Thomas, '72 Minority Alumni

ALUMNI COMPARATIVE REGIONAL ANALYSIS FALL 1982

Massachusetts	
Metropolitan Boston	
Postal Areas 01701-02009	9,734
02101-02215	20,614
	30,348
Massachusetts Outside	
Metropolitan Boston	11,352
Total Massachusetts Alumni	41,700
New England	
Connecticut	3,872
Maine	805
New Hampshire	1,594
Rhode Island	1,683
Vermont	344
Total New England Outside Massachusetts	8,298
Massachusetts	41,700
Total New England	49,998
Total Outside New England	22,970
Lost Alumni	4,974
Total Alumni	77,942

Source: Systems and Records, University Relations

ALUMNI GEOGRAPHIC ANALYSIS BY STATE FALL 1982

Alabama	71	Maine	805	Puerto Rico	141
Alaska	43	Maryland	1,197	Rhode Island	1,683
Arizona	192	Massachusetts	41,700	South Carolina	74
Arkansas ·	15	Michigan	474	South Dakota	17
California* .	2,033	Minnesota	213	Tennessee	105
Colórado	286	Mississippi	22	Texas	588
Connecticut	3,872	Missouri	221	Utah	40
Delaware	108	Montana	29	Vermont	344
District of Columbia	523	Nebraska	57	Virginia	1.230
Florida	1,094	Nevada	34	Virgin Islands	25
Georgia	282	New Hampshire	1,594	Washington	200
Guam	4	New Jersey	2,512	West Virginia	45
Hawaii	90	New Mexico	66	Wisconsin	224
ldaho	19	New York*	5,694	Wyoming	16
Illinois	952	North Carolina	265	Total U.S.	72,007
Indiana	179	North Dakota	10	Foreign Nations	961
lowa	69	Ohio	762	Total Active Alumni	72,968
Kansas	62	Oklahoma	77	Lost Alumni	4,974
Kentucky	111	Oregon	92		
Louisiana	151	Pennsylvania	1,295	Total Alumni	77,942

^{*}California and New York include APO addresses. Source: Systems and Records, University Relations

NOTE: Alumni totals include widows of alumni who have chosen to maintain their husbands' ties with Boston College. This number (674, FALL '82) is reflected in the male totals, with the spouse's respective class.

Also included are individuals who attended Boston College for at least one year without graduating. These alumni are referred to as "EX". Please note the last columns of pages 38-41 which list these alumni with their classes.

Double- and triple-degreed alumni are counted by their primary (or first-received) degree only.

LIVING ALUMNI BY PRIMARY SCHOOL, SEX AND CLASS FALL 1982

Class	A.&S.	Ed.	S.O.M.	S.O.N.	Evening College	Newton College	Grad. A.&S.	Grad. S.O.M.	Social Work	Lew	Weston Theo.	EX Alumni	Total	Women	Men	Total	Class
1900				_								3	3		3	3	1900
1901												-	-	i	-	-	1901
1902 1903								٠ ا				1	1		1	1	1902
-													1		1	1	1903
1904	1											1	2		2	2	1904
1905	-											-	- i		-	-	1905
1906	-											-	-		:	-	1906
1907	1											-	1		1	1	1907
1908	- '											-	-		-	-	1908
1909	1											-	1		1	1	1909
1910	2											1	3		3	3	1910
1911	3											4	7		7	7	1911
1912	2						•					-	2		2	2	1912
1913	1						3					1	5		5	5	1913
1914	-					!	1					1	2		2	2	1914
1915	6						2					3	11		11	11	1915
1916	13						_					9	22		22	22	1916
1917	7					١.	-					9	16		16	16	1917
1918	8						-					6	14		14	14	1918
1919	11						-					14	25		25	25	1919
1920	19					-	1					20	40		40	40	1920
1921	25			,			1					28	54		54	54	1921
1922	25						1	1				28	54		54	54	1922
1923	38						-					18	56		56	56	1923
1924	48					i	-				8	30	86		86	86	1924
1925	54						1				8	38	101		101	101	1925
1926	93				1		3	·			11	38	146		146	146	1926
1927	94				-		11				8	36	149	9	140	149	1927
1928	107				1		16				14	38	176	12	164	176	1928
1929	102				4		15				10	56	187	18	169	187	1929
1930	120				8		13				9	50	200	19	181	200	1930
1931	139				10		20	1			17	63	249	4	245	249	1931
1932	147				11		10					E2	244		226	244	
1932	170				11 17		19 33			6 12	9 24	52 62	244 318	19 40	225 278	244 318	1932 1933
1934	191				18		32			17	12	62	332	43	289	332	1934
1935	203				20		27			16	12	59	337	40	297	337	1935
											ļ						
1936 1937	175 192				12 19		18			24	9	59 70	297	24 32	273	297	1936
1937	209				20		27 17		11	29 29	3 2	78 64	348 352	32	316 317	348 352	1937 1938
1939	242				20 27		34		5	32	1	80	421	53	368	352 421	1939
L																	
1940	258				21		25		13	30	2	67	416	52	364	416	1940

LIVING ALUMNI BY PRIMARY SCHOOL, SEX AND CLASS (Continued)

Class	A.&S.	Ed.	S.O.M.	S.O.N.	Evening College	Newton College	Grad. A.&S.	Grad. S.O.M.	Social Work	Law	Weston Theo.	EX Alumni	Total	Women	Men	Total	Class
1941	214				37		20	_	16	24	2	46	359	44	315	359	1941
1942	212		48		32		32		10	14	1	69	418	52	366	418	1942
1943	225		46		20		13		13	17	1	85	420	38	382	420	1943
1944	174		54	ļ	13		6		11	6_	1	84	349	27	322	349	1944
1945	107		21		16		15		9	6	1	212	387	38	349	387	1945
1946	14		2		23		24		17	12	3	51	146	50	96	146	1946
1947 1948	141 172		24 75	l	23 20		33 39		23 26	27 50	3 2	49 11	323 395	51 60	272	323	1947
				├		_			 				355	- W	335	395	1948
1949	417		100	27	34	24	59		28	72	1	33	771	112	659	771	1949
1950 1951	845 782		316 352	37 44	27 51	34 28	66 99		27 29	86 103	4 6	62 82	1504 1576	150	1354	1504	1950
1952	484		307	72	56	30	62		25 25	91	1	50	1178	176 171	1400 1007	1576 1178	1951 1952
1953	420	-	262														
1954	420 351		262 234	80 115	54 66	40 20	119 138		36 29	68 55	1 2	41 73	1121 1083	237 261	884 822	1121 1083	1953 1954
1955	294		202	126	73	37	121		26 26	49	3	,3 49	980	290	690	980	1955
1956	306	139	293	124	77	37	125		29	61	5	99	1295	391	904	1295	1956
1957	331	100	258	132	62	47	106		28	64	4	109	1241	351	890	1241	1957
1958	375	133	359	174	67	61	140		26	59	3	169	1566	476	1090	1566	1958
1959	366	120	352	154	80	75	125		32	73	15	126	1518	438	1080	1518	1959
1960	329	130	348	205	135	100	202	2	35	64	19	56	1625	593	1032	1625	1960
1961	285	96	292	153	73	99	167	8	33	80	38	38	1362	477	885	1362	1961
1962	325	131	242	192	91	122	106	27	40	91	24	61	1452	563	889	1452	1962
1963	477	167	334	168	63	139	258	32	32	76	30	67	1843	664	1179	1843	1963
1964	484	187	364	135	82	187	220	27	46	81	34	67	1914	687	1227	1914	1964
1965	426	181	357	146	74	135	239	34	49	107	42	71	1861	632	1229	1861	1965
1966	442	184	350	218	67	158	266	42	53	113,	36	59	1988	762	1226	1988	1966
1967 1968	454 552	198	381	186	82	151	427	53	56	92	33	64	2177	825	1352	2177	1967
1969	545	281 237	421 400	142 119	69 82	185 186	376 517	49 46	52 52	117 137	28 36	70 87	2342 2444	845 934	1497 1510	2342 2444	1968 1969
	_			 				-						-			
1970 1971	535 535	234 285	354 386	145	96 66	207	486 E20	101	59 ec	115	-	79	2411	997	1414	2411	1970
1972	614	289	399	163 140	70	175 252	528 572	78 59	86 89	147 173	22	75 84	2524 2763	1035 1157	1489 1606	2524 2763	1971 1972
1973	608	249	319	150	63	245	519	£ 61	79	197	-	71	2561	1111	1450	2561	1973
1974	966	322	382		78			-		-							
1975	931	293	382 337	159 208	78 109	200 212	407 557	68 78	99 114	203 179	-	56 9	2940 3027	1381 1617	1559 1410	2940 3027	1974 1975
1976	1160	367	494	228	78	5	588	73	103	205	_	4	3305	1714	1591	3305	1976
1977	1037	292	448	162	73	-	420	71	105	223	-	-	2831	1545	1286	2831	1977
1978	1210	257	453	169	92		484	77	93	194	_	4	3033	1555	1478	3033	1978
1979	1103	221	505	195	110	_	470	109	116	219	-	2	3050	1677	1373	3050	1979
1980	1184	170	471	199	93	-	479	117	121	233	-	_	3067	1706	1361	3067	1980
1981	1172	208	560	175	91	-	500	128	90	238	-	-	3162	1767	1395	3162	1981
1982	1197	191	553	173	86	-	326	113	100	212	-		2951	1686	1265	2951	1982
Total	25508	5662	12455	5015	2943	3167	10776	1453	2171	4628	560	3604	77942	29743	48199	77942	Total

Source: Systems and Records, University Relations

ALUMNI DONORS BY PRIMARY SCHOOL AND CLASS 1981-1982

Class	A.&S.	Ed.	S.O.M.	S.O.N.	Evening College	Newton College	Grad. A.&S.	Grad. S.O.M.	Social Work	Law	Weston Theo	EX Alumni	Total Alumni Donors	Class
1907 1908 1909 1910	1 -												1 -	1907 1908 1909 1910
1911 1912 1913 1914	- - -													1911 1912 1913 1914
1915 1916 1917 1918	- 7 - 3											1	7 1 4	1915 1916 1917 1918
1919 1920 1921 1922	4 7 10 15						ļ	i .				1 - 4 3	5 7 14 18	1919 1920 1921 1922
1923 1924 1925 1926	14 22 15 44											3 2 5 3	17 24 20 47	1923 1924 1925 1926
1927 1928 1929 1930	41 68 56 58						1. 1 3					3 4 6 1	45 73 65 60	1927 1928 1929 1930
1931 1932 1933 1934	71 90 69 86				1 1 2 2		4 2 1 8			1 4 3	1 - -	7 11 7 7	83 106 83 106	1931 1932 1933 1934
1935 1936 1937 1938	77 70 87 77				3 2 4 8		3 2 3		3	4 9 6 11		5 6 7 1	92 89 107 100	1935 1936 1937 1938
1939 1940 1941 1942	107 108 83 100		18		7 8 3 6		3 2 2 4		2 2 4 4	7 8 6 7		11 7 4 8	137 135 102 147	1939 1940 1941 1942
1943 1944	70 69		19 23		1 2		4		1 5	4		10 14	109 113	1943 1944

ALUMNI DONORS BY PRIMARY SCHOOL AND CLASS (Continued)

Class	A.&S.	Ed.	s.o.m.	S.O.N.	Evening College	Newton College	Grad. A.&S.	: Grad. S.O.M.	Social Work	Law	Weston Theo.	EX Alumni	Total Alumni Donors	Class
1945	48		7		2		2		1	3		15	78	1945
1946	6		1		3		3		6	4		6	29	1946
1947	36	'	5		2		4		7	3		3	60	1947
1948	46	<u></u>	34		5		6		- 6	9		1	107	1948
1949	131		37	7	7		3		8	25		2	220	1949
1950	229		111	10	6	i	9	i	6	33		5	409	1950
1951	210		99	12	13	i :	14		4	29		11	392	1951
1952	133		100	14	21	1	7		9	33		2	320	1952
1953	130		72	19	11	-	13		6	21		4	276	1953
1954	101		68	31	19	-	27		3	18		5	272	1954
1955	92		46	39	13	1	10		4	15		3	223	1955
1956	83	19	71	31	18		25		6	23		9	285	1956
1957	126	31	99	39	17	-	5		6	23		5	351	1957
1958	101	28	103	43	8	2	18		5	19		3	330	1958
1959	95	27	102	41	22	- :	10		7	14		2	320	1959
1960	90	37	102	58	23	2	18	2	8	16		2	358	1960
1961	84	23	79	33	10	- :	16	4	4	21		1	275	1961
1962	85	30	78	56	12	-	10	4	6	37		1	319	1962
1963	139	45	100	48	15		22	8	1	30		3	412	1963
1964	127	42	105	21	12	2	17	5	5	21	1		358	1964
1965	121	39	98	25	18	1	. 22	7	6	37	1	-	375	1965
1966	128	27	99	47	14	-	23	9	8	38	1	2	396	1966
1967	130	49	112	43	18	1	33	22	71	40	4	1	464	1967
1968	167	52	114	30	12	1	35	12	5	41	2	2	473	1968
1969	159	47	111	19	17	-	41	8	4	57	-	2	465	1969
1970	167	47	111	29	18	- ;	31	20	6	45	-	1	475	1970
1971	138	58	106	23	15	3	50	26	6	57	-	4	486	1971
1972	167	56	101	22	10	1	43	18	4	68		2	492	1972
1973	161	49	87	33	16	- ,	36	13	4	76	-	1	476	1973
1974	201	49	109	22	20	-	28	11	8	67	-	-	515	1974
1975	189	42	78	38	24	2	22	17	4	66	-	-	482	1975
1976	221	59	135	35	14	-	39	22	10	53	-		588	1976
1977	202	37	124	28	14	-	24	14	4	66	-	-	513	1977
1978	211	35	101	41	17	-•	34	20		53	-	-	513	1978
1979	216	24	129	31	17	-	12	22	7	41	-	-	499	1979
1980	188	27	105	26	19	-	18	30	4	53			470	1980
1981	133	31	111	15	14	-	1	10	1	33	-	-	349	1981
1982	1		_	- !	-	-	1	-		-	-	-	2	1982
Total	6521	1010	3310	1009	566	17	776	304	222	1358	11	240	15344	Total

Source: Systems and Records, University Relations

BOSTON COLLEGE FUND 1981-82

Source	Goal	Gifts*
Alumni	\$2,000,000	\$2,213,635
Parents	200,000	281,694
Friends	200,000	263,846
Corporations	500,000	507,130
Matching Gifts	200,000	223,063
Foundations	800,000	825,408
Planned Giving	250,000	346,524
Jesuit Community	100,000	150,100**
Associations	250,000	267,170
Total	\$4,500,000	\$5,078,570

^{*}Gifts represent cash received as of 6/30/82.

Source: Office of Development

INDIVIDUAL DONORS* BY GIVING CLUB

Giving Club	Level of Gift	1977-78	1978-79	1979-80	1980-81	1981-82
President's Circle	\$5,000 +	(Est. 1980-81)	-	-	91	126
FIDES	\$1,000-4,999	367	415	518**	595	666
Tower Builders	\$500-999	98	155	202	253	330
John Bapst Associates	\$250-499	(Est. 1978-79)	244	406	529	673
McElroy Associates	\$100-249	2,130	2,002	2,295	2,650	2,973
Other Annual Fund	\$1-99	8,602	9,403	10,239	11,032	12,326
Total Individual Donors		11,197	12,219	13,660	15,150	17,094


^{*}Includes only alumni, parents and friends.

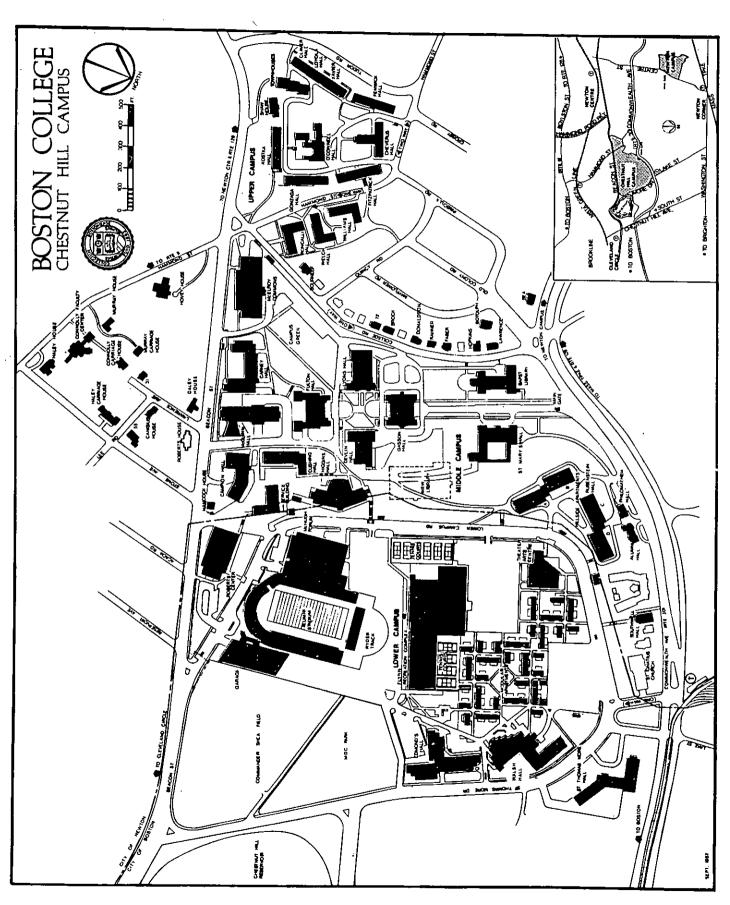
Source: Office of Development

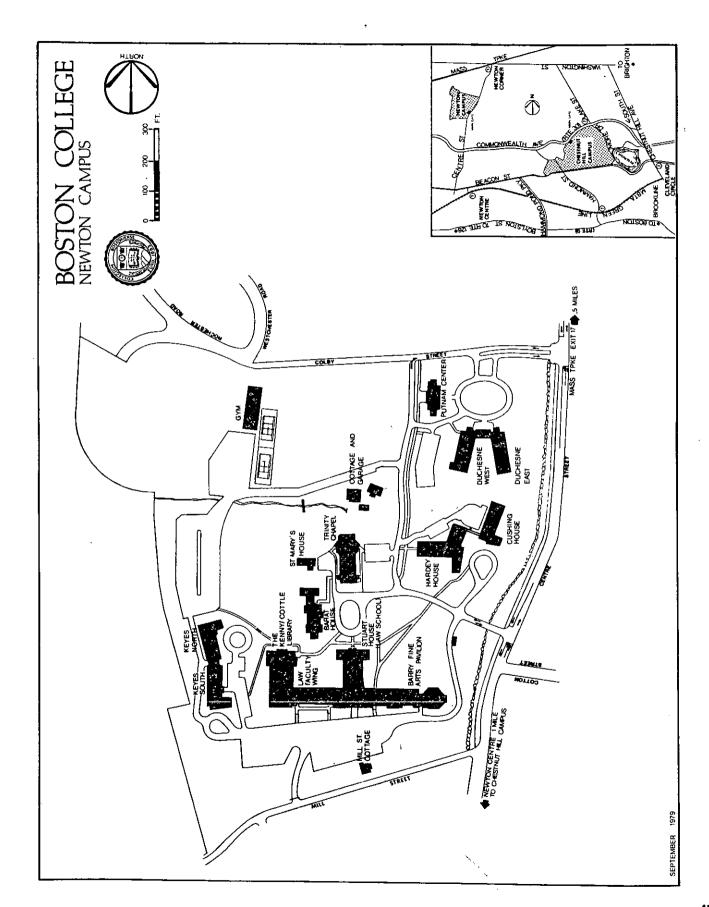
^{**}Accrued at 6/30/82.

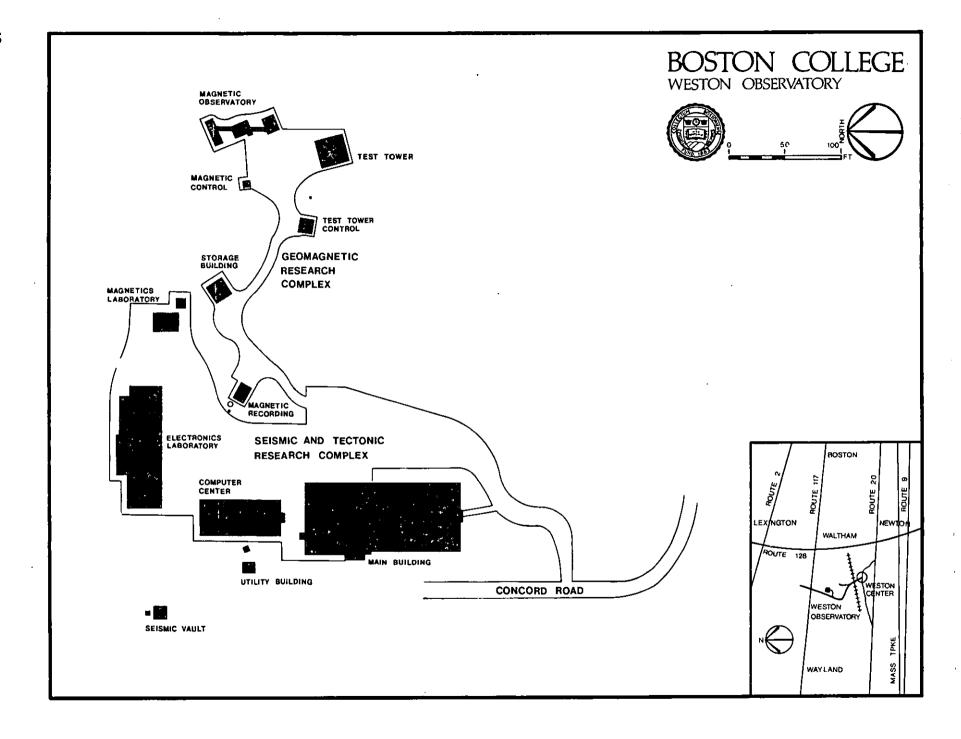
^{**}Includes individual donors to the Thomas P. O'Neill, Jr. Endowed Chair in Political Science.

PHYSICAL PLANT









BOSTON COLLEGE PROPERTIES FALL 1982

		I	Total
	Square Feet	Acres	Acres
UPPER CAMPUS			
Roncalli-Welch-Williams	137,446	3.1	
O'Connell and Upper Dorms	472,838		
Total Upper Campus	610,284	10.9	14.0
MIDDLE CAMPUS	010,204		14.0
Area bounded by Beacon Street,			
Lower Campus Road, College Road,			
Commonwealth Avenue —			
including Hillside, Alumni,			
Philomatheia, Southwell	1,677,845	38.5	
18 Old Colony Road (Botolph)	17,346	0.4	
122 College Road (Lawrence)	9,579	0.2	
116 College Road (Hopkins)	7,349	0.2	
102 College Road (Faber)	7,191	0.2	1
96 College Road (Rahner)	6,463	0.1	
90 College Road (Donaldson)	7,960	0.2	
78 College Road (Brock)	6,308	0.1	
72 College Road	7,100	0.2	
36 College Road (Bourneuf)	9,126	0.2	
176 Commonwealth (Bea)	18,184	0.4	
Total Middle Campus	1,774,451		40.7
LOWER CAMPUS	1,774,451		40.7
Area bounded by Lower Campus Road,			
Beacon Street, and St. Thomas More]	
Drive (excluding MDC property)	2,279,266	52.3	
2150 Commonwealth Avenue	2,279,200	52.3	
(St. Thomas More Hall)	156,575	2.6	
Total Lower Campus		3.6	EE 0
-	2,435,841		<u>55.9</u>
Total Upper, Middle and Lower Campuses	4,820,576		110.6
NEWTON CAMPUS	1,751,112	40.2	
Total Chestnut Hill and Newton Campuses	6,571,688		150.8
OUTLYING PROPERTIES	1		
Newton	1		İ
262 Beacon Street	19,793	0.45	
258 Hammond Street (Hovey)	178,390	4.1	
292 Hammond Street (Murray)	50,554	1.2	
300 Hammond Street (Connolly)	70,767	1.6	
314 Hammond Street (Haley)	55,710	1.3	1
31 Lawrence Avenue	13,109	0.3	1
67 Lee Road (Canisius)	10,436	0.2	1
55 Lee Road	16,032	0.37	1
	414,791		9.52
Boston			1
2051 Commonwealth (Greycliff)	4,623	0.1	
	4,623		0.1
TOTAL DRODEDTIES OWARDS OV	4,023	1	
TOTAL PROPERTIES OWNED BY BOSTON COLLEGE	6.004.400		100 40
DOSTON COLLEGE	6,991,102		160.42

NOTE: The above statistics do not include rented properties used in University operations.

Source: Buildings and Grounds

BUILDINGS RELATED TO BOSTON COLLEGE OPERATIONS LOCATION AND PRIMARY USE FALL 1982

			Date Constructed
Name	Location	Primary Use	or Acquired
Alumni Hall	74 Commonwealth Ave.	Administrative	1948
Alumni Stadium	Lower Campus	Sports	1957
Bapst Library	Middle Campus	Library	1928
Barat House	885 Centre St.	Jesuit Res. & Admin.	1974
Barry Fine Arts Pavilion	885 Centre St.	Academic & Admin.	1974
Bea House ¹	176 Commonwealth Ave.	Jesuit Residence	1965
Botolph House	18 Old Colony Road	Administrative	1967
Bourneuf House	36 College Road	Administrative	1974
Brock House	78 College Road	Administrative	1972
Campion Hall ²	Middle Campus	Academic & Admin.	1955
Canisius House ¹	67 Lee Road	Jesuit Residence	1966
Carney Hall	Middle Campus	Academic & Admin.	1962
Cheverus Hali	127 Hammond St.	Student Residence	1960
Claver Hall	40 Tudor Road	Student Residence	1956
Connolly Faculty Center	300 Hammond St.	Academic	1975
Cottage and Garage	885 Centre St.	Residence	1974
Cushing Hall	Middle Campus	Academic & Admin.	1960
Cushing House	885 Centre St.	Student Residence	1974
Devlin Hall	Middle Campus	Academic & Admin.	1924
Donaldson House	•	Administrative	1975
Duchesne East	885 Centre St.	Student Residence	1974
Duchesne West	885 Centre St.	Student Residence	1974
Edmond's Hall	200 St. Thomas More Dr.	Student Residence	1975
Faber House	102 College Road	Academic	
Fenwick Hall	46 Tudor Road	Student Residence	1938
Fitzpatrick Hall	137 Hammond St.	Student Residence	1960
William J. Flynn Student	137 Hammond St.	Student Residence	1960
Recreation Complex	Lower Campus	Consulta Ca Andresia	1070
Fulton Hall		Sports & Admin.	1972
Gasson Hall	Middle Campus	Academic & Admin.	1948
Gonzaga Hall	Middle Campus	Academic & Admin.	1913
Greycliff Hall	149 Hammond St.	Student Residence	1958
Gym (Newton)	2051 Commonwealth Ave.	Student Residence	1969
	885 Centre St.	Gymnasium	1974
Haley House	314 Hammond St.	Residence	1969
Hancock House	223 Beacon St.	Residence	1907
Hardey House	885 Centre St.	Student Residence	1974
Higgins Hall	Middle Campus	Academic & Admin.	1966
Hillside A	100 Commonwealth Ave.	Student Residence	1973
Hillside B	100 Commonwealth Ave.	Student Residence	1973
Hillside C (Renamed Rubenstein Hall)			
Hillside D	90 Commonwealth Ave.	Student Residence	1973
Hopkins House	116 College Road	Administrative	1968
Hovey House	258 Hammond St.	Academic	1971
Kenny-Cottle Library	885 Centre St.	Library	1974
Keyes North	885 Centre St.	Student Residence	1974
Keyes South	885 Centre St.	Student Residence	1974
Kostka Hali	149 Hammond St.	Student Residence	1958
Lawrence House	122 College Rd.	Administrative	1968
Law Faculty Wing	885 Centre St.	Academic & Admin.	1974
Loyola Hall	42 Tudor Rd.	Student Residence	1956
Lyons Hall	Middle Campus	Academic & Admin.	1951

McElroy Commons ³	Middle Campus	Students Services & Admin.	1955
McGuinn Hall	Middle Campus	Academic & Admin.	1968
McHugh Forum	Lower Campus -	Ice Skating Rink	1958
Mill Street Cottage	29 Mill Street	Residence	1974
Modular Apartments	Lower Campus	Student Residence	1971
Murray House	292 Hammond St.	Commuter Center	1967
O'Connell Hall	185 Hammond St.	Student Union	1938
Parking Garage	2599 Beacon St.	General Use Parking Facility	1979
Philomatheia Hall	86 Commonwealth Ave.	Academic & Admin.	1920
Putnam Center	885 Centre St.	Academic	1974
Rahner House	96 College Rd.	Academic	1952
Roberts Center	Middle Campus	Academic, Admin. & Gym	1958
Roncalli Hall	182 Hammond St.	Student Residence	1965
Rubenstein Hall	90 Commonwealth Ave.	Student Residence	1973
Service Building	Middle Campus	Admin. & Trade Shops	1948
Shaw House	377 Beacon St.	Student Residence	1962
Commander Shea Field	Lower Campus	Baseball Diamond	1960
Southwell Hall	38 Commonwealth Ave.	Administrative	1937
St. Mary's Hall ⁴	Middle Campus	Jesuity Residence	1917
St. Mary's House	885 Centre St.	Academic & Admin.	1974
St. Thomas More Hall	St. Thomas More Dr.	Administrative	1955
Stuart House (Law School)	885 Centre St.	Academic & Admin.	1974
Theatre Arts Center	Lower Campus	Student Services & Academic	1981
Townhouse	60 Tudor Rd.	Student Residence	1971
Trinity Chapel (Newton)	885 Centre St.	Chapel	1974
Michael P. Walsh Hall	150 St. Thomas More Dr.	Student Res. & Dining Facility	1980
Welch Hall	200 Hammond St.	Student Residence	1965
Weston Observatory⁵	Weston, MA	Research & Admin.	1948
Williams Hall	143 Hammond St.	Student Residence	1965
Xavier Hall	44 Tudor Rd.	Student Residence	1956
	72 College Rd.	Jesuit Residence	1970
l	31 Lawrence Ave.	Academic	1979
l ———	55 Lee Road	Residence	1978
1	262 Beacon Street	Jesuit Residence	1981
1 _			

^{&#}x27;Rented to Jesuit Community of Boston College.

Source: Space Management

SUMMARY OF BUILDING USE FALL 1982

Building Use	Number of Buildings
Student Residences¹	23
Administrative	12
Academic and Administrative ²	21
Jesuit Residences	5
Miscellaneous Use ³	_18_
TOTAL	79

^{&#}x27;Keyes North and South = 1, Duchesne East and West = 1, Hillside A&B = 1, Hillside C&D = 1, Modulars = 1

Source: Space Management

²Academic & Administrative = classrooms and offices.

³Student Services in McElroy Commons include bookstore, dining halls, mail room, U.S. Post Office.

^{*}Owned by the Jesuit Community of Boston College.

⁸Land rented from the New England Province of the Society of Jesus. Building owned by Boston College.

²Academic and Administrative = offices and classrooms. Also includes Weston Observatory.

³Includes gymnasiums, libraries, student union, etc.

CLASSROOMS FALL 1982

Building	Number of Classrooms	Stations
Barry	5	474
Campion	14	691
Carney	25	1,107
Cushing	11	818
Devlin	2	373
Fulton	11	· 904
Gasson	18	929
Higgins	8	657
Kenny-Cottle Library	1	125
Lyons	10	537
McGuinn	15	551
Stuart	8	555
Theater Arts Center	1	20
Total	129	<u>20</u> 7,741

Source: Space Management

DINING FACILITIES FALL 1982

Name	Location	Capacity
Eagle's Nest Snack Bar	McElroy Commons	500
Faculty Dining Room	McElroy Commons	175
Lyons Cafeteria	Lyons Hall	550
McElroy Dining Hall	McElroy Commons	1,000
Newton Campus Cafeteria	Stuart House	360
Newton Campus Snack Bar	Stuart House	200
Trustees' Board Room	McElroy Commons	40
Walsh Hall Dining Facilities	Michael P. Walsh Hall	650_
Total Capacity		3,475

Source: Dining Department

OFFICES FALL 1982

CHESTNUT HILL				NEWTON CAMPUS	
Building	Number of Offices	Building	Number of Offices	Building	Number of Offices
Alumni Hall	8	Hopkins House	11	Barat House	3
Bapst Library	8	Lawrence House	11	Barry Fine Arts Pavilion	25
Botolph House	10	Lyons Hall	74	Law Faculty Wing	21
Bourneuf House	9	McElroy Commons	32	Kenny-Cottle Library	8
Brock House	7	McGuinn Hall	188	Stuart House	63
Campion Hall	56	Philomatheia Hall	7	St. Mary's House	3
Carney Hall	230	Roberts Center	24	·	
Cushing Hall	55	Rubenstein Hall	12	Subtotal	123
Devlin Hall	40	Service Building	17		
Donaldson House	7	Southwell Hall	26	Weston Observatory*	17
Fulton Hall	90	St. Thomas More Hall	83	•	
Gasson Hali	39	31 Lawrence Ave.	8		
Higgins Hall	54	72 College Rd.	8		
Hillside D	7				
Hovey House	8	Subtotal	1,129	Total Offices	1,269

^{*}In addition to 17 offices, Weston Observatory houses 12 laboratories.

Source: Space Management

FACILITY CAPACITIES FALL 1982

Facility	Location	Lecture Seating	Dinner Seating	Reception Standing
Athletic		_		
Alumni Stadium	Lower Campus			
Sporting Events		32,000	_	_
Field Seating		3,000	_	_
William J. Flynn Student Recreation Complex	Lower Campus	4,000	2,500	4,000
(New Wing)	•	•	·	
McHugh Forum	Lower Campus			
Sporting Events	·	4,000	-	_
Floor Seating		2,400	-	_
Roberts Center	Middle Campus	-		
Sporting Events	•	4,029	-	_
Floor Seating		800	550	-
Auditoriums				
	Newton Campus	330	_	_
Barry Fine Arts Pavilion 223 Cushing Hall 001	Middle Campus	230	= =	_
Devlin Hall 008	Middle Campus	320	= =	_
Fulton Hall 412	Middle Campus	220	_	_
Gasson Hall 305	Middle Campus	104	_	_
Higgins Hall 304	Middle Campus	160	-	_
Higgins Hall 307	Middle Campus	160	_	-
McGuinn Hall 121	Middle Campus	275	_	_
Stuart Hall 411	Newton Campus	135	_	_
Stuart Hail 315	Newton Campus	180	_	
Theater Arts Center	Lower Campus	650	-	-
Conference Rooms				
Murray Conference Room	McElroy Commons	100	_	_
Putnam Center (2 Conference Rooms)	Newton Campus	25/room	_	_
Roberts Lounge	St. Thomas More Hall	30	_	75
Trustees' Board Room	McElroy Commons	40	40	-
Dining Halls*				
Eagle's Nest	McElroy Commons	_	500	-
Faculty Dining Room	McElroy Commons	-	125	-
Lyons Cafeteria	Lyons Hali	_	500	-
McElroy Dining Hall	McElroy Commons	_	900	· -
Newton Campus Cafeteria	Stuart House	-	250	_
Newton Campus Snack Bar	Stuart House	-	200	-
Walsh Hall Dining Facilities	Michael P. Walsh Hall	-	518	-
Houses			_	
Alumni Hall	74 Commonwealth Avenue	-	80	125
O'Connell Hall	185 Hammond Street	-	-	200
Philomatheia Hall	86 Commonwealth Avenue	-	80	125
Lounges	haid die Come		60	100
Cushing Faculty Lounge	Middle Campus	-	60	100
McElroy Student Lounge	McElroy Commons	-	-	100
McGuinn 3rd Floor Lounge	Middle Campus	-	50 50	75
McGuinn 5th Floor Lounge	Middle Campus	-	50	75
Multi-Purpose	Adiddle Com.	200		
Campion Auditorium	Middle Campus	300	•••	-
Gasson T-100	Middle Campus	300	200	400
Newton Chapel	Newton Campus	500	-	-

^{*}Capacities shown for dining facilities are those used for function seating, and therefore differ from capacities for student dining.

Source: Bureau of Conferences

Note: University facilities are available for function purposes through the Bureau of Conference and/or the primary user responsible for the facility.


All facilities are not available to all groups. The capacity figures are those used by the Bureau of Conferences in determining appropriate space needs for functions being scheduled.

RESIDENCE HALL CAPACITIES 1982-83

	-	Living Units	Students	Staff*	Total
CHESTNUT HILL					
Upper Campus					
Cheverus	127 Hammond Street	68	135	3	138
Claver	40 Tudor Road	40	75	3	78
Fenwick	46 Tudor Road	74	142		145
Fitzpatrick	137 Hammond Street	73	141	3 3 3 2 2 3	144
Gonzaga	149 Hammond Street	80	154	3	157
Kostka	149 Hammond Street	81	159	3	162
Loyola	42 Tudor Road	52	101	>	103
Roncalli	182 Hammond Street	69	134	<u>ءَ</u>	137
Shaw	377 Beacon Street	8	21	l ĭ	22
Townhouse	60 Tudor Road	51	98		100
Welch	200 Hammond Street	76	150	آ ءَ	153
Williams	142 Hammond Street	72	138	l š	141
Xavier	44 Tudor Road	40	78	Ž	80
		784	1,526	2 3 3 <u>2</u> 34	1,560
Lower Campus			1,020	5.4	1,500
Edmond's Hall	200 St. Thomas More Drive	206	702	١ ,	000
Hillside A	100 Commonwealth Avenue	36	792 -210	8	800
Hillside B	100 Commonwealth Avenue	29	152	3 2	213
Hillside D	90 Commonwealth Avenue	24	188	2	154 190
Modulars	St. Thomas More Drive	86	498	9	
Michael P. Walsh Hall	150 St. Thomas More Drive	144	784	18	507 802
Rubenstein Hall	90 Commonwealth Avenue	42	174	10	
	oo oommonwedidi Avende	- 42 567		<u>3</u> 45	177
NEWTON CAMPUS		567	2,798	45	2,843
Cushing	885 Centre Street	64	110	ا م	100
Duchesne East	885 Centre Street	64 64	119 132	3	122
Duchesne West	885 Centre Street	72	132 129	3 2	135
Hardey	885 Centre Street	96	174	3	131
Keyes North	885 Centre Street	74	140		177
Keyes South	885 Centre Street			5	145
,	CO COMIC Officer	<u>57</u> 427	<u>105</u> 799	<u>3</u> 19	108 818
OFF CAMPUS		721	733	ו פו	010
Greycliff	2051 Commonwealth Avenue	25	38	2	40
Total		1,803	5,161	100*	5,261

^{*}Area Directors not included. Source: Housing Office

FINANCE



FOR THE FIVE YEARS ENDED JUNE 30, 1982 (DOLLARS IN MILLIONS)

	1978	1979	1980	1981	1982
Revenues					
Tuition and Fees	\$39.6	\$41.9	\$46.2	\$53.6	\$60.2
Contracts and Grants	9.5	10.0	13.8	14.2	13.8
Organized Activities	1.8	1.4	1.7	2.3	2.7
Gifts, Investments and Other*	3.7	4.5	5.1	10.4	12.5
Auxiliary Enterprises	10.7	11.6	13.2	16.7	18.5
Total Revenue	65.3	69.4	80.0	97.2	107.7
Expenditures and Transfers					
Instruction	23.4	25.1	27.9	30.7	35.3
Libraries	2.3	2.5	2.8	3.4	3.9
Sponsored Research	3.1	3.4	4.1	4.3	4.8
Student Services	2.7	3.0	3.2	3.6	4.2
Organized Activities	2.4	2.3	2.5	2.9	3.4
Plant Maintenance	5.0	5.1	6.1	7.5	8.2
General Administration	5.9	6.3	6.7	8.1	9.6
Student Aid/Loans	6.4	7.0	9.4	11.1	11.1
Auxiliary Enterprises	11.4	12.3	13.4	16.4	17.9
Other Transfers (Net)*	2.6	2.3	3.6	9.1	9.1
Total Expenditures and Transfers	\$65.2	\$69.3	 \$79.7	 \$97.1	\$107.5

^{*}For fiscal years 1980, 1981 & 1982 Gifts and Other Transfers include gifts restricted to Endowments and Plant Funds; fiscal years 1978 & 1979 have been restated to include similar gifts.

Source: Office of the Controller

H.E.F.A. BOND ISSUES*

Issue	Amount of Issue	Date of Issue	The Project
Series A	\$20,875,000	April 24, 1974	Edmond's Hall construction; refinancing of existing dormitory and recreational facilities.
Series B	15,800,000	October 20, 1976	Improvement, renovation, construction to existing facilities.
Series C	14,150,000	June 27, 1979	New Dormitory and Dining Hall; Parking Garage facility construction.
Series D	5,350,000	November 24, 1980	Theater Arts Center construction; refinancing of central boiler facility.

^{*&}quot;The Massachusetts Health and Educational Facilities Authority is a body politic and corporate and a public instrumentality of The Commonwealth of Massachusetts... The purpose of the Authority is essentially to provide assistance for nonprofit institutions for higher education and nonprofit hospitals in the construction, financing and refinancing of projects to be undertaken in relation to programs for higher education and health care." — Official Statement, Boston College Issue, Series C

Source: Office of the Financial Vice President and Treasurer

TUITION AND FEES FOR THE EIGHT YEARS ENDED JUNE 30, 1983

	1976	1977	1978	1979	1980	1981	1982	1983
Undergraduate Schools				·				
Arts & Sciences, Education,	ļ			I				
Management, Nursing	\$2,950	\$3,175	\$3,420	\$3,645	\$3,980	\$4,530	\$5,180	\$6,000
Evening College (per course)	200	210	220	230	240	250	275	305
Summer Session (per credit hour)	70	75	75	80	88	96	106	120
Graduate Schools								
Arts & Sciences (per credit hour)	95	100	105	113	130	150	170	194
Law School	2,950	3,200	3,500	3,810	4,200	4,900	5,625	6,575
Management (per credit hour)	80	86	100	113	130	150	180	210
Social Work	2,900	3,125	3,380	3,645	3,980	4,600	5,260	5,900
MSW part-time (per credit hour)	_	_	_	<u> </u>	110	130	150	170
DSW part-time (per credit hour)	_	-	-	_	130	150	170	190
Room Charge Per Student								
Upper Campus, South Street*	750	775	850	950	1,050	1,190	1,350	1,510
Modulars	900	950	1,050	1,150	1,250	1,450	1,640	1,850
Hillside-3 bedroom	950	975	1,050	- 1,150	1,250	1,450	1,640	1,840
Hillside-2 bedroom	1,000	1,025	1,100	1,200	1,300	1,490	1,680	1,880
Edmond's Hall (Reservoir)	1,000	1,025	1,100	1,200	1,300	1,490	1,680	1,880
Newton	750	775	850	950	1,050	1,190	1,350	1,510
Kilsyth	850	-	_	-	-	-	-	-
Cleveland Circle	750	775	-	-	-	-	-	-
Pine Manor, St. Gabriel's	l -	-	-	950	1,050	-	-	-
More Drive Dormitory	-	j -	-	-	-	1,330	1,500	1,680
Board Per Student	700	750	825	875	1,025	1,236	1,434	1,600
Representative Fees								
Laboratory (Science)	100	100	100	100	100	120	130	144
Undergraduate Government	20	24	24	24	24	24	30	30
Graduate Student Association	5	5	5	5	5	7	7	7
Health	60	70	70	70	80	91	97	112
Recreation	25	32	32	32	35	45	52	60

^{*}South Street properties sold in 1981.

Source: Office of the Controller

BOSTON COLLEGE TUITION RESTATED IN 1967 DOLLARS

Academic Year	Consumer Price Index*	Tuition in Absolute Dollars	Tuition in 1967 Dollars
1968/69	106.4	1,600	1,504
1969/70	112.9	2,000	1,771
1970/71	119.1	2,240	1,881
1971/72	123.1	2,500	2,031
1972/73	127.3	2,600	2,042
1973/74	138.5	2,650	1,913
1974/75	155.4	2,800	1,802
1975/76	166.3	2,950	1 <i>,7</i> 74
1976/77	174.3	3,175	1,822
1977/78	186.1	3,420	1,838
1978/79	202.9	3,645	1,796
1979/80	229.9	3,980	1,731
1980/81	258.4	4,530	1,753
1981/82	281.5	5,180	1,840
1982/83	298.4**	6,000	2,011

^{*}CPI measured at December 31st of academic year. Source: Department of Commerce Economic Indicators, July 1982.

Source: Office of the Financial Vice President and Treasurer

CONTRACTS AND GRANTS* SOURCE AND APPLICATION OF FUNDING (THOUSANDS OF DOLLARS)

	1978	1979	1980	1981	1982
SOURCE					,
Federal Gov't.	\$8,409	\$ 8,757	\$11,958	\$12,662	\$12,225
State Gov't.	432	353	706	785	747
Local Gov't.	127	443	595	217	162
Non-Gov't.	555	464	475	534	702
Total	\$9,523	\$10,017	\$13,734	\$14,198	\$13,836
APPLICATION					
Sponsored Research	4,052	4,384	5,329	5,700	6,241
Other Sponsored Programs	2,287	2,207	3,124	3,169	3,210
Student Aid	3,184	3,426	5,281	5,329	4,385
Total	\$9,523	\$10,017	\$13,734	\$14,198	\$13,836

^{*}The amounts represent actual accounted expenditures for the referenced fiscal year. They are not reflective of awards made to the University for that year.

Source: Office of the Controller

^{**}Estimate

SUMMARY OF CONTRACT AND GRANT AWARDS JULY 1, 1981 — JUNE 30, 1982

	No. of Awards		Award Total
Graduate School of Arts & Sciences			
Biology	7		\$ 485,400
Chemistry	17		841,200
Fine Arts	2		32,500
Geology & Geophysics			1,223,400
Weston Observatory	6	1,203,300	
Chestnut Hill	1	20,100	
Physics	13		1,899,800
Psychology	3		132,900
SWRRI	3		307,400
Sociology	2		235,400
Space Data Analysis Lab	3		1,663,900
Miscellaneous	1		41,000
School of Education			1,718,100
Special Education	7	556,400	
Campus School	3	600,000	
Center for Testing	4	47,600	
Other	5	514,100	
Law School	2		59,200
School of Management	2		167,100
School of Nursing	7		832,600
School of Social Work	4		125,500
Other	6		200,400
TOTAL	98		\$9,965,800

Source: Office of Research Administration

SELECTED CONTRACT AND GRANT AWARDS* 1981-82

Title	Source of Funding	Amount
BIOLOGY DEPARTMENT		
Biochemistry of Insect Cuticle	Dept. of Health & Human Services	56,600
Control of Differentiation: Drosphilia Chorion Genes	Dept. of Health & Human Services	84,300
Sonntag Foundation Institute for Cancer Research	Sonntag Foundation	300,000
CHEMISTRY DEPARTMENT		
Chemiluminescence and Laser Induced Flourescence	U.S. Air Force Office of Scientific Research	67,600
Exoergic Gas Phase Reactions of Boron and Carbon Atoms	National Science Foundation	57 <u>,</u> 400
Active-site Directed Inhibitors of Phospholipase A ₂	Dept. of Health & Human Services	50,300
The Molecular Basis of Cellular Control Mechanisms	Dept. of Health & Human Services	124,300
Heterocyclics Synthesis: Rubrolone and Other Pyridines	Dept. of Health & Human Services	102,000
Synthesis of Streptolyoligin and Its Congeners	Dept. of Health & Human Services	120,800
On the Soret Effect in Ionic Solutions	National Science Foundation	82,300
Carbon Dioxide Via Transition Metal Coordination	Office of Naval Research	65,000
Synthetic Utility of Metal- Stabilized Carbenium Ions	Dept. of Health & Human Services	50,500
GEOLOGY & GEOPHYSICS DEPARTMENT -	Weston Observatory	
Seismotectonic Study of New England and Adjacent Areas	Nuclear Regulatory Commission	316,100
Conduct Geokinetic Environmental Investigation	U.S. Air Force	83,800
Collection and Processing of Magnetometer Measurements	U.S. Air Force	481,000
A Study of Seismicity and Tectonics in New England	Nuclear Regulatory Commission	248,000
Correlations over the Avalon Platform of Mass., R.I. & Conn.	National Science Foundation	70,000
PHYSICS DEPARTMENT		
Large Spacecraft in the Magnetospheric Environment: Interactions, Modeling and Technology Specifications	U.S. Air Force	1,170,000
Intermediate Time Scale Variations of Solar-Terrestrial	National Science Foundation	125,000
Dynamics of the Stratosphere, Mesosphere and Lower Thermosphere	National Science Foundation	130,000
Thermospheric Structure Variations During High Solar and Magnetic Activity Conditions	U.S. Air Force	162,500
Election and Ion Distribution at High Latitudes	U.S. Air Force	60,000

Title	Source of Funding	Amount
PSYCHOLOGY DEPARTMENT Study of the Development of Non-Literal Symbol Use	Spencer Foundation	89,100
Program Impact Study Public Assistance Data Laboratory AFCD/HR Caseload and Expenditure Forecasting and Evaluation Models for New York	Dept. of Health & Human Services Dept. of Health & Human Services State of New York	95,900 138,700 72,900
SOCIOLOGY DEPARTMENT Program in Social Economy and Social Policy	Dept. of Health & Human Services	105,800
Professionals as Workers	Dept. of Health & Human Services	129,600
SPACE DATA ANALYSIS LABORATORY Analysis of Optical Emissions Seasat Altimeter	U.S. Air Force U.S. Air Force	1,488,000 135,000
SCHOOL OF EDUCATION, Division of Special		
Preservice Program for Low Incidence and Special Target Populations	U.S. Dept. of Education	140,200
Preservice Program for Low Incidence and Special Target Populations	U.S. Dept. of Education	147,400
Preparation of Teachers of Orientation	U.S. Dept. of Education	69,300
and Mobility Develop Techniques for Improving Communication with the Blind	U.S. Dept. of Transportation	150,000
SCHOOL OF EDUCATION, Campus School		
Early Childhood Program Support Personnel for Severely	Local Towns Commonwealth of Massachusetts	50,500 62,100
Multi-Handicapped Children Campus School 1981-82	Local Towns	479,000
SCHOOL OF EDUCATION, Other		
District II/Boston College Collaborative	City of Boston	99,700
Assuit University Fellowship Progam	World Bank	375,000
SCHOOL OF MANAGEMENT Small Business Development Center	Small Business Administration Univ. of Massachusetts	160,400
SCHOOL OF NURSING		404 000
Recruitment and Retention of the Disadvantaged Student	Dept. of Health & Human Services	134,300
Professional Nurse Traineeship Program — Long-Term	Dept. of Health & Human Services	280,200
BCSN-HMS Program in MCH	Dept. of Health & Human Services	58,100
Adult Primary Care — Clinical Specialist	Dept. of Health & Human Services	194,700
Psychiatric Nursing	Dept. of Health & Human Services	127,600
SCHOOL OF SOCIAL WORK Social Work — Community Mental Health	Dept. of Health & Human Services	76,200
MISCELLANEOUS Special Services Program — "Learning to Learn"	Dept. of Health & Human Services	145,600

^{*}Selected awards are greater than \$50,000 Source: Office of Research Administration

NOTES

LIBRARIES

Prologus in Bibliam

ed Pauling prefer oc olbus pinine irici tradunt: intrantt perfes pertranuit bistorie libris. Capitulum primum cancalum: albanos: levibas: massacrass.



IKater

Imbrofi /

no tha mi/

bi munu /

kula perfe

reno: vetu /

lit fimul 2

luaniffimal

lit fimul 2
fuaulfimal
litteras q a
pacipio a
micitiarus
fidem pro
bate (am fi

del 2 veteris aniicitie noua preferebant. Clera enimilla necessitudo est a ebristi gintino copulata qua non vtilitas rei fa millaris:non pacientia tin corporamino fabdola z palpas adulationed pel timoz 2 bluinarum kripturarum frudia conci llant. Legimus in veteribus biftoris: quoldas iuftraffe puincias:nonos adnife populos:maria tranfilic: vi cos quos cr libris noucranticoram quoca viderent. Sic pythagoras memphiticos vates:fic plato cgyptum' z archytam tarentinű: cames oram italie que quondam magna grecia vicebaturilaboriofillime peragra uirivi qui athenie magister crat e potée: cuiulo voctrinas achademie gymnafia personabant: ficret peregrinus ates visel pulus:malens aliena verecunde viscere o ina impudenter gerere. Denigs cu lite teras quafitoto orbe fugientes perfequi turicaptus a piratis a venundatus: ty/ tins vinctus a krunsitamen quia philo lopbus matte ementele futt. 21d titum liuium lacteo cloanétie fonte mananté: oc vitimis bispante galliartics simbus: quoldas venile nobiles legimus: quos ad conteplationes ful roma no trarerat: vnius hominis fama perdurit. Babuit ala cias inauditum omnibus feculis ce lebrandfich miraculum:vt vebem tantū ingressi : alind ertra vibem quererent. Apollonius fine ille magus: vt vnlgus

rici tradunt: intrantt perfas: pertrafiuit caucalum:albanos:levtbas:mallagetas: opulentifima indie regna penetranit:2 ad extremu latillimo phylon amne tralid imilio peruenit ad brachmanasivt biary cham in throno fedentes aureors pe tan tall fonte potantem:inter paucos visci, pulos:ve natura:ve mostbus:ae ve curfu vierum 2 lyderus audiret vocente. Inde per clamitas:babylonios:chaldcos:me/ dos: allyrios: parthos: fyros: phenices: arabes: paleftinos: reverino ad alexani driam: perrexit ad ethiopiam: of gying melan eild mamilliomal s eathdrolon videret in labulo. Innenit ille vir obig ad officeretie femper proficiens: knip fe melioz fieret. Scripfit fuper boe pleniffi. me octo voluminibus philofratus. 2

Tid loquar oc feculi bolbus eum apostolus Ibaulus: vas electicis a magister genting qui ve pseientia tanti in le bolvitte loquebat vicens. Zin exper rimentas queritis cius qui in me loquit chafftie post vamakum arabian lustra tamascendit bierosolymam: vt videret petrum: manfit apud en victus quin decimiliboc enim mysterio bebdoadis 2 ogdoadie:futurus gentiff predicator in firucidus crat. Ruriumos poli annos quattuordecim affampto barnaba 216 toerpolait cum apoliolis enangelium; ne forte in vacuum currette aut cucur/ riffet. Dabet nelejo quid lateria energie vine vocis actus: 2 in aures vifcipuli ve auctoris ore traffula fortius lonat. Unde reschynce cum rood arularet alegere turilla bemoftbenie oratioiqua aduer/ fus cum babucrat : mirantibus cunctis satos landantibus inipirans att. O pid fi ti iplam audifictio bestiam: lua verba re-

Le poe vicore fit aliquid in me taliciquod pel pollis a me andirervet velle vikerested quo ardor trius e vicen difindium etiam abig nobis per le probari vebeat. Ingenium vocile è fine voctore laudabile est. Non quid innentas led quid queras consideramus. Toollis cera e ad formandus facilise etiam si artisicis e plaste cessent manus; tamé vir-

Zict.9. C. 1.tbi.1. 26 2.co.13.21

Bal.I.b

36/d2.2 b

BOSTON COLLEGE LIBRARIES

	
Bapst Library	Main Library, Middle Campus
Geophysics Library	Weston Observatory Weston, MA
Law Library	Kenny-Cottle Library Newton Campus
Newton Study Center	
(Undergraduate) .	Newton Campus
School of Management Library	Fulton Hall, 2nd Floor
School of Nursing Library	Cushing Hall, 4th Floor
School of Social Work Library	McGuinn Hall, Basement
Science Library	Devlin Hall, Rooms 103-108
Special Collections	More Hall, Rooms 215-216

Source: University Librarian

EXPENDITURES FOR LIBRARY MATERIALS

Library	1977-78	1978-79	1979-80	1980-81	1981-82
Bapst	\$334,521	\$389,401	\$444,193	\$ 555,014	\$ 618,504
Law	112,084	130,422	143,384	229,594	261,680
Management	44,324	69,688	96,104	99,436	109,589
Nursing	24,380	34,300	39,101	48,210	52,079
Science	104,144	125,996	147,344	190,809	178,461
Social Work	10,142	13,723	14,602	18 <i>,77</i> 7	19,955
Total	\$639,595	\$763,530	\$884,728	\$1,141,840	\$1,240,268

Source: Office of the Controller

HOLDINGS BY INDIVIDUAL LIBRARIES — 1982

		Periodical	
Library	Volumes	Subscriptions	Microform Units
Bapst & Newton Study Center	542,091	2,619	519,994
Law	136,836	706	199,453
School of Management	65,503	857	43,417
School of Nursing	37,033	666	28,916
Science	55,621	560	50,316
Weston	10,655	42	404
Social Work	27,294	378	854
Special Collections	39,000	-	=,
Total	914,033	5,828	843,354

Source: University Librarian

CIRCULATION STATISTICS

Interlibrary						
Year	Student	Faculty	Loans	Reserve	Total	
1977-78	78,609	12,406	3,420	113,107	207,542	
1978-79	86,940	12,690	5,366	130,833	235,829	
1979-80	96,876	13,333	7,901	152,369	270,479	
1980-81	94,584	12,762	5,463	170,123	282,932	
1981-82	106,670	14,335	7,005	178,615	306,625	

Source: University Librarian

SPECIAL LIBRARY SERVICES

COMPUTER SEARCHES

Customized computer literature searches are available to the Boston College Community on over 225 databases. A computer search is an alternative to manual literature searching. It is recommended when a literature search involves several concepts or groups of concepts, or when limiting factors (e.g., type of publication, language, date of publication) are introduced. Databases are available in biomedicine, all areas of business and economics, most areas in the humanities and social sciences, all of the sciences, technology and engineering. There are also a substantial number of multidisciplinary databases as well as databases which cover specific types of publications (e.g., newspapers, dissertations, audiovisual material, patents).

Most of the databases are *bibliographic* in nature, that is, they lead the user to printed sources of information. However, an increasing number of databases are *nonbibliographic*. These files contain the actual textual or numeric data in complete format thereby eliminating the need to consult an additional printed source for the data.

A complete list of the databases available for searches, request forms, and further information can be obtained from the reference staff in each library.

INTERLIBRARY LOAN

The Interlibrary Loan Service is offered to students, faculty, administration and staff, to facilitate obtaining materials not available in the Boston College Libraries. Books, photocopies of journal articles, microfilm, theses, and government documents can be borrowed from other libraries. Except for unusual items, the waiting period is from one to four weeks; for anyone willing to use the material at the holding library, a computerized system will provide locations within twenty-four hours of the request. Request forms and further information are available from the reference staff in each library.

BOSTON LIBRARY CONSORTIUM

The library is a member of the Boston Library Consortium, a group of area libraries which includes Brandeis, Boston University, Tufts, Wellesley, Northeastern, MIT, Massachusetts State Library, Boston Public Library, and University of Massachusetts. Faculty and graduate students may apply for a Consortium borrowers card at the reference department in Bapst. The Consortium maintains a central office at the Boston Public Library, publishes a newsletter, and maintains the following committees: Directors, Acquisitions, Serials, Readers' Services, and Cataloging. Further information may be found in the User Guide and the Consortium Handbook, available in all libraries.

UNITED STATES GOVERNMENT PUBLICATION

In 1963 Boston College was designated one of the two depository libraries in this congressional district. This status entitles Boston College Libraries to receive on a selective basis United States government publications at no cost with the stipulation they be made available to the general public. The extensive collection is housed in each of the libraries on campus. Most of the material circulates in the same manner as books. Inquiries related to the retrieval and use of government documents should be directed to the Government Documents Department at Bapst Library.

NEW ENGLAND LIBRARY INFORMATION NETWORK

Through membership in the New England Library Information Network (NELINET), there is on-line access to publishing, cataloging, and inter-library loan location information from the data bank of OCLC, Inc. which contains over 8.6 million records from the Library of Congress and some 2,900 other contributing institutions.

Source: University Librarian

SPECIAL COLLECTIONS

Many rare and valuable materials are included in Special Collections, ranging from medieval manuscripts to modern limited editions, fine bindings, autographed copies, and letters of established authors. Because of their scarcity, value, or fragile nature access is limited. Below are brief notes on some of the more outstanding collections. Contact the Special Collections Librarian for further information.

BELLOC COLLECTION

The library and personal papers of Hilaire Belloc (1870-1953). Over 8,100 volumes; 150 manuscripts; 6,000 letters, including correspondence with several outstanding literary figures.

CITYWIDE COORDINATING COUNCIL

These archives contain materials documenting the Council's work in the court-ordered desegregation of the Boston Public Schools through busing.

CONGRESSMAN ROBERT F. DRINAN ARCHIVES

These archives document the ten years (1970-1980) during which Robert F. Drinan, S.J. served as the representative of the fourth congressional district of Massachusetts. It includes legislative and general correspondence, committee hearings and reports, voting records, speeches, campaigns, and local office files.

FRANCIS THOMPSON COLLECTION

This, the most complete collection of Thompsoniana in existence, includes first and rare editions, manuscripts, notebooks, letters, and other material relating to the poet, his time (1859-1907) and his work.

IRISH COLLECTION

This collection contains rare and limited editions of works dating from the 17th century to the present, in all fields of knowledge, with emphasis on history and literature. These special holdings are augmented by large numbers of books in the Bapst circulating collection. Early manuscripts and letters, as well as those of modern authors, add depth and interest to the published works. The collection is a rapidly growing one, and benefits from generous donors; among them is the Eire Society of Boston, which recently deposited its archives here.

JESUITANA

A collection of early and rare works by and about Jesuits. It includes *Lettere e Relazione Orientale*, a series of annual letters from Jesuit missionaries in Indo-China, Tibet, Japan, etc., published in Italy between 1590 and 1661. Most treasured is an original letter of St. Francis Xavier to John III, King of Portugal, dated January 31, 1552.

LITURGICAL COLLECTION

This collection seeks to document and illustrate the transitions in Catholic thought and piety that have occurred in this century, especially in the area of the liturgy. It includes books, periodicals, music, religious art, devotional material, unpublished manuscripts, and the papers of those most responsible for initiating and implementing renewal.

MERTON COLLECTION

The original typescript and galleys of *The Seven Storey Mountain* are gifts of Thomas Merton (1915-1968), along with galleys of *The Waters of Siloe*, and his own copy of *The Poetry and Prose of William Blake*. There is an autographed copy of each book published by him, and numerous periodicals containing the first printing of poems and essays, many of them uncollected.

MEYNELL COLLECTION

The most extensive collection in the Western Hemisphere of the works of Wilfrid and Alice Meynell and three of their children — Everard, Viola, and Sir Francis — providing a well-rounded view of this remarkable family of poets, biographers, novelists, essayists, editors and publishers over a period of nearly 75 years (ca. 1875-1950).

MORRISSEY COLLECTION OF JAPANESE PRINTS

Of particular value to those interested in the history of Japanese art this collection contains over 100 prints, paintings, and reproductions, Japanese artifacts, and several books. Especially noteworthy are landscape designs of Hiroshige (1797-1858) and Hokusai (1760-1849).

PATMORE COLLECTION

Coventry Patmore (1823-1896), poet, essayist, critic, close friend of Francis Thompson and of the Meynells, is represented here by numerous first editions, manuscripts, articles, book reviews and letters. Among the correspondents are Arnold, Browning, Carlyle, Emerson, Hawthorne, Rossetti, Tennyson and Thackeray.

STOUT COLLECTION

The library and papers of Rex Stout (1886-1975), creator of the Nero Wolfe mystery stories contain 1,054 volumes, including over 700 foreign editions in various languages; 125 literary manuscripts, many with the author's corrections; 7 cases of correspondence.

WILLIAMS COLLECTION

Approximately 10,000 books and pamphlets are contained in this collection, which provides valuable source material on the ethnology, social and natural history of the West Indies, with special emphasis on Jamaica. Some unusual items of Africana and Judaica are also included.

THE BOSTON COLLEGE GUILD OF ST. LUKE OF BOSTON HEALTH ETHICS COLLECTION

Initiated in 1974, this contains books, pamphlets, periodicals, reprints and audio-visual materials which concern the ethics of medicine and health care.

RITA KELLEHER COLLECTION

In recognition of her twenty-five years of service to the School of Nursing, including twenty years as Dean, this collection contains archival, historical, research, and other significant materials in nursing.


NATIONAL HEALTH PLANNING INFORMATION CENTER

The Boston College School of Nursing Library is one of the twenty six United States and European depositories for NHPIC non-copyrighted materials in microfiche format. These cover a variety of topics relevant to health planning and resources with a strong nursing component. Consult the Librarian and Reference Librarian for additional information in regard to the scope and use of this collection.

Source: University Librarian

NOTES

ATHLETICS



VARSITY SPORTS 1981-82

Men's Varsity	Participants	Women's Varsity	Participants
Baseball	25	-	_
Basketball	14	Basketball	14
Cross-Country	13	Cross-Country	12
-	_	Fencing	4
-	· -	Field Hockey	31
Football	105		-
Golf	18 ,	Golf	4
Ice Hockey	30	.=	
Lacrosse	30	Lacrosse	26
Sailing	10	Sailing	8
Skiing	13	Skiing	13
Soccer	2 5	Soccer	32
Swimming	25	Swimming & Diving	33
Tennis	10	Tennis	15
Track-Indoor	50	Track-Indoor	33
Track-Outdoor	50	Track-Outdoor	29
_	-	Volleyball	16
Wrestling	10	- '	-
Total	428	Total	270

Source: Sports Information Office

CLUB SPORTS 1981-82

Men's Club	Participants	Women's Club	Participants 2
Rugby	60	Ice Hockey	22
Volleyball	15	Softball	20
Waterpolo	15	Waterpolo	15
	Coed C	lub Sports	
	J	ludo	
	K	arate	
	Vol	lleyball	

INTRAMURALS 1981-82

Sport	Men Teams	Participants	Sport	Women Teams	Participants	Sport	Co-ed Teams	Participants
Basketball	76	815	Basketball	17	215	2 on 2	_	21
-			-			Golf	-	14
Field Goal Kickin	g -	17	-			_		
Ice Hockey	19	251	-			_		
Racquetball			Racquetball			Racquetball		
Doubles	30	60	Doubles	11	22	Doubles	24	48
Singles	-	88	Singles	_	29	-		
Soccer	29	364	Soccer	5	77	_		
_			-			Road Race	_	135
Softball	8	105	-			Softball	26	383
Table Tennis	-	27	Table Tennis	-	5	_		
Tennis			Tennis			Tennis		
Doubles	24	48	Doubles	16	32	Doubles	13	26
Singles	-	68	Singles	-	56	-		
Touch Football	24	320	_			-		
-			Volleyball	24	318	Volleyball	61	816
Total		2,163	Total		 754	Total		1,443

Source: Sports Information Office

•
Basketball
Dance
Exercise
Figure Skating
Jogging
Racquetball
Swimming
Tennis
Volleyball
Weightlifting

Lessons

Exercise
Fencing
Figure Skating
Golf
Life Saving
Modern Dance
Racquetball
Scuba Diving
Squash
Swimming
Tennis
Water Safety

VARSITY SPORTS RECORDS

Men's Records	1977-78 W-L-T	1978-79 W-L-T	1979-80 W-L-T	1980-81 W-L-T	1981-82 W-L-T
Football	6-5	0-11	5-6	7-4	5-6
Basketball	15-11	21-9	19-10	23-7	22-10
Ice Hockey	24-10	16-14	25-7-1	20-8-3	19-11
Wrestling	5-5	- 6-5	7-7	5-13	9-7
Soccer	6-9-1	13-5	9-6-5	15-3-3	13-7-1
Lacrosse	2-9	6-7	7-7	9-6	5-9
Tennis	11-1	11-0	9-4	11-1	7-7
Baseball	14-10-1	6-18	8-15	11-12	13-12
Swimming	7-4	8-4	5-6	7-1	3-5
Golf	7-7	5-8	8-7	2-6	8-6
Women's Records		-			
Basketball	4-10	5-13	11-12	12-11	10-15
Field Hockey	7-3-2	6-3-3	4-12-2	5-10-2	6-9-1
Swimming	10-0	5-7	5-5	6-2	7-3
Tennis	7-2	8-11	4-8	4-3	3-3
Volleyball	12-7	19-2	5-11	8-15	13-22
Lacrosse	5-3	7-2	9-3	8-5	5-5-2
Soccer	_	l _	l _	10-4	8-4-1

Source: Sports Information Office

VARSITY FOOTBALL SCHEDULES

	Fall 1982						
Sept. 4	at Texas A&M	6:05 p.m. CDT					
Sept. 18	at Clemson	1:00 p.m. EDT					
Sept. 25	at Navy	2:00 p.m. EDT					
Oct. 2	Temple	6:00 p.m. EDT					
Oct. 9	at West Virginia	1:00 p.m. EDT					
Oct. 16	Rutgers	6:00 p.m. EDT					
Oct. 23	at Army	2:00 p.m. EDT					
Oct. 30	Penn State	1:30 p.m. EST					
Nov. 6	at Massachusetts	1:00 p.m. EST					
Nov. 13	Syracuse	1:30 p.m. EST					
Nov. 20	Holy Cross	1:30 p.m. EST					

1983		1	1984	1985		
Sept. 10	Clemson	Sept. 15	at Alabama	Sept. 14	Maryland	
Sept. 17	at Rutgers	Sept. 22	North Carolina	Sept. 21	at Pittsburgh	
Sept. 24	West Virginia	Sept. 29	at Miami (FI)	Sept. 28	Miami (FI)	
Oct. 1	at Temple	Oct. 6	OPEN	Oct. 5	OPEN	
Oct. 8	at Yale	Oct. 13	Temple	Oct. 12	at Army	
Oct. 15	OPEN	Oct. 20	at West Virginia	Oct. 19	West Virginia	
Oct. 22	Alabama	Oct. 27	Rutgers	Oct. 26	at Rutgers	
Oct. 29	Penn State	Nov. 3	at Penn State	Nov. 2	at Penn State	
Nov. 5	at Army	Nov. 10	Army	Nov. 9	OPEN	
Nov. 12	at Syracuse	Nov. 17	Syracuse	Nov. 16	at Syracuse	
Nov. 19	Massachusetts	Nov. 24	at Massachusetts	Nov. 23	Massachusetts	
Nov. 26	at Holy Cross	Dec. 1	Holy Cross	Nov. 30	at Holy Cross	

VARSITY HOCKEY SCHEDULE* 1982-83

Nov. 21	Holy Cross	Jan. 11	at Army
Nov. 23	at Northeastern	Jan. 14	Cornell
Nov. 28	at Princeton	Jan. 18	Yale
Nov. 30	at Brown	Jan. 21	St. Lawrence
Dec. 2	St. Anselm's	Jan. 27	at Dartmouth
Dec. 5	at Providence	Feb. 1	at New Hampshire
Dec. 7	Maine	Feb. 4	Providence
Dec. 11	at Vermont	Feb. 7	at Beanpot Tournament
Dec. 18	Northeastern	Feb. 11	Clarkson
Dec. 22-23	at Minnesota	Feb. 14	at Beanpot Finals
Dec. 28	at I Love	Feb. 18	at Colgate
8	New York	Feb. 19	et R.P.I.
Dec. 29	Tournament	Feb. 22	New Hampshire
Jan. 4	Harvard	Feb. 26	at Maine
Jan. 8	at Boston University	Mar. 1	Boston University

^{*}ECAC Division I Games in bold type.

Source: Sports Information Office


VARSITY BASKETBALL SCHEDULE* 1982-83

Nov. 28	St. Michael's	Jan. 22	at Connecticut
Dec. 1	Stonehill	Jan. 25	Pittsburgh
Dec. 3	New Hampshire	Jan. 29	at Georgetown
Dec. 6	at Northeastern	Feb. 2	at Providence
Dec. 8	at Brown	Feb. 5	Villanova
Dec. 11	Bentley	Feb. 9	at Seton Hall
Dec. 21	Fairfield	Feb. 12	at Holy Cross
Dec. 29	Cotton States	Feb. 15	at St. John's
ઇક	Tournament	Feb. 19	at Syracuse
Dec. 30	at Atlanta, GA	Feb. 21	Connecticut
Jan. 4	Villanova (at Meadowlands)	Feb. 26	at Pittsburgh
Jan. 8	Seton Hall	Mar. 2	Georgetown
Jan. 11	U.R.i.	Mar. 5	Providence
Jan. 15	St. John's	Mar. 10-	Big East Tournament
Jan. 17	Syracuse	Mar. 12	Madison Square Garder

^{*}BIG EAST games appear in bold type.

NOTES

GENERAL INFORMATION



INDEX OF HONORARY DEGREES AS GRANTED BY BOSTON COLLEGE

D.A.	Doctor of Arts
D.B.A.	Doctor of Business Administration
D.C.S.	Doctor of Commercial Science
D.E.Sc.	Doctor of Engineering Science
D.F.A.	Doctor of Fine Arts
D.Journ.	Doctor of Journalism
D.Mus.	Doctor of Music
D.N.S.	Doctor of Nursing Science
D.Pub.Adm.	Doctor of Public Administration
D.Sc.	Doctor of Science
D.Sc.Ed.	Doctor of Science in Education
D.Sc.L.	Doctor of the Science of Law
D.Sc.T.	Doctor of the Science of Theology
D.S.S.	Doctor of Social Science
H.D.	Doctor of History
Hist.Phil.D.	Doctor of History in Philosophy
J.U.D.	Doctor of Civil and Canon Laws
L.H.D.	Doctor of Humane Letters
LL.D.	Doctor of Laws
Litt.D.	Doctor of Letters, Doctor of Literature
R.D.	Doctor of Religion

Doctor of Sacred Theology

Doctor of Science

Source: Commencement Programs, 1952-1982.

S.T.D.

Sc.D.

HONORARY DEGREES AWARDED BY BOSTON COLLEGE 1952-1982

1952

Gregory Peter XV Cardinal Agagianian, LL.D. (January 14, 1952)
James B. Connolly, Litt.D.
James M. O'Neill, LL.D.
Most Rev. Thomas F. Markham, LL.D.*
Rt. Rev. Thomas J. Riley, LL.D.
James J. Ronan, LL.D.

1953

Dorothy L. Book, LL.D.

Most Rev. James L. Connolly, LL.D.
Clifford J. Laube, LL.D.
Francis J. O'Halloran, A.M.
Most Rev. Leonard J. Raymond, LL.D.*
Alex Ross, A.M.
John C. H. Wu, LL.D.

1954

Edward H. Chamberlin, LL.D.
John J. Hearne, LL.D.*
James W. Manary, Sc.D.
Thomas A. Printon, LL.D.
Ven. Bro. William Sheehan, C.F.X., LL.D.
Most Rev. Christopher J. Weldon, LL.D.
Louis de Wohl, Litt.D.
William J. O'Keefe, LL.D. (November 21, 1954)

1955

Fred J. Driscoll, LL.D.
Christian A. Herter, LL.D.
Edward A. Hogan, Jr., LL.D.*
Rear Adm. Bartholomew W. Hogan, Sc.D.
John B. Hynes, LL.D.
His Beatitude Maximos IV, LL.D.
(August 23, 1955)
Valerian Cardinal Gracias, LL.D.
Russel Kirk, Litt.D.
Edward A. Sullivan, LL.D.

1956

Bartholomew A. Brickley, LL.D.
Peter J. W. Debye, Sc.D.
Most Rev. Frederick A. Donaghy, LL.D.
John F. Kennedy, LL.D.*
John W. King, LL.D.
Charles Munch, D.Mus.
Edward F. Williams, LL.D.

1957

Wallace E. Carroll, LL.D.
Arthur J. Kelly, LL.D.
Augustus C. Long, LL.D.*
Adrian O'Keeffe, LL.D.
Very Rev. Msgr. Patrick W. Skehan, LL.D.
Nils Y. Wessell, LL.D

1958

Most Rev. Amleto G. Cicognani, LL.D. (April 21, 1958)
Carl J. Gilbert, LL.D.
Paul Horgan, Litt.D.
Barnaby C. Keeney, LL.D.*
Henry M. Leen, LL.D.
Jacques Maritain, LL.D.
Raissa Maritain, LL.D.
Harold Marston Morse, D.Sc.
Rev. John B. Sheerin, C.S.P., LL.D.
Francis Cardinal Spellman, LL.D. (December 8, 1958)

1959

His Excellency Sean T. O'Kelly, LL.D. (March 22, 1959)
Ernest Henderson, LL.D.
Rev. John LaFarge, S.J., LL.D.
Henry Cabot Lodge, LL.D.
George Meany, LL.D.
Carlos P. Romulo, LL.D.*
Helen C. White, Litt.D.

1960

Marian Anderson, D.Mus.
J. Peter Grace, LL.D.
Caryl P. Haskins, LL.D.
Robert F. Kennedy, LL.D.
Charles Malik, LL.D.
Most Rev. Russell J. McVinney, LL.D.
Samuel Eliot Morison, LL.D.
Rt. Rev. Matthew P. Stapleton, LL.D.
Rev. Henry M. Brock, S.J., D.Sc. (October 12, 1960)

1961

Allen W. Dulles, LL.D.
Anthony Julian, LL.D.
Robert D. Murphy, LL.D.
Louis R. Perini, LL.D.
Abraham Ribicoff, LL.D.
Rt. Rev. Robert J. Sennott, LL.D.
Edward Teller, LL.D.

^{*}Commencement Speaker

Detlev W. Bronk, D.Sc.*
Ralph J. Bunche, LL.D.
Christopher J. Duncan, M.D., LL.D.
Sir Alec Guinness, D.F.A.
Rt. Rev. Francis J. Lally, Litt.D.
Ralph Lowell, LL.D.
Phyllis McGinley, Litt.D.
Perry G. Miller, Litt.D.

1963

Augustin Cardinal Bea, S.J., J.U.D. (March 26, 1963)
Rev. Edward B. Bunn, S.J., LL.D. (April 20, 1963)
Lady Barbara Ward Jackson, Litt.D. (April 20, 1963)
Nathan Marsh Pusey, L.H.D. (April 20, 1963)
Bruce Catton, Litt.D.
Anthony Joseph Celebrezze, LL.D.*
Arthur Joseph Goldberg, LL.D.
John Jay McCloy, LL.D.
James Barrett Reston, LL.D.
Rt. Rev. John Joseph Ryan, L.H.D.
Jose Luis Sert, Litt.D.
Joseph Leo Sweeney, LL.D.
Robert Clifton Weaver, LL.D.
James Edwin Webb, D.Sc.

1964

John Coleman Bennett, LL.D.
Henri Maurice Peyre, LL.D.
Most Rev. Ernest John Primeau, LL.D.
Sidney R. Rabb, L.H.D.
Paul Anthony Samuelson, LL.D.
Rev. Joseph L. Shea, S.J., LL.D.
Robert Sargent Shriver, Jr., LL.D.*
Mary Sullivan Stanton, LL.D.

1965

John P. Birmingham, LL.D.
Robert McAffee Brown, LL.D.
J.N. Douglas Bush, Litt.D.
Victor L. Butterfield, L.H.D.
John T. Connor, LL.D.
Edith Green, LL.D.
Rev. John Courtney Murray, S.J., L.H.D.*
Rt. Rev. Lawrence J. Riley, LL.D.
Alan T. Waterman, D.Sc.

Most Rev. John W. Comber, M.M., L.H.D Edward F. Gilday, L.H.D. Edward M. Kennedy, LL.D. Francis Keppel, LL.D.* Mother Eleanor M. O'Byrne, R.S.C.J., LL.D. Stephen P. Mugar, LL.D. Abram L. Sachar, L.H.D. Rene Wellek, Litt.D. George Wells Beadle, D.Sc. (November 12, 1966) William Bosworth Castle, M.D., L.H.D. (November 12, 1966) Donald Frederick Hornig, LL.D. (November 12, 1966) James Alfred Van Allen, D.Sc. (November 12, 1966)

1967

Sarah Caldwell, Litt.D.
Richard Palmer Chapman, LL.D.
Very Rev. John Francis Fitzgerald, C.S.P., L.H.D.
John Kenneth Galbraith, LL.D.
John William Gardner, LL.D.*
Everett Cherrington Hughes, LL.D.
John Anthony Volpe, LL.D.

1968

Kingman Brewster, Jr., LL.D.*
Rev. Henri de Lubac, S.J., L.H.D.
Erwin N. Griswold, LL.D.
Rita P. Kelleher, D.Sc.
Most Rev. John J. McEleney, S.J., LL.D.
Cornelius W. Owens, LL.D.
James J. Shea, Sr., LL.D.
Roger J. Traynor, LL.D.

1969

R. Buckminster Fuller, D.F.A.*
Katharine Graham, D.Journ.
Philip J. McNiff, L.H.D.
Talcott Parsons, D.S.S.
A. Philip Randolph, LL.D.
Henry Lee Shattuck, D.C.S.
Terence Cardinal Cooke, LL.D.

^{*}Commencement Speaker

James Edward Allen, Jr., D.Sc.Ed.
Rt. Rev. John Melville Burgess, LL.D.
Joan Ganz Cooney, D.Sc.Ed.
Sterling Dow, L.H.D.
Hartford Nelson Gunn, Jr., L.H.D.
Rev. Bernard Joseph Francis Lonergan, S.J., Hist.Phil.D.
Elliot Norton, L.H.D.
Perry Townsend Rathbone, D.F.A.
Earl Warren, D.Sc.L.*

1971

Walter Jackson Bate, H.D.
Andrew Felton Brimmer, S.S.D.
Rev. Msgr. George William Casey, Litt.D.
Mircea Eliade, R.D.
Eli Goldston, LL.D.
Elma Lewis, D.F.A.
Michael Joseph Mansfield, LL.D.*
William James McGill, S.S.D.
Most Rev. Humberto Sousa Medeiros, S.T.D.
Walter George Muelder, D.Sc.T.
Leverett Saltonstall, LL.D.

1972

Mary Ingraham Bunting, D.Sc.
Arthur Fiedler, D.Mus.
Northrop Frye, L.H.D.
John James Griffin, D.C.S.
Sir William Arthur Lewis, L.H.D.
Louis Martin Lyons, D.Journ.
Rev. John Anthony McCarthy, S.J., Litt.D.
Hildegarde Elizabeth Peplau, D.N.S.
Adlai Ewing Stevenson, III, LL.D.*
Walter Edward Washington, LL.D.

1973

A.J. Antoon, L.H.D.
Harold Bloom, L.H.D.
Fred J. Borch, D.B.A.
Vernon E. Jordan, Jr., LL.D.
John George Kemeny, D.Sc.*
Rev. Daniel Linehan, S.J., D.Sc.
Thomas Philip O'Neill, Jr., LL.D.

Soia Mentschikoff, LL.D.*
Thomas L. Phillips, D.B.A.
Carl Thomas Rowan, L.H.D.
Thomas Paul Salmon, LL.D.
Sir Ronald Syme, L.H.D.
Henry Bradford Washburn, Jr., L.H.D.

1975

Melnea A. Cass, L.H.D.
Silvio O. Conte, LL.D.
John Thomas Dunlop, LL.D.
Rev. Francis J. Gilday, S.J., L.H.D.
Edward Lewis Hirsh, L.H.D.
Paul Ricoeur, L.H.D.*
Vincent Charles Ziegler, D.B.A.

Bicentennial Convocation Sept. 28, 1975

Thomas Joseph Galligan, Jr., D.B.A. Oscar Handlin, L.H.D. William J. Harrington, M.D., D.Sc. Edward Hirsh Levi, LL.D. Rev. Michael Patrick Walsh, S.J., L.H.D. Mary Lou Williams, D.A.

1976

Abram Thurlow Collier, D.B.A.
John Hope Franklin, L.H.D.
Rev. Martin Patrick Harney, S.J., H.D.
Mildred Fay Jefferson, M.D., D.Sc.
Asa Smallidge Knowles, D.Sc.Ed.
Joseph Francis Maguire, LL.D.
Daniel Patrick Moynihan, LL.D.*

1977

Rev. Raymond Edward Brown, Litt.D.*
Gerhard D. Bleicken, LL.D.
Alice Bourneuf, D.Sc.
James F. McDonough, M.D., D.Sc.
Maria Tallchief Paschen, D.A.
Michael Joseph Walsh, Litt.D.

^{*}Commencement Speaker

Bruno Bettelheim, Litt.D.
Rev. Charles F. Donovan, S.J., L.H.D.
Charles D. Ferris, LL.D.*
Marvin E. Frankel, LL.D.
John William McDevitt, LL.D.
Leo Perlis, D.S.S.

1979

Dorothy Baker, D.S.S. Edward Patrick Boland, LL.D George P. Donaldson, LL.D. Richard Ellmann, L.H.D. Robben W. Fleming, L.H.D. Walter F. Mondale, LL.D* David S. Nelson, LL.D.* Germaine Bree, Litt.D.*
Albert M. Folkard, L.H.D.
Edward J. King, D. Pub. Admn.
Joseph Cardinal Malula, LL.D.
Bernard J. O'Keefe, D.E.Sc.
Kevin H. White, LL.D.

1981

Rev. Joseph Delphis Gauthier, S.J., L.H.D.
Margaret M. Heckler, LL.D.
Rose Fitzgerald Kennedy, L.H.D.
Donald F. McHenry, LL.D.
Joseph Harry Silverstein, D.A.
Paul Donovan Sullivan, D.S.S.
Thomas P. O'Neill, Jr., The Ignatius Medal*

1982

Rev. Robert I. Burns, S.J., L.H.D. George Bush, LL.D.* Robert A. Charpie, D.Sc. Josephine L. Taylor, D.Sc.Ed.

Source: Secretary of the University

FOUNDER OF BOSTON COLLEGE

Rev. John McElroy, S.J.
Pastor, Immaculate Conception Parish, Boston
1861-1863

PRESIDENTS OF BOSTON COLLEGE

1. John Bapst, S.J.	1863-1869	13. Thomas I. Gasson, S.J.	1907-1914
2. Robert W. Brady, S.J.	1869-1870	14. Charles W. Lyons, S.J.	1914-1919
3. Robert Fulton, S.J.	1870-1880	15. William Devlin, S.J.	1919-1925
4. Jeremiah O'Conner, S.J.	1880-1884	16. James H. Dolan, S.J.	1925-1932
5. Edward V. Boursaud, S.J.	1884-1887	17. Louis J. Gallagher, S.J.	1932-1937
6. Thomas H. Stack, S.J.	1887	18. William J. McGarry, S.J.	1937-1939
7. Nicholas Russo, S.J.	1887-1888	19. William J. Murphy, S.J.	1939-1945
8. Robert Fulton, S.J.	1888-1991	20. William L. Keleher, S.J.	1945-1951
9. Edward I. Devitt, S.J.	1891-1894	21. Joseph R.N. Maxwell, S.J.	1951-1958
10. Timothy Brosnahan, S.J.	1894-1898	22. Michael P. Walsh, S.J.	1958-1968
11. W.G. Read Mullan, S.J.	1898-1903	23. W. Seavey Joyce, S.J.	1968-1972
12. William F. Gannon, S.J.	1903-1907	24. J. Donald Monan, S.J.	1972-

Source: Secretary of the University

^{*}Commencement Speaker

TYPES OF DEGREES CONFERRED AT BOSTON COLLEGE

Bachelor of Arts (A.B.)

Bachelor of Science (B,S)

Master of Arts (M.A.)

Master of Arts in Teaching (M.A.T.)

Master of Business Administration (M.B.A.)

Master of Education (M.Ed.)

Master of Science (M.S.)

Master of Science in Teaching (M.S.T.)

Master of Social Work (M.S.W.)

Certificate of Advanced Educational Specialization (C.A.E.S.)

Doctor of Philosophy (Ph.D.)

Doctor of Law (J.D.)

Doctor of Education (D.Ed.)

Doctor of Social Work (D.S.W.)

ACCREDITING AGENCIES

American Assembly of Collegiate Schools of Business

American Bar Association

American Chemical Society

American Psychological Association

Association of American Law Schools

Council on Social Work Education

Interstate Certification Compact

National Council of Accreditation of Teacher Education

National League for Nursing

New England Association of Schools and Colleges

ASSOCIATION MEMBERSHIPS*

American Association of Colleges of Nursing

American Association of College Registrars

and Admissions Officers

American Association of Colleges for

Teacher Education

American Association of Comparative Law

American Association for Higher Education

American Association of University Women

American Council on Education

American Educational Research Association

American Public Welfare Association

Association of American Colleges

Association of Catholic Colleges and Universities

Association of Collegiate Schools of Planning

Association for Continuing Higher Education

Association of Independent Colleges and

Universities in Massachusetts

Association for Institutional Research

Association of Jesuit Colleges and Universities

Association of Urban Universities

Boston Library Consortium

Boston Theological Institute

The College Board

Conference of Deans of Schools of Social Work

Council for Advancement and Support of Education

Council for Exceptional Children

Council of Graduate Schools in the U.S.

International Association of Schools of Social

Work

International Association of Universities

International Federation of Catholic Universities

Jesuit Student Personnel Association

National Association of College Admissions

Counselors

National Association of College and University

Business Officers

National Association of Independent Colleges

and Universities

National Association of Student Financial

Aid Administrators

National Association of Student Personnel

Administrators

National Conference of Catholic Charities

National Conference of Social Welfare

National League for Nursing

New England Educational Research Organization

North American Association of Summer Sessions

Order of the Coif**

Phi Beta Kappa**

Phi Delta Kappa**

^{*}The above listing is meant only to be representative of the major types of memberships to which the University belongs.
**A complete listing of honor societies to which the University belongs may be found in the University Student Guide.

Source: Deans' Offices

ACADEMIC DEPARTMENT LOCATIONS

`	
Accounting Department	Fulton 100
Administrative Sciences Department	Fulton 301C
Arts and Sciences	Gasson 103
Biology Department	Higgins 321
Center for East Europe, Russia and Asia	Carney 201A
Chemistry Department	Devlin 218A
Classical Studies Department	Carney 124
Computer Sciences Department	Fulton 406
Counseling Psychology	McGuinn 314
Counselors:	
Arts and Sciences	Gasson 108
Education	Campion 301
Management	Fulton 205
Nursing	Cushing 103
Economics Department	Carney 131
Education	Campion 103-104A
Educational Foundations Program	Campion 310
English Department	Carney 450
Evening College	Fulton 317
Finance Department	Fulton 310
Fine Arts Department	Barry Pavilion 216, Newton Campus
General Management Program	Fulton 219
Geology and Geophysics Department	Devlin 209
Germanic Studies Department	Carney 326
Graduate Arts and Sciences	McGuinn 221A
History Department	Carney 115
Honors Programs:	
Arts and Sciences	Gasson 111
Education	Campion 104A
Management	Fulton 100
Instructional Leadership and Admin. Program	McGuinn 603
Law School	Stuart M309, Newton Campus
Law Department	Fulton 403
Management Center	Fulton 405
Marketing Department	Fulton 303
Mathematics Department	Carney 317
Music Program	St. Mary's House, Newton Campus
Nursing	Cushing 203
Organizational Studies Program	Fulton 215
Philosophy Department	Carney 272
Physics Department	Higgins 355
Political Science Department	McGuinn 200
Psychology Department	McGuinn 349
. 0/ 9/ Par	

Religious Education and Pastoral Ministry, Institute of Romance Languages and Literatures Department Slavic and Eastern Languages Department Social Work Graduate School Sociology Department Special Education and Rehabilitation Program Speech Communication and Theatre Summer Session Theology Department

Source: Registrar

31 Lawrence Ave.
Carney 333
Carney 236
McGuinn 132
McGuinn 416
McGuinn B14
Lyons 214B
McGuinn 400
Carney 418

SOURCES

Academic Vice President Admissions Alumni Association **Buildings and Grounds Bureau of Conferences** Controller's Office Deans' Offices **Development Office Dining Department** Financial Aid Office Office of Financial Vice President and Treasurer **Health Services Office Housing Office** Office of Student Programs and Resources Personnel Relations President's Office Registrar Research Administration Secretary of the University Space Management **Sports Information Office** Summer Session Office Systems and Records, University Relations **University Counseling Services** University Librarian

N.B. Sources are responsible for the accuracy and completeness of data submitted for publication.

Photos: Lee Pellegrini

Published by: ZBR Publications, Inc. 3 Industrial Way Wilmington, MA 01887

ACADEMIC CALENDAR

1982-83	First Semester	1983-84
Sept. 4-7	Freshmen and Transfer Orientation	Sept. 3-6
Sept. 7	Registration for Students not Pre-registered	Sept. 6
Sept. 8	Classes begin	Sept. 7
Sept. 8	Faculty Convocation	Sept. 7
Oct. 11	Columbus Day — No Classes	Oct. 10
Nov. 11	Veteran's Day — No Classes	Nov. 11
Nov. 24-26	Thanksgiving Holiday begins at Noon	Nov. 23-25
Dec. 10	Study Day — No Undergraduate Classes	Dec. 14
Dec. 13-18	Term Examinations	Dec. 15-21
Dec. 19-Jan. 16	Holidays	Dec. 22-Jan. 17
•	Second Semester	
Jan. 17	Classes begin	Jan. 18
	Winter Vacation	
	Washington's Birthday — No Classes	Feb. 20
	Spring Vacation	Mar. 5-9
Mar 31-Δpr 4	Easter Recess	
Apr. 18	Patriot's Day — No Classes	Apr. 16
Apr. 10	Easter Recess	Apr. 20-23
May 3-4	Study Days — No Undergraduate Classes	May 1-2
May 5-11	Term Examinations	May 3-9
May 23	Commencement	May 21

Source: Office of the Academic Vice President