



# BOSTON COLLEGE FACT BOOK 1978





#### **FOREWORD**

The Boston College Fact Book is a compendium of significant statistics gathered from various sources throughout the University. It is truly a community effort to establish a single-source publication and reference document touching upon and integrating all aspects of the institution's people and its operations. Since it has been difficult to obtain information from all of our sources in the University on exactly the same basis, and for the same period of time, we have noted, where appropriate, the time frame referenced in the individual tables.

To maintain continuity and consistency with Fact Book statistics for prior years, most of the data in the new Fact Book reflect information gathered through June 30, 1978. Some information, however, is current for the Fall of 1978 and is so noted.

For future publication we shall strive to present a more up-to-date compilation so that future editions may become a reference for current materials as well as for historical data.

Cynthia Ross Lauer, Editor


Office of the Vice President Financial and Business Affairs

October 19, 1978

#### Boston College Fact Book Table of Contents

Page
Foreword i Table of Contents ii Boston College Then and Now v Boston College Profile vi
I. ADMINISTRATION AND FACULTY Chart of Administration
- by School and Rank 8 - by School and Sex 9 - by School and Tenure Status 9 - by Highest Earned Degree and Rank 9 - by Highest Earned Degree and Sex 10 - by Rank and Sex 10 - Full-Time Equivalent by School 10 - Average Compensation by Rank 11 University Academic Senate: - Membership Classification 11 - Membership List — 1977-78 12
Freshman Applications and Enrollment (Full Time)
- Full-Time Equivalent

		ıye
	Undergraduate and Graduate Financial Aid - Number of Students - Dollars - Health Services	29
III.	ALUMNI Comparative Regional Analysis Geographic Analysis by State Boston College Alumni Clubs Boston College Alumni Activities New Heights Advancement Campaign Volunteer Leadership	32 33 33
IV.	PHYSICAL PLANT Boston College Properties Map - Chestnut Hill Campus Map - Newton Campus Buildings Related to Boston College Operation Summary of Building Use Dormitories Classrooms Dining Facilities Offices	37 38 39 40 41 42
<b>V</b> .	FINANCE Highlights of Financial Operations Tuition and Fees - For the Seven Years Ended June 30, 1979 Tuition Restated in 1967 Dollars Contracts and Grants, Source and Application Contract and Grant Awards 7/1/77 - 6/30/78	. 46 . 47 . 47
VI.	Libraries Libraries Expenditures for Books Holdings by Individual Libraries Volume Acquisitions Circulation Statistics Audio-Visual Service Statistics Special Collections Computer Searches Special Library Services	. 50 . 50 . 51 . 51 . 52 . 53
VII.	ATHLETICS Sports at Boston College Varsity Sports Records Varsity Football Schedules - 1978-1981 Varsity Hockey Schedule - 1978-79 Varsity Basketball Schedule - 1978-79 Community Use of Recreational Facilities	. 58 . 58 . 59 . 59
VIII.	GENERAL INFORMATION Types of Degrees Conferred Accrediting Agencies and Association Memberships Founder and Presidents Honorary Degrees Awarded Academic Department Locations Sources and Bibliography Academic Calendar	. 63 . 63 . 63 . 67



The original arrangement of the buildings at the Old Boston College. Photographed sometime before 1875 by Oliver Wendell Holmes.

#### **BOSTON COLLEGE**

Then And Now . . .

Boston College was founded by the Society of Jesus in 1863, and is one of twenty-eight Jesuit colleges and universities in the United States. With three teachers and twenty-two students, the school opened its doors on September 5, 1864. While it remained a small liberal arts college, the faculty was predominantly Jesuit, but today's full-time faculty is comprised of over 500 lay men and women, and 100 Jesuits. There are upwards of 60,000 alumni scattered from Beacon Hill to American Samoa.

Originally located on Harrison Avenue in the South End of Boston, where it shared quarters with the Boston College High School, the College outgrew its urban setting toward the end of its first fifty years. A new location was selected in Chestnut Hill, then almost rural, and four parcels of land were acquired in 1907. A design competition for the development of the campus was won by the firm of Maginnis and Walsh, and ground was broken on June 19, 1909, for the construction of Gasson Hall. It is located on the site of the Lawrence farm house, in the center of the original tract of land purchased by Father Gasson, and is built largely of stone taken from a quarry which occupied part of the sites of Devlin, Higgins, and Cushing Halls. The foundations were blasted out of solid ledge. Because of its historic value, Gasson was completely restored in 1976 in order to preserve its familiar Gothic spires for future generations of students and alumni.

Later purchases doubled the size of the property, with the addition of the upper campus in 1941, and the lower campus with the purchase of the Lawrence Basin and adjoining land in 1949. In 1974 Boston College acquired Newton College of the Sacred Heart, a mile-and-a-half from the main campus. With fifteen handsome Georgian buildings standing in a park-like estate of forty acres, it is now the site of the Boston College Law School, as well as several academic departments, and dormitories housing over 700 freshmen and sophomores.

Though incorporated as a University since its beginning, it was not until its second half-century that Boston College began to fill out the dimensions of its University charter. The Summer Session was inaugurated in 1924; the Graduate School of Arts and Sciences in 1925; the Law School 1929; the Evening College, 1929; the Graduate School of Social Work, 1936; the School of Management, 1938; the School of Nursing, 1947; and the School of Education in 1952.

Weston Observatory, founded in 1928, was accepted as a Department of Boston College in 1947, offering courses in geophysics and geology to graduate students. The main concerns of the Observatory are recording and locating earthquakes, research in the earth's magnetic field, and the study of the earth's crust in the Boston area. The facilities include an Earth Science Library, seismic vault, and magnetic observation complex.


In 1929 Boston College conferred one earned bachelor's degree and fourteen master's degrees on fifteen teaching sisters through the Extension Division that was the precursor of the Graduate School of Arts and Sciences, the Evening College, and the Summer Session. Today, women students comprise at least 50% of the University's enrollment, and 25% of the total alumni.

In 1976 Boston College was accredited by, or a member of, twenty-three professional organizations and accrediting agencies. It is now the fourth largest private university in New England, with full- and part-time enrollment over 13,000, and consists of eleven schools, colleges, and institutes offering fourteen degree programs and one certification program.

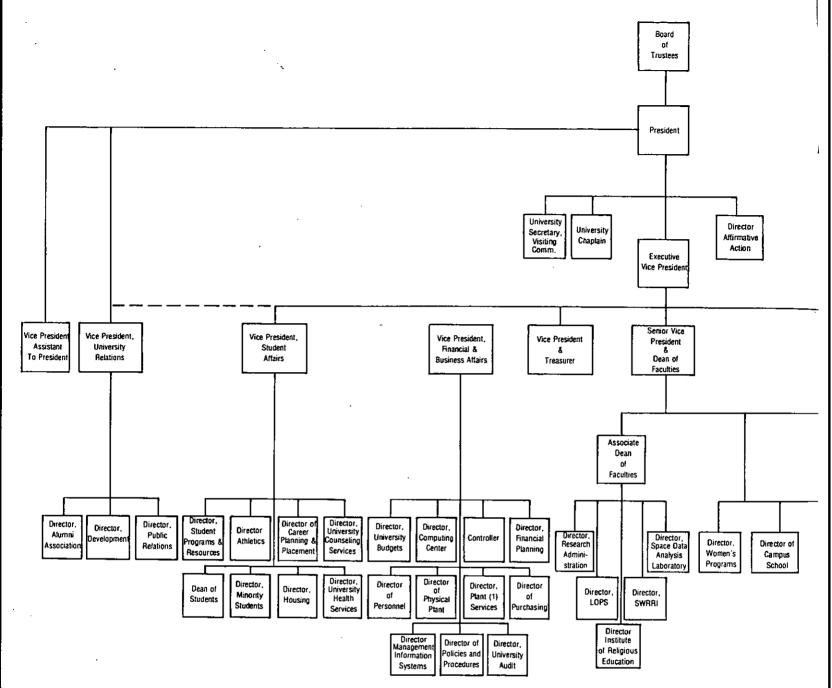
-Excerpted from "A Guide to the Campus," 1976

#### **Boston College Profile**

•	
ADMICCIONO	1977-78
ADMISSIONS Applicants (Fall '77) Registrants (Fall '77)	11,336
Men	1,028
Women	1,177
Total Freshman Class	2,205
ENROLLMENT - (Full and Part-Time)	
Undergraduate (Fall '77)	10,287
Graduate (Fall '77)	3,681
	13,968
PERSONNEL	
Full-Time Faculty	542
Part-Time Faculty	294
Teaching Fellows Graduate Assistants	118 244
Total Administrative/Professional Staff	527
& Sponsored Research (Aug. '78)	02.
Total Secretarial/Clerical	444
& Sponsored Research (Aug. '78) Total Physical Plant Positions (Aug. '78)	200
General Service (Aug. 78)	208 191
	<del></del>
	2,568
DEGREES CONFERRED	
Undergraduate (May '78)	2,163
Graduate & Professional (May '78)	1,074
	3,237
	5,257
ALUMNI (May '77)	64,509
LIBRARIES - (total holdings) - volumes	971,605
PHYSICAL PLANT	
Acres: (owned properties)	
Chestnut Hill Campus	110.6
Newton Campus	40.2
Other	9.77
	160.57
Buildings: (utilized properties)	
Administrative/Academic	28
Student Housing	31
Other	21
	80
FINANCE (FY '78)	
Revenues	\$64,212,000
Expenditures & Transfers	\$63,821,000



November 1977 — professor in quadrangle.



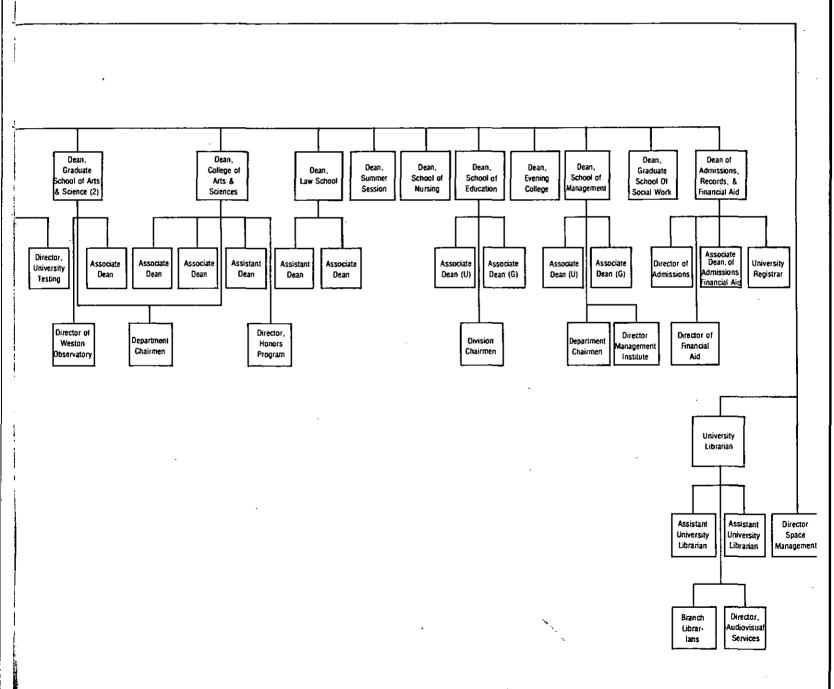
(1) Plant Services:
Bookstore
Food Service
Housekeeping
Campus Police
Telecommunications
Mail
Bureau of Conferences

(2) Includes Graduate Program in Education and Nursing

Source: Personnel Office

## BOSTON COLLEGE CHART OF ADMINISTRATION, JANUARY 1978





#### Board of Trustees 1977-78

- Joseph F. Abely, Jr., '50

  Executive Vice President

  R.J. Reynolds Industries, Inc.
- William L. Brown
  President and Director,
  First National Bank of Boston
- James F. Cleary, '50

  Vice President of the Board

  Blyth Eastman Dillon & Co., Inc.
- William F. Connell, '59\*
  Chairman of the Board and President,
  Ogden Food Service Corporation
- Joseph F. Cotter, '49\*
  Senior Vice President and Controller,
  The Sheraton Corporation
- George L. Drury, S.J., '45, M.A. '46, M.S. '49
  Director,
  Campion Residence and Renewal Center
- Joseph R. Fahey, S.J., '60, M.A. '61

  Academic Dean, College of the Holy Cross
- John T. Fallon

  President, R.M. Bradley, Inc.
- Stephen E. Fix, '74

  Ph.D. Candidate, Cornell University
- Diane J. Forte, '77
  Graduate Student, Purdue University
- Thomas J. Galligan, Jr., '41, D.B.A. '75 (Hon.)\*

  President,

  Boston Edison Company
- Thomas J. Gibbons, S.J., '53, M.A. '54, S.T.L. '61 Principal, Boston College High School
- Avram J. Goldberg

  President, The Stop and Shop Companies, Inc.
- Patricia A. Goler, M.A. '51, Ph.D. '57

  Dean, The College of Liberal Arts,

  University of Lowell
- Anne P. Jones, B.S. '58, J.D. '61

  General Counsel

  Federal Home Loan Corporation
- The Honorable Edward M. Kennedy, LL.D. '66 (Hon.)

  United States Senator
- Mary M. Lai Treasurer, Long Island University
- John Lowell\*

  Partner, Welch & Forbes
- \*Executive Committee member

Source: President's Office

- Joseph F. MacDonnell, S.J., '52, M.A. '59
  Associate Professor of Mathematics
  Fairfield University
- Francis C. Mackin, S.J., M.A. '51

  Provost, Fordham University at Lincoln Center
- Joseph E. McCormick, S.J., M.A. '46

  Director for Vocations

  Campion Residence and Renewal Center
- Robert A. Mitchell, S.J.

  Director, Woodstock Theological Center
- J. Donald Monan, S.J.\*

  President, Boston College
- Giles E. Mosher, Jr., '55

  Chairman of the Board, Baybank/
  Newton-Waltham Trust Company
- The Honorable David S. Nelson, '57, J.D. '60 Magistrate, Superior Court of Massachusetts
- William J. O'Halloran, S.J., '51, M.A. '52\* President, Le Moyne College
- Joseph A. O'Hare, S.J. Editor in Chief, America Magazine
- Robert J. O'Keefe, '51
  Senior Vice President, Chase Manhattan Bank
- James P. O'Neill, '42\*
  Executive Vice President, Xerox Corporation
- The Honorable Thomas P. O'Neill, Jr., '36, LL.D. '73 (Hon.) Speaker of the House of Representatives, United States Congress
- Cornelius W. Owens, '36, LL.D. '68, (Hon.)\*

  Executive Vice President (retired), American
  Telephone and Telegraph Company
- John W. Padberg, S.J.

  President, Weston School of Theology
- Daniel J. Shine, S.J., '44, M.A. '45

  Rector of the Jesuit Community, Boston College
- Helen M. Stanton, M.S.W. '43
  Co-Chairman
  Boston College Parents' Committee
- Sandra J. Thomson, M.D., '58 (Newton College)

  Department of Orthopaedic Surgery

  Children's Hospital Medical Center
- Michael P. Walsh, S.J.\*, '34, M.A. '35, L.H.D. '75 (Hon.)

  Chairman of the Board

Boston College High School

Vincent C. Ziegler, D.B.A. '75 (Hon.)

Chairman of the Executive Committee and
Director, The Gillette Company, Inc.

## Officers of the University Fall 1978

President
Executive Vice President
Senior Vice President and Dean of Faculties
Vice President of Student Affairs
Vice President, Assistant to the President
Secretary of the University
Vice President and Treasurer
Vice President for University Relations
Vice President, Financial and Business Affairs

J. Donald Monan, S.J. Francis B. Campanella Charles F. Donovan, S.J. Kevin P. Duffy Margaret A. Dwyer Paul A. FitzGerald, S.J. Thomas Fleming, S.J. James P. McIntyre John R. Smith

#### Deans Fall 1978

Mary A. Dineen George Fuir, S.J. Mary D. Griffin (Acting) Edward J. Hanrahan, S.J. June G. Hopps Richard G. Huber John J. Maguire

John J. Neuhauser Thomas P. O'Malley, S.J. Donald J. White James A. Woods, S.J. The School of Nursing
The Summer Session
The School of Education
Dean of Students
The Graduate School of Social Work
The Law School
Dean of Admissions, Records
and Financial Aid
The School of Management
The College of Arts and Sciences
The Graduate School of Arts, Sciences
and Business Administration

#### University Administrators Fall 1978

John D. Beckwith

Director of Purchasing

Barry A. Bluestone
Director, Social Welfare Regional
Research Institute

James L. Bowditch
Acting Associate Dean, Graduate Program,
The School of Management

Catherine H. Briel Controller

John M. Callahan
Director of Dining Services

J. Stephen Collins
Director of Financial Aid

Richard E. Collins

Director of Housing

Susan Coté
Assistant University Librarian

Justin C. Cronin

Associate Dean, The School of Management

James J. Daley
Director, University Safety, Security,
and Telecommunications

Margaret Dever
Director of Women's Programs
in Continuing Education

John Dunnet
Director of Internal Audit

John G. Durkin Bookstore Manager

John R. Eichorn

Director, Campus School

John M. Flackett
Associate Dean, The Law School

Charles Flaherty
Director of Research Administration

William J. Flynn
Director of Athletics

Albert M. Folkard

Director, Honors Program, College of
Arts & Sciences

Marc A. Fried
Director, Laboratory of Psychosocial Studies

David J. Gill, S.J. University Chaptain

Bernard W. Gleason, Jr.

Director, Management Information Systems

William T. Griffith
University Registrar

John L. Harrison
Associate Dean, College of Arts
and Sciences

Alice Jeghelian

Director, Affirmative Action

Weston M. Jenks, Jr.,
Director, University Counseling Services

James P. Kennedy
Director, University Budgets

Lorraine Kinnane Director, University Testing

Joseph F. MacSweeney Director, Plant Services

Arnold F. Mazur, M.D. Director, Health Services

Rev. Richard P. McBrien

Director, Institute of Religious Education

F. Clifford McElroy
Chief Science Librarian

Marie M. McHugh
Assistant Dean, The College of Arts
and Sciences

John McKiernan
Director, Management Institute

Henry J. McMahon
Associate Dean, The College Arts
and Sciences

Edward D. Miller Director, Public Relations

Francis F. Mills
Director, Financial Planning

Fred B. Mills, Jr.

Director, University Policies
and Procedures

Stephen G. Morrison Chief Law Librarian

Russell G. Murphy
Assistant Dean, The Law School

Harriet J. Nemiccolo Chief Social Work Librarian

Thomas F. O'Connell University Librarian

Neil O'Keefe, S.J. University Archivist

Mary L. Pekarski
Assistant University Librarian

Alfred G. Pennino
Director, Buildings and Grounds

Leo F. Power, Jr.

Director, Space Data Analysis Laboratory

Fred J. Pula

Director, University Audio-Visual Services

James J. Scannell Director, Admissions

James W. Skehan, S.J.

Director, Weston Observatory

John D.J. Slinn Bapst Librarian

Edward B. Smith
Associate Dean, The School of Education

John E. Steele
Director, Career Planning and Placement

Leo V. Sullivan Director, Personnel

Roderick G. Wallick
Assistant to the Executive Vice President
and Director, Space Management

Edmond D.-Walsh, S.J.

Associate Dean, Freshmen Financial Aid

Carole L. Wegman

Director, Student Programs & Resources

John F. Wissler
Executive Director, Alumni Association

#### Department Chairmen Fall 1978

Accounting

Administrative Sciences

Biology Chemistry

Classical Studies Computer Sciences

**Economics** English Finance Fine Arts

Geology and Geophysics

Germanic Studies

History Law Marketing Mathematics Philosophy **Physics** 

Political Science

**Psychology** 

Romance Languages and Literatures

Slavic and Eastern Languages

Sociology

Speech Communication and Theater

Theology

Frederick J. Zappala

Walter H. Klein

Donald J. Plocke, S.J.

Jeong-Long Lin Eugene W. Bushala

C. Peter Olivieri

Richard W. Tresch Robert E. Reiter

Walter T. Greaney

Marianne W. Martin

George D. Brown

Christoph Eykman

Andrew Buni

William B. Hickey

Michael P. Peters

Rose R. Carroll

Joseph F.X. Flanagan, S.J.

Robert L. Carovillano

David Manwaring

Peter O. Gray

Betty Rahv Michael J. Connolly

Lynda Holmstrom

John H. Lawton

Robert J. Daly, S.J.

#### Professional, Administrative and Support Staff Personnel as of August 1978\*

	Full <u>Men</u>	-Time Women	Open Pos.	Total Pos.	Part Men	-Time Women	Open Pos.	Total Pos.
Administrative/Professional Dean of Faculties Business/Finance Student Affairs University Relations President's Office Executive Vice President Libraries Subtotal Administrative/Professional Sponsored Research Total Administrative/Professional and Sponsored Research	44 71 39 18 4 2 15 193 52	37 19 34 8 3 1 18 120 13	5 1 2 1 — 3 12 —	86 91 75 27 6 3 36 325 65	17 1 32 3 	4 11 2 — 1 18 31 49	2      1 5	109 92 120 32 6 3 37 400 127
Secretarial/Clerical Libraries Subtotal Secretarial/Clerical Sponsored Research Total Secretarial/Clerical and Sponsored Research	21 19 40 1	246 35 281 8 289	25 6 31 — 31	292 60 352 9 361	11 2 13 1	43 6 49 4 53	14 2 16 —	360 70 430 14 444
Physical Plant Personnel Buildings and Grounds Tradespeople Leadpeople Housekeeping Mailroom Switchboard Total Physical Plant	36 35 5 88 8 4		4     4	40 35 5 102 11 8				40 35 5 102 13 13
Campus Police Dining Department General Service Gen. Ser. Spon. Research Total General Service TOTAL POSITIONS	32 61 17 6 116 578	2 22 2 4 30 473	1 16 — — 17 64	35 99 19 10 163 1115	10 	10 2 — 12 120	3 1 — 4 25	35 114 32 10 191 1370

The totals represent all of the authorized and budgeted positions for the above classifications as of August 1978. The statistics in this new array are not comparable to those reported in prior years.

Source: Personnel Office

## **FACULTY**

#### Faculty by School and Rank 1977-78

Profes		Asso	ciate	Assis	stant	Instru	ctor	To	tal
No.	%	No.	%	No.	%	No.	%	No.	%
74	23	114	35	112	34	28	8	328	61
14	25	15	27	18	32	9	16	56	10
11	19	26	45	15	26	6			11
1	2	18		20	34	18		1	10
17	71	2	8	2	8	3			4
2	10	11	58	6	32	_	_	1	4
119	22	186	34	173	32	64	12	542	100
	No. 74 14 11 1 17 2	74 23 14 25 11 19 1 2 17 71 2 10	No.     %     No.       74     23     114       14     25     15       11     19     26       1     2     18       17     71     2       2     10     11	No.     %     No.     %       74     23     114     35       14     25     15     27       11     19     26     45       1     2     18     32       17     71     2     8       2     10     11     58	No.         %         No.         %         No.           74         23         114         35         112           14         25         15         27         18           11         19         26         45         15           1         2         18         32         20           17         71         2         8         2           2         10         11         58         6	No.         %         No.         %           74         23         114         35         112         34           14         25         15         27         18         32           11         19         26         45         15         26           1         2         18         32         20         34           17         71         2         8         2         8           2         10         11         58         6         32	No.         %         No.         %         No.         %         No.           74         23         114         35         112         34         28           14         25         15         27         18         32         9           11         19         26         45         15         26         6           1         2         18         32         20         34         18           17         71         2         8         2         8         3           2         10         11         58         6         32         —	No.         %         No.         %         No.         %         No.         %           74         23         114         35         112         34         28         8           14         25         15         27         18         32         9         16           11         19         26         45         15         26         6         10           1         2         18         32         20         34         18         32           17         71         2         8         2         8         3         13           2         10         11         58         6         32         —         —	No.         %         No.         %<

<sup>\*</sup>Excluding part-time lecturers, special contracts, and academic Administrators.

Source: Office of the Dean of Faculties

## Faculty by School and Sex 1977-78

School		Women		Men	•	Гotal
3011001	No.	%	No.	%	No.	%
Arts & Sciences	48	36	280	69	328	60
Education*	15	11	41	10	56	10
Management	2	2	56	14	58	11
Nursing*	57	42	0	0	57	10
Law	4	3	20	5	24	5
Social Work	9	6	10	2	19	4
Total**	135	25	407	75	542	100

Source: Office of Dean of Faculties

Faculty by School and Tenure Status 1977-78

School	Tenu	red	Non-Ten	ured	Total	
30,11331	No.	%	No.	%	No.	%
Arts & Sciences	216	66	112	34	328	60
Education*	30	54	26	46	56	10
Management	34	59	24	41	58	11
Nursing*	20	35	37	65	57	10
Law	18	75	6	25	24	5
Social Work	13	68	6	32	19	4
Total**	331	61	211	39	542	100

<sup>&#</sup>x27;Graduate faculty in the departments of Education and Nursing of the Graduate School of Arts and Sciences are included in these tables, with their respective undergraduate schools.

Source: Office of Dean of Faculties

## Faculty by Highest Earned Degree and Rank 1977-78

	Profe	essor	Asso		Ass	istant	Instru	uctor	To <sup>1</sup>	
Degree	No.	%	No.	%	No.	%	No.	%	No.	%
Doctorate Masters First Professional* Total**	109 2 8 119	20 - 2 - 22	168 14 4 186	31 2 1 35	118 44 11 173	22 8 2 32	59 5 64	— 11 1 12	395 119 28 542	73 22 5 100

\*Including LLB, JD, STB, PhL, and STL.

Source: Office of the Dean of Faculties

<sup>&</sup>quot;Totals in distribution do not include part-time staff or academic administrators

<sup>&</sup>quot;Excluding part-time lecturers, special contracts and academic administrators.

#### Faculty by Highest Earned Degree and Sex 1977-78

	Wor	nen	ļ м	en	To	otal
Degree	No. 📏	%	No.	%	No.	%
Doctorate	73	54	319	78	392	72
Masters	59	44	60	15	119	22
First Professional*	3	2	28	7	31	6
Totals**	135	100	407	100	542	100

Source: Office of the Dean of Faculties

Faculty by Rank and Sex 1977-78

	Wo	men	Me	en	To	tal
Rank	No.	%	No.	%	No.	%
Professor	10	7	109	27	119	22
Associate	40	30	146	36	186	34
Assistant	58	43	115	28	173	32
Instructor	27	_20	37	9	64	12
Total*	135	100	407	100	542	100

<sup>\*</sup>Excluding special contracts and academic administrators.

Source: Office of the Dean of Faculties

Full-Time Equivalent Faculty by School 1977-78

School	Full Time	FTE of Part Time	Total FTE Faculty
Arts and Sciences	328	80	408
Education*	56	15	71
Management	58	14	72
Nursing*	57	10	67
Law	24	7	31
Social Work	19	6	25
Total**	542	132	674

<sup>\*</sup>Graduate faculty of the Departments of Education and Nursing of the Graduate School of Arts and Sciences are included in this table with their respective schools.

Source: Office of the Dean of Faculties

<sup>\*</sup>Including LLB, JD, PhL, and STL.
\*\*Excluding part-time lecturers, special contracts and academic administrators

<sup>\*\*</sup>Does not include full-time academic administrators and full-time academic directors, nor teaching fellows.

#### Average Compensation by Rank AAUP Category I (9-month equivalent) 1977-78

Rank	Boston College	All Combined Category	Church- Related
Professor	\$ 31,500	\$ 30,950	\$ 28,500
Associate	24,500	22,830	22,260
Assistant	19,700	18,610	18,300
Instructor	16,500	14,860	14,450

Source: Office of Dean of Faculties; AAUP Bulletin, Table 3, September 1978

#### **UNIVERSITY ACADEMIC SENATE**

## Membership Classification 1977-78

Classification		Total
Faculty		
Arts & Sciences	9	
Education	1	
Management	2	
Nursing	2	
Law	1	
Social Work	1	16
	_	
Administration		10
Undergraduate Students		:
Arts & Sciences	5	
Education	1	
Management	1	
Nursing	1	
Evening College	1	9
	<del>_</del>	
Graduate Students		1
Total		36

Source: Corresponding Secretary, University Academic Senate

#### **University Academic Senate** Membership List 1977-1978

#### **ELECTED FACULTY SENATORS**

#### College of Arts and Sciences

Rev. Joseph A. Appleyard, S.J. — English

Prof. Lynne Ballew - Philosophy

Rev. Edward Callahan, S.J. — Theology

Rev. David F. Carroll, S.J. — Theology

Rev. Robert Cheney, S.J. -- Economics

Prof. J. Christopher Hepburn — Geology & Geophysics Prof. Antonio Mastrobuono — Romance Languages

Prof. Francis M. McLaughlin — Economics

Prof. Jolane Solomon - Biology

#### School of Management

Prof. George A. Aragon

Prof. Jerry A. Viscione

#### School of Education

Prof. John Junkala

#### **School of Nursing**

Prof. Marjory Gordon

Prof. Nancy C. McCarthy

#### Law School

Prof. Charles H. Baron

#### School of Social Work

Prof. Demetrius latridis

#### **EX-OFFICIO MEMBERS**

Dr. Mary Dineen — Dean, School of Nursing

Rev. Charles F. Donovan, S.J. — Dean of Faculties

Dr. June G. Hopps — Dean, Graduate School of Social

Prof. Richard G. Huber — Dean, Law School

Prof. John J. Neuhauser - Dean, School of

Management

Dr. Thomas F. O'Connell — University Librarian Rev. Thomas P. O'Malley, S.J. — Dean, College of Arts and Sciences

Dr. Lester E. Przewlocki — Dean, School of Education

Dr. Donald J. White - Dean, Graduate School of Arts and Sciences

Rev. James A. Woods, S.J. — Dean, Evening College

#### STUDENT SENATORS

#### **Undergraduate Students**

Larry Byron — Management

Janet Fallon — Arts & Sciences Mary Flood — Arts & Sciences

Ellen Hutchinson — Arts & Sciences

Beth Joyce - Nursing

Ellie Mannarino — Education

Paul Nugent — Arts & Sciences

Sarah Peavey — Arts & Sciences

#### **Graduate Student Senator**

Kristine Doll

#### **Evening College Student Senator**

Nelson J. Desjerdins

#### **OFFICERS**

Richard G. Huber — Moderator Nelson J. Desjerdins — Vice-Moderator

Janet Fallon — Secretary

#### **EXECUTIVE COMMITTEE**

George Aragon


Larry Byron

Rev. Edward Callahan, SJ.

Kristine Doll

Rev. Charles F. Donovan, S.J., ex officio

John Neuhauser, Chairman



September 1976 — student in quadrangle.

#### Freshman Applications And Enrollment (Full Time)

	Enrollment								
Fali	Applications	Men	Women	Total					
1969	5,242	1,232	364	1,596					
1970	6,605	1,402	685	2,087					
1971	6,712	1,024	725	1,749					
1972	7,286	1,253	976	2,229					
1973	8,358	913	874	1,787					
1974	8,377	1,144	1,008	2,152					
1975	9,486	962	1,069	2,031					
1976	10,848	1,041	1,091	2,132					
1977	11,336	1,028	1,177	2,205					
1978 *	12,411	901	1,176	2,077					
	•								

Source: Admissions Office

# Freshmen Applications and Enrollees\* Geographic Distribution Class of 1982

State App	lications	Enrollees*	State	Applications	Enrollees
Alabama Arkansas Arizona California Colorado Connecticut District of Columbia Delaware Florida Georgia Guam Hawaii Idaho Illinois Indiana Iowa Kansas Kentucky Louisiana Massachusetts Maryland	2 1 3 73 7 1,493 65 22 78 15 1 3 4 183 24 3 5 4,937 225	1 — 6 — 203 10 1 5 1 — 1 — 27 — 1 — 1,094 25	Nebraska North Carolina New Hampshire New Jersey New Mexico New York Ohio Oklahoma Oregon Pennsylvania Puerto Rico Rhode Island South Carolina Tennessee Texas Utah Vermont Virginia Virgin Islands Washington Wisconsin	5 6 170 1,279 2 2,071 124 4 5 451 115 415 5 4 19 1 36 69 1 8	Enrollees*
Maine Michigan	105 79	15 18	West Virginia Wyoming	7	2
Minnesota Missouri	35 32	7 6	Foreign	166	15
Mississippi	1		TOTAL	12,411	2,077

\*Based on Deposits Received as of 7/25/78

Source: Admissions Office

#### **SAT Averages by Class**

Class	Verbal	Mathematical
1966	535	544
1967	544	549
1968	559 ·	574
1969	565	576
1970	556	570
1971	546	567
1972	556	578
1973	549	574
1974	533	554
1975	530	554
1976	528	552
1977	518	554
1978	515	548
1979	504	544
1980	511	550
1981	496	538
1982	509	544

Source: Admissions Office

# Undergraduate Transfer Students Enrollment by Year and Sex

Fall	Men	Women	Total
1971	88	115	203
1972	177	283	460
1973	146	267	413
1974	251	300	551
1975	163	251	414
1976	240	360	600
1977	113	233	346
1978*	120	180	300

Enrollment by Type of Previous Institution\*\*

Fall	2-Year Public	2-Year Private	4-Year Public	4-Year Private	Total
1974	77	77	82	315	551
1975	41	58	83	232	414
1976	54	48	156	342	600
1977	35	28	79	204	346
1978 *	30	24	69	177	300

<sup>\*</sup>Estimated

Source: Admissions Office

<sup>\*\*</sup>Statistics for 1971, 1972 & 1973 are not available for this table.

## Graduate and Undergraduate Enrollment Full- and Part-Time

	Undergraduate			Graduate			
Year	F.T.*	P.T.	Total	F.T.	P.T.	Total	Total
1972-73	7,656	830	8,486	1,907	1,394	3,301	11,787
1973-74	7,774	967	8,741	2,005	1,635	3,640	12,381
1974-75	8,325	893	9,218	1,861	1,670	3,531	12,749
1975-76	8,749	1,095	9,844	1,881	1,820	3,701	13,545
1976-77	8,792	1,107	9,899	1,880	1,833	3,713	13,612
1977-78	9,066	1,221	10,287	1,837	1,844	3,681	13,968

\*Includes full time students in Evening College

Source: Registrar

## Undergraduate Day and Evening and Graduate Enrollment

	U	ndergradua	te	Graduate/	
Year	Day	Evening	Total	Professional	Total
1969-70	6,231	984	7,115	3,099	10,214
1970-71	6,663	1,076	7,739	3,217	10,956
1971-72	6,640	1,101	7,741	3,370	11,111
1972-73	7,313	1,173	8,486	3,301	11,787
1973-74	7,543	1,198	8,741	3,640	12,381
1974-75	8,024	1,194	9,218	3,531	12,749
1975-76	8,463	1,381	9,844	3,701	13,545
1976-77	8,486	1,413	9,899	3,713	13,612
1977-78	8,705	1,582	10,287	3,681	13,968

Source: Registrar

#### **Undergraduate Enrollment By School**

Year	A&S	SOM	Education	Nursing	Evening	Total
1970-71	3,032	1,774	1,268	589	1,076	7,739
1971-72	3,145	1,641	1,284	570	1,101	7,741
1972-73	3,589	1,663	1,344	717	1,173	8,486
1973-74	3,864	1,657	1,266	756	1,198	8,741
1974-75	4,284	1,724	1,263	753	1,194	9,218
1975-76	4,651	1,947	1,150	715	1,381	9,844
1976-77	4,848	1,911	1,021	706	1,413	9,899
1977-78	5,013	2,010	926	756	1,582	10,287
		,			•	. ,

Source: Registrar

#### **Graduate Enrollment By School**

			Social		
Year	A&S*	SOM	Work	Law	Total
1970-71	2,019	351	206	641	3,217
1971-72	2,107	288	244	731	3,370
1972-73	2,048	317	228	708	3,301
1973-74	2,388	320	244	688	3,640
1974-75	2,245	319	257	710	3,531
1975-76	2,302	398	267	734	3,701
1976-77	2.255	446	258	754	3.713
1977-78	2,187	493	243	758	3,681

\*Includes Graduate Education and Nursing

Source: Registrar

NOTE: All enrollment statistics are as of 10-19-77. Enrollment figures fluctuate throughout the year as a result of withdrawals, transfers, and mid-year graduations.

#### **Graduate Enrollment**

## By Degree Program and Discipline Full- and Part-Time

	1974	-75	1975	-76	1976-7	7	1977-7	8
	Masters	Ph.D.	Masters	Ph.D.	Masters	Ph.D.	, Masters	Ph.D.
American Studies	18	_	12	1	17	1	18	1
A&S Unspecified	884	14	863	20	881	15	113**	6
Biology	26	15	26	22	35	18	57	21
Chemistry	19	13	21	15	16	16	17	22
Classics	8		11	_	7		6	
Economics	4	63	3	64	7	60	8	86
Education	717	312	672	357	660	352	1,092**	428
English	65	12	73	20	67	19	89	23
French	26	16	22	10	26	7	32	18
Geology	12	_	13	_	10	_	12	
Geology-Geophysics	10		15	1	20	1	27	_
Geology NSF	_	_	1	_	_	_	<b>—</b>	
Geophysics	3	_	8		11		9	
Germanic Studies	_	_	1	10	1	1	1	1
Greek			<u> </u>	_	2	_	2	_
History	22	12	· 39	23	34	23	40	29
Interdisciplinary	2	_	1	_		3	1	5
Italian	<del>-</del>	_	<del>-</del>		3		5	_
Latin	4		3		l —	_	l –	_
Law	725	_	758		767		767	_
Linguistics	_	_	1	_	1	_	_	
Management	418	*****	456		510		547	_
Mathematics	13	_	18		14		17	-
Mathematics NSF	_	_	2		i —	_	34	
Nursing	78	*****	77		85		114	_
Philosophy	18	40	25	50	23	41	32	44
Physics	3	18	7	17	7	13	10	12
Political Science	27	15	25	21	28	28	42	33
Psychology	11	33	13	38	6	39	12	45
Russian	4	_	4	_	4		3	_
Slavic	2	_	- 4	<del></del>	2	_	7	_
Social Work	264	_	279	_	266		275	
Sociology	36	18	26	17	28	21	32	33
Spanish	14	10	13	8	17	5	19	6.
Theology	10	14	19	_16	20	<u> 18</u>	39	_24
Totals*	3,443	605	3,511	710	3,575	681	3,479	837

<sup>\*</sup>Figures include students who attended for just one semester, as well as those who attended a full year.

<sup>\*\*</sup> Many of the A & S Unspecifieds now appear in Education because of stricter requirements for declaring a major department.

## Undergraduate and Graduate Enrollment By Sex

-	Graduate/ Undergraduate Professional Total Total											
.,		raduate	Profes				Total					
Year	Men	Women	Men	Women	Men	Women	Enrollment					
1968-69	5,129	1,879	1,880	1,084	7,009	2,963	9,972					
1969-70	5,205	1,910	1,974	1,125	7,179	3,035	10,214					
1970-71	5,311	2,428	1,983	1,234	7,294	3,662	10,956					
1971-72	5,019	2,722	2,029	1,341	7,048	4,063	11,111					
1972-73	4,945	3,541	1,975	1,326	6,920	4,867	11,787					
1973-74	4,700	4,041	2,022	1,618	6,722	5,659	12,381					
1974-75	4,745	4,473	1,831	1,700	6,576	6,173	12,749					
1975-76	4,779	5,065	1,908	1,793	6,687	6,858	13,545					
1976-77	4,695	5,204	1,867	1,846	6,562	7,050	13,612					
1977-78	4,850	5,437	1,802	1,879	6,652	7,316	13,968					

Source: Registrar

Full-Time Equivalent Enrollment\*\*

	U	ndergradua	ate	Graduate/	
Year	Day	Evening	Total	Professional	Total
1969-70	6,170	480	6,650	2,324	8,974
1970-71	6,589	491	7,080	2,464	9,544
1971-72	6,611	638	7,249	2,545	9,794
1972-73	7,296	637	7,933	2,378	10,311
1973-74	7,518	578	8,096	2,550	10,646
1974-75	8,008	614	8,622	2,418	11,040
1975-76	8,463	651	9,114	2,486	11,600
1976-77	8,486	675	9,161	2,491	11,652
1977-78	8,705	768	9,473	2,440	11,913

<sup>\*\*</sup> Method of computation: three part-time students equals one Full-time Equivalent Student.

**Evening College Enrollments** 

	•						
	Full	Time	Pari	t Time	T	otal	Total
Year	Men	Women	Men	Women	Men	Women	
Fall 1974-75	201	124	333	536	534	660	1,194
Spring 1974-75	177	85	298	454	475	539	1,014
Fall 1975-76	180	106	427	668	607	774	1,381
Spring 1975-76	163	97	327	507	490	604	1,094
Fall 1976-77	188	118	397	710	585	828	1,413
Spring 1976-77	181	117	326	542	507	659	1,166
Fall 1977-78	224	137	449	772	673	909	1,582
Spring 1977-78	204	153	391	618	595	771	1,366

Source: Registrar

#### **Summer Session Enrollment**

Summer	Regular Undergraduate	Session Graduate/	Total	Workshops and Institutes	Total
1967	1,270	1,113	2,383	870	3,253
1968	1,251	1,161	2,412	1.033	3,445
1969	1,028	1,592	2,620	1,451	4,071
1970	691	1,434	2,125	679	2,804
1971	676	1,149	1,825	508	2,333
1972	607	1,077	1,684	446	2,130
1973	622	1,155	1,777	623	2,400
1974	692	1,116	1,808	714	2,522
1975	889	1,107	1,996	769	2,765
1976	887	1,062	1,949	670	2,619
1977	898	1,026	1,924	688	2,612
1978	924	971	1,895	708	2,603

Source: Summer Session Office

## Geographic Distribution of Students (Graduate and Undergraduate) Fall 1977\*

		(Gradu	ate and O	_			
	l la doue and	<b>5</b>	Grad.	Social	Grad.	Law	
Ft	Undergrad	Evening	A&S	Work	SOM	School	Total
Foreign	55		40	3	4	3	105
Alaska	). 1 		1				2
Alabama	1		1	ļ		1	3
Arkansas			1		1	1	2
Arizona	4		1 1	ŀ		1	6
California	33	4	22		2	16	77
Colorado	5	-	5	3	_	1	14
Connecticut	914	16			10		1
DC		10	74	10	12	30	1,056
	27	j	2				29
Delaware	19		4	i	1	1	25
Florida	57	4	9	1		7	78
Georgia	6 .		3	1		2	12
Hawaii	1					4	5
Idaho	1		1	ļ		2	4
Illinois	114	2	13		2	10	141
Indiana	12	· -	8		_	4	24
lowa	5		3				1
Kansas			3			2	10
	1					1	2
Kentucky	3		2	_	•		5
Louisiana	7		1	2		1	11
Maine	79	5	14	6	2	8	114
Maryland	89	2	18	1 1	1	2	113
Massachusetts	4,507	1,487	1,507	165	420	435	8,521
Michigan	43	l 3	10	1	1	15	73
Minnesota	20		1 1	,	•	10	21
Mississippi	1		i				2
Missouri	8		3		1	2	15
Montana	O		١		,	3	
	_						0
Nebraska	2		3	,			5
Nevada	1						1
New Hampshire	103	6	51	4	7	17	188
New Jersey	715	13	51	1	6	29	815
New Mexico	1		1			2	4
New York	1,130	28	136	12	18	98	1,422
North Carolina	3	-•	2	1 1	2		8
North Dakota	·		1		-		1
Ohio	70	4	17		1	10	102
Oklahoma	1		''		•	10	i .
Oregon	l	ļ	١ .				1
	045		3				3
Pennsylvania	245	3	54	6	4	16	328
Puerto Rico	49		4			2	55
Rhode Island	277	4	66	20	8	16	391
South Carolina	1		1	ļ	•	1	3
South Dakota	1		ļ				1
Tennessee	4		2	i		3	9
Texas	13		11			1	25
Utah	.0		''			•	0
Vermont	18		_				ľ
		_	5	2	1	4	30
Virginia	22	1	21	1		4	49
Virgin Islands	1						1
Washington	4		2 3			1	7
West Virginia	2		3	1			6
Wisconsin	27		8	2		4	41
Wyoming	2		1	]		•	2
•		<del></del>	l <del></del>				
Totals	8,705	1,582	2,187	243	493	758	13,968

 $<sup>^*</sup>$ These figures are based on the state which the student lists as a permanent address, which may not necessarily reflect the true "home" state.

## New International Students Entering in Summer and Fall 1977, and Spring 1978\*

By Sex

Program	Men	Women	Total
Undergraduate	4	10	14
Graduate	32	27	59
Total	36	37	73

#### Summary By Degree

Undergraduate A.B. Candidates B.S. Candidates	7 7
Total	14
Graduate Doctoral Masters Post Doctoral	16 41 2
Total	59
Total New Student Enrollment	73

 $<sup>{}^\</sup>star \text{The totals}$  in the statistics given above are included in the totals given below.

#### International Student Enrollment 1977-78

By Sex

Program	Men	Women	Total
Undergraduate	29	30	59
Graduate	71	51	122
Practical Training	6	4	10
Total	106	85	191

#### Summary by Degree

Undergraduate A.B. Candidates B.S. Candidates	34 25
Total	59
Graduate Doctoral Masters Post Doctoral	46 74 2
Total	122
Practical Training (Field Work)	10
Total International Enrollment	191

Source: Office of Student Programs & Resources

#### International Student Enrollment 1977-78

#### By School

College of Arts & Sciences School of Education School of Nursing School of Management Graduate Arts & Sciences Graduate School of Social Work Graduate School of Management Law School Practical Training (Field Work)	40 1 17 100 3 17 2
Total	191

#### By Country

Country	Men	Women	Total	Country	Men	Women	Total
Algeria	1	2	3	Japan	5	5	10
Australia	6	4	10	Kenya	1	0	1
Austria	Ō	1	1	Lebanon	2	0	2
Bahamas	Ŏ	1	1	Lesotho	1	0	1
Bangladesh	1	1	2	Liberia	0	1	1
Bermuda	2	0	2	Libya	1	0	1
Brazil	1	2	3	Mexico	1	1	2
Canada	9	6	15	Netherlands	2	3	5
Chile	2	Õ	2	New Zealand	1	0	1
Colombia	2	1	3	Nicaragua	1	5	6
Dominica	1	0	1	Nigeria	3	1	4
Dominican Republic	0	1	1	Norway	1	0	1
Ecuador	3	0	3	Pakistan	0	1	1
Ethiopia	4	0	4	Panama	1	1	2
Finland	0	1	1	Peru	2	2	4
France	4	0	4	Philippines	3	2	5
Ghana	1	Ö	1	Somalia	1	0	1
Great Britain	1	1	2	Spain	2	1	3
Greece	1	2	3	Sri Lanka	1	0	1
Hong Kong	4	9	13	Switzerland	0	3	3
India	7	2	9	Taiwan	6	3	9
Indonesia	1	ō	1	Thailand	5	7	12
Iran	3	6	9	Trinidad	2	0	2
Ireland	4	2	6	Turkey	1	1	2
Israel	2	2	4	Venezuela	2	1	3
Italy	1	1	2	Zaire	0	1	1
Jamaica	0	1	1	Totals	106	85	191

Source: Office of Student Programs & Resources

## Undergraduate and Graduate Minority Enrollment

		1974-75			1975-76	<b>,</b>		1976-77	,		1977-78	
Undergraduate	Men	Women	Total	Men	Women	Total	Men	Women	Total	Men	Women	Total
Black	148	194	342	123	184	307	155	206	361	182	217	399
American Indian	2	2	4	1	3	4	1	4	5	3	7	10
Oriental	23	27	50	23	27	50	33	45	78	44	59	103
Hispanic	33	24	57	33	32	65	38	35	73	72	65	137
Other	25	14	_39	<u>15</u>	_14	29	19	_23	42	21	14	35
	231	261	492	195	260	<u>455</u>	246	313	<u>559</u>	322	<u>362</u>	<u>684</u>
Graduate												
Black	32	54	86	36	71	107	36	73	109	43	74	117
American Indian	ļ	4	4	3	2	5	2	0	2	1	2	3
Oriental	17	31	48	21	34	55	20	36	56	17	34	51
Hispanic	6	5	11	12	6	18	16	16	32	20	30	50
Other	4	<u> 15</u>	19	2	11	13	_2	11	<u>13</u>	_6	_15	21
	59	<u>109</u>	168	74	124	198	76	136	<u>212</u>	87	<u>155</u>	242
Total Graduate												
and Undergraduate	290	370	660	269	384	653	322	449	771	409	517	926

Source: Registrar

#### Veterans Enrolled at Boston College 1977-78\*

School	Men	Women	Full- Time	Part- Time	Total
Arts and Sciences	29	17	46		46
Education	5	7	12		12
Evening College	50	5	37	18	55
Nursing	8	7	15		15
Management	23	2	25		25
Graduate School of A & S	50	12	35	27	62
Graduate SOM	36	1	9	28	37
Law School	24	2	26		26
Social Work	8	1	7	_2	9
Total	233	54	212	75	287
	2	87	28	87	

<sup>\*</sup> Due to a change in reporting to the VA, these figures reflect a significant drop from those appearing in the 1977 Fact Book. Students (non-veterans) receiving VA pension benefits were previously included.

## Undergraduate Degrees Conferred\* By Degree and Number of Majors

Arts and Sciences	1974-75	1975-76	1976-77	1977-78
<b>A.B.</b> Single Major Double Major Triple Major	559 212 <u>3</u> 774	687 242 5 934	613 239 3 855	726 277 1 1,004
<b>B.S.</b> Single Major Double Major Triple Major	116 31 — 147	136 47 —  	146 54 — 	162 43 1 ——————————————————————————————————
Total A&S	921	1,117	1,055	1,210
School of Education-A.B. Single Major Double Major Triple Major  School of Management-B.S Single Major	284 17 ——— 301	334 23 1 358	273 27 2 302	119 136 — 255 396
Double Major	36	62	60	57
Cahaal of Namaina B.C.	309	492	473	453
School of Nursing-B.S.	205	225	168	.175
Subtotal-Undergraduate Degrees  Evening College	1,736	2,192	1,998	2,093
A.B. B.S. A.A.	71 20 — 91	74 12 1 ————	63 2 — — 65	70 — — 70
Total Undergraduate Degrees Conferred	1,827	2,279	2,063	2,163

\*Sept.-Jan.-June

## Undergraduate Degrees Conferred By Major\*

	1974-75	1975-76	1976-77	1977-78
Accounting	115	202	190	179
Administrative Science	1	_	_	<del></del>
American Studies	·	3	_	2
Art History	19	17	14	15
Biology	116	136	151	154
Chemistry	18	34	32	29
Classics	6	1	5	1
Computer Science	18	19	12	12
Deaf/Blind	16	15		_
Earth Science	1		_	_
Economics	128	118	89	120
English	177	154	157	149
Elementary Education	103	99	- 84	215
Finance	54	68	64	52
Fine Arts		1		_
French	15	7	18	18
General Business			_	-
General Management	16	<del></del>		_
Geology	4	7	13	16
Geophysics	_	1	_	1
German	3	4	4	8
History	54	77	77	74
Independent		4	3	
Italian	1	1	<del></del>	2
Linguistics	2		1	4
Management	3	33	34	41
Marketing	79	139	161	157
Mathematics	26	46	39	58
Modern Languages		1		
Nursing	205	225	168	175
Operations Management	2	2	2	
Philosophy	52	45	35	42
Physics	8	4	5	7
Political Science	115	177	161	210
Production Management	4	1		_
Production & Operations Mgmt.	104	141	120	126
Psychology Romance Languages	8	3		136
Russian	0	6	1 4	/ 2
Secondary Education	<del></del> 59	50	47	25
Slavic Studies	J <del>J</del>	1	1	2
Sociology	62	123	88	97
Spanish	8	13	13	12
Special Education/Elem. Ed.**	116	176	160	12 —
Speech Communication	5	15	26	 50
Speech Theatre	5	4	3	5
Studio Art		8	9	11
Theology	8	10	7	5
<del></del> -				<del></del>
TOTALS	1,736	2,191	1,998	2,093 ***

<sup>\*</sup>Double and Triple majors counted by first majors.
\*\*Elem. Ed. majors with concentration in Special Ed.

<sup>\*\*\*</sup> Evening College majors are not included in this total.

## Undergraduate Degrees Conferred By School and by Major

•	1976					1977						1978						
	A. 8		Ed.	SOM	Nurs.			& S.	Ed.	SOM				& S.	Ed.	SOM	Nurs	
	A.B.	B.S.	B.A.	B.S.	B.S.	TOT.	A.B.	B.S.	B.A.	B.S.	B.S.	TOT.	A.B.	B.S.	B.A.	B.S.	B.S.	TOT.
Accounting				202		202	1			190		190				179		179
Admin. Science												_]						_
American Studies	3		_			3						_ [	2					2
Art History	17		_			17	14					14	15					15
Biology		135	1			136		151				151		154				154
Chemistry		34	_			34		31	1			32		29				29
Classics	1					1	5					5	1		-			1
Computer Science				19		19				12		12				12		12
Deaf/Blind			15			15												
Earth Science			•			_				•		_						-
Economics	90			28		118	79			10		89	108			12		120
English	147		7			154	157					157	148		1			149
Elementary Ed.			99			99			84			84			215			215
Finance				68		68				64		64				52		52
Fine Arts	1					1												_
French	7					7	18					18	18					18
General Management	1							13				13						_
Geology	}	7				7						_		15	1			16
Geophysics		1	<del></del>			1								1				1
German	4					4			1			1	8					8
History	77					77	75		2			77	72		2			74
Independent	2	2				4	3					3						
Italian	1					1							2					2
Linguistics						_	1					1	4			•		4
Management			_	33		33				34		34				41		41
Marketing				139		139				161		161				157		157
Mathematics	44		2			46	37		2			39	57		1			58
Modern Languages	1					1							Ĺ					
Nursing					225	225					168	168					175	175
Operations Management				2		2				2		2						_
Philosophy	45					45	35					35	42					42
Physics		4				4		5				5		7				7
Political Science	177					177	161					161	210					210
Production Management	l		_	1		1												
Psychology	141		1			142	120					120	133		3			136
Romance Languages	3					3	1					1 ]	7					7
Russian	6					6	4					4	2					2
Secondary Education			50			50			47			47			25		1	25
Slavic Studies	1					1	1					1	2					2
Sociology	118		5			123	85		3			88	92		5			97
Spanish	13					13	13					13	11		1			12
Special Education			176			176			160			160					1	
Speech Communication	14		1			15_	24		2			26	50					50
Speech Theatre	3		1	***		4	3					3	4		1			5
Studio Art	8					8	9					9	11					11
Theology	10					10	7					_ 7	5					5
TOTALS	934	183	358	492	225	2,192*	855	200	302	473	168	1,998*	1,004	206	255	453	175	2,093*

<sup>\*</sup>Evening College Majors are not included in this total. Source: Registrar

Undergraduate and Graduate Degrees Conferred\*
By Degree and by Sex

By Degree and by Sex											4077 70					
		1974-75	<b></b>		1975-76	Total		1976-77	Total		1977-78	Tatal				
Undergraduate	Men I	Women	Total	Men	Women	Total	Men	Women	lotai	Men	Women	Total				
College of A. & S.						•										
A.B.	461	313	774	469	465	934	402	453	855	492	512	1,004				
B.S.	103	44	147	123	60	183	138	62	200	158	48	206				
Total A . C. C.							1 —			650		1,210				
Total A. & S.	_564	357	921	592	_525	1,117	540	<u>515</u>	1055	650	560	1,210				
School of EdA.B.	62	239	301	59	299	358	39	263	302	38	217	255				
School of Nursing-B.S.	2	203	205	5	220	225	1	167	168	1	174	175				
School of MgmtB.S.	280	29	309	421	<u>71</u>	492	<u>368</u> .	105	473	334	<u>119</u>	453				
	344	471	815	485	590	1,075	408	535	943	373	510	883				
Subtotal Undergraduate	908	828	1,736	1,077			948	1,050	1,998		1,070	2,093				
Sabiolal Olidergraduale	300	020	1,730	1,077	1,115	2,192	940	1,050	1,990	1,023	1,070	2,093				
A.B.	37	34	71	41	33	74	36	27	63	41	29	70				
Evening College- B.S.	19	1	20	111	1	12	2	0	2		_	_				
A.A.			_		1	1	_=			l <u> </u>	_=					
	56	35			35	<del></del>	38	<u></u> 27	65	41	29	70				
			91	52		87		-27	65	<del>- ''</del>		<del></del>				
Total Undergraduate	<b>;</b>			}						[						
Degrees Conferred	964	863	1,827	1,129	1,150	2,279	986	1,077	2,063	1,064	1,099	2,163				
Graduate***	50	00	75	50	00	75	53	22	D.C.	144	26	70				
Ph.D. D.Ed.	52 3	23 1	75 4	52	23 2	75 15	11	33 1	86 12	44	26 4	70 11				
M.A.	77	72	149	13 64	53	117	62	64	126	61	58	119				
M.S.	19	67	86	9	65	74	24	77	101	14	85	99				
M.Ed.	98	299	397	106	309	415	97	230	327	52	219	271				
M.A.T.	8	13	21	10	17	27	6	7	13	10	10	20				
M.S.T.	10	8	18	2	1	3	9	2	11	5	4	9				
J.D.	160	46	206	166	66	232	169	76	245	167	64	231				
M.B.A.	82	8	90	73	13	86	66	33	99	38	72	110				
M.S.P.	7	10	17	7	8	15	9	18	27	9	9	18				
M.S.W.	24	62	86	34	61	94	19	70	89	62	24	86				
C.A.E.S.	15	18	33	11	21	. 32	5	18	23	10	20	30				
		<del></del>	<del></del>			<del></del>	<u> </u>	<del></del>	<del></del>	<del></del>						
Total Graduate Degrees		007	4 400			4.405	500	000	4.450	470	505	4.074				
Conferred	555	627	1,182	547	639	1,185	530	629	1,159	479	595	1,074				
Total Undergraduate																
Degrees Conferred	964	863	1,827	1,129	1,150	2,279	986	1,077	2,063	1,064	1,099	2,163				
Total Undergraduate &			-						<del></del>			<del></del>				
Graduate Degrees	1,519	1,490	3.009	1.676	1,789	3,464	1,516	1,706	3,222	1,543	1,694	3,237				
	] .,5.5	.,	0,000	.,5,0	.,	-,	.,5.5	.,. 00			,	.,				
*SeptJanJune	 	-ll"					İ			I						

See page 62 "Degrees Conferred by Boston College"
Source: Registrar

### Undergraduate and Graduate Financial Aid 1975-78 Number of Students

Type of Aid — Undergrad.	1975-76	1976-77	1977-78
-			
University Scholarships and Grants <sup>1</sup>	1,670	1,870	1,900
State Scholarships <sup>2</sup>	1,023	943	1,021
Basic Educational Opportunity Grants <sup>3</sup>	773	1,220	1,147
Supplemental Educational Opportunity Grants <sup>4</sup>	768	643	790
Work-Study	1,391	1,114	1,231
National Direct Student Loans <sup>5</sup>	2,091	2,141	2,308
Subtotal	7,642	7,931	8,397
Other <sup>6</sup>	406	381	314
Undgergraduate TOTAL <sup>7</sup>	8,048	8,312	8,711
Type of Aid — Graduate			
Work-Study	340	319	282
National Direct Student Loans <sup>5</sup>	303	389	345
Total Undergraduate and Graduate <sup>7</sup>	8,765	9,020	9,338

<sup>1</sup> This statistic includes regular university scholarships and grants (through the operating budget), faculty kin tuition remission, minority scholarships (other than Black Talent), Jesuit Reduction, Alumni Association Scholarships, and endowed monies for scholarships. This statistic does not include law scholarships.

Source: Director of Financial Aid

<sup>&</sup>lt;sup>2</sup> State scholarship funds to students from Massachusetts, Vermont, Connecticut, New Jersey, Pennsylvania, Rhode Island.

<sup>3</sup> Students who are enrolled at least half time in an undergraduate degree program are eligible to apply for these grants. Grants are awarded to students with exceptional need, and eligibility is determined directly by the federal government.

Available to students enrolled at least half time in an undergraduate degree program. These grants are awarded to students with exceptional need and are termed "last resort." The amount of the award must be matched by an equal amount of other aid.

Available to undergraduates and graduates enrolled at least half time. These loan funds are obtained by Federal Government contributions, Boston College contributions and collections of previous loans awarded. The loans have up to a 10 year repayment period with an interest rate of 3% per year on the unpaid balance. These figures do not include Law School or Nursing School loan funds.

<sup>&</sup>lt;sup>6</sup> Includes Black Talent and athletic programs.

<sup>7</sup> This is a duplicated total since some students receive more than one type of aid.

### Undergraduate and Graduate Financial Aid 1975-78 Thousands of Dollars

Type of Aid — Undergrad.	1975-76	1976-77	1977-78
University Scholarships and Grants <sup>1</sup>	\$1,424	\$1,420	\$1,775
State Scholarships <sup>2</sup>	870	795	854
Basic Educational Opportunity Grants <sup>3</sup>	717	1,108	1,071
Supplemental Educational Opportunity Grants <sup>4</sup>	564	512	646
Work-Study	1,664	1,255	1,463
National Direct Student Loans <sup>5</sup>	2,217	2,319	2,523
Subtotal	7,456	7,409	8,332
₫			
Other <sup>6</sup>	1,112	1,180	1,031
Undergraduate TOTAL	8,568	8,589	9,363
Type of Aid — Graduate			
Work-Study	<b>476</b> ,	317	345
National Direct Student Loans⁵	500	853	665
Total Undergraduate and Graduate	\$9,544	\$9,759	\$10,373

<sup>1</sup> This statistic includes regular university scholarships and grants (through the operating budget), faculty kin tuition remission, minority scholarships (other than Black Talent), Jesuit Reduction, Alumni Association Scholarships, and endowed monies for scholarships. This statistic does not include law scholarships.

Source: Director of Financial Aid

State scholarship funds to students from Massachusetts, Vermont, Connecticut, New Jersey, Pennsylvania, Rhode Island.

<sup>3</sup> Students who are enrolled at least half time in an undergraduate degree program are eligible to apply for these grants. Grants are awarded to students with exceptional need, and eligibility is determined directly by the federal government.

<sup>4</sup> Available to students enrolled at least half time in an undergraduate degree program. These grants are awarded to students with exceptional need and are termed "last resort." The amount of the award must be matched by an equal amount of other aid.


Available to undergraduates and graduates enrolled at least half time. These loan funds are obtained by Federal Government contributions, Boston College contributions and collections of previous loans awarded. The loans have up to a 10 year repayment period with an interest rate of 3% per year on the unpaid balance. These figures do not include Law School or Nursing School loan funds.

<sup>&</sup>lt;sup>6</sup> Includes Black Talent and athletic programs.

### **Health Services**

Number of Students Served					
Grand Totals Total Visits to M.D. Total Visits to R.N.	1973-74 18,299 7,763	1 <b>974-75</b> 19,488 9,879	1975-76 19,123 10,671	<b>1976-77</b> 18,718 10,143	1977-78 17,949 10,158
Totals  Men  Women	26,062	29,367	29,794 (14,639) (15,155)	28,861 (13,830) (15,031)	28,107 (13,969) (14,138)
Infirmary* Total Admissions	485	637	604	633	546
Men Women	(255) (230)	(226) (411)	(266) (338)	(280) (353)	(256) (290)
Total Patient Days Average Daily Census Average Length of Stay (days)	1,130 5.4 2.3	1,329 6.1 2.1	1,367 6.2 2.2	1,382 6.5 2.2	1,223 5.8 2.2
Number of Days in Full Operation	209	216	219	211	210

\*Included in Grand Totals Source: Health Services Office Daily Logs



November 1977 — Gasson Hall rededication.

### Alumni Comparative Regional Analysis

Massachusetts	
Metropolitan Boston Postal Areas 01701-02009	7,854
02101-02215	16,576
	24,430
Massachusetts outside	,
Metropolitan Boston	9,359
Total Massachusetts Alumni	33,789
New England	
Connecticut	3,012
Maine	659
New Hampshire	1,216
Rhode Island	1,313
Vermont	260
Total New England outside Massachusetts	6,460
Massachusetts	33,789
Total New England	40,249
Total outside New England	17,393
Lost Alumni	6,867
TOTAL ALUMNI	64,509

Source: Boston College Alumni Association

### Alumni Geographic Analysis by State

Alabama	57	New Hampshire	1,216
Alaska	17	New Jersey	1,891
Arizona	127	New Mexico	44
Arkansas	10	New York	4,010
California	1,212	North Carolina	171
Colorado	159	North Dakota	8
Connecticut	3,012	Ohio	616
Delaware	89	Oklahoma	45
District of Columbia	339	Oregon	54
Florida	683	Pennsylvania	869
Georgia	177	Puerto Rico	81
Guam	1	Rhode Island	1,313
Hawaii	41	South Carolina	51
Idaho	13	South Dakota	18
Illinois	645 ·	Tennessee	78
Indiana	133	Texas	275
lowa	39	Utah	16
Kansas	49	Vermont	260
Kentucky	86	Virginia	850
Louisiana	82	Virgin Islands	19
Maine	659	Washington	119
Maryland	944	West Virginia	29
Massachusetts	33,789	Wisconsin	171
Michigan	360	Wyoming	8
Minnesota	141	Total U.S.	55,350
Mississippi	10	Foreign Nations	648
Missouri	185	Total Active Alumni	55,998
Montana	23	Inactive Alumni	1,644
Nebraska	39	Lost	6,867
Nevada	17	Total Alumni	64,509*

Source: Boston College Alumni Association

<sup>\*</sup>Exclusive of Class of 1978

### **Boston College Alumni Clubs**

Buffalo Mid-Hudson
Cape Cod Minnesota
Central New York New Hampshire
Chicago New Jersey
Cincinnati New Orleans
Cleveland North Shore

Denver Northern California (San Francisco)

Detroit Philadelphia
Fairfield County Rhode Island
Fall River Rochester
Florida St. Louis
Hartford San Diego
Houston Seattle

Long Island Southeastern United States (Georgia)

Los Angeles Washington, D.C.

Maine Western Massachusetts (Springfield)

Manhattan Business Group Wisconsin Merrimack Valley Worcester

Source: Boston College Alumni Association

### Boston College Alumni Association Activities

Alumni Admissions Counselling Alumni Programs for Students:

Career Counselling Career Fairs

Opportunities Seminars Project OUTREACH

Alumni Senate Awards:

Nominations-McKenney Award Nominations-Alumni Awards

of Excellence

Nominations-Young Alumni

Achievement Award

The Boston College Alumni Clubs Class Organizations & Activities

Continuing Education
Nominations and Elections

Placement Services

Publications & Communications:

FOCUS

**BOSTON COLLEGE MAGAZINE** 

Class Notes
Social Activities:
Family Day
Homecoming
Fall Football Tour

Holy Cross Pre-Game Brunch

Laetare Sunday

Alumni Golf Tournament Alumni Tennis Tournament

Alumni Weekend Overseas Tours

Boston Alumni Business Lunches

Alumnae Breakfast Club Young Alumni Events Women's Resources

Source: Boston College Alumni Association

### New Heights Advancement Campaign Volunteer Leadership 1977-1978

General Chairman
James P. O'Neill, '42
Executive Vice President
Xerox Corporation

Alumni Chairman Robert J. O'Keefe, '51 Senior Vice President Chase Manhattan Bank

Annual Gifts and Telethon Chairman Edward A. Zmijewski, '54 C.P.A. General Accounting Office

Blue Chips Chairman
James F. McDonough, M.D., '35, D.Sc. '77 (Hon.)

Major Gifts Chairman
John J. Griffin, '35
Vice President
Metropolitan Petroleum Company

Special Gifts Chairman Samuel T. Church, '43 Executive Vice President Hospital Laundry Associates

Bequests and Planned Giving Chairman John G. McElwee, '43, J.D. '50 President and Chief Operating Officer John Hancock Mutual Life Insurance Co.

Communications Chairman
John M. Connors, Jr., '63
President
Hill, Holiday, Connors & Cosmopolous

Corporations New England Chairman Thomas A. Sampson, '50 Managing Partner Arthur Andersen & Company

National Chairman Joseph F. Abely, Jr., '50 Executive Vice President R. J. Reynolds Industries, Inc.

Foundations Chairman
John Lowell
Partner
Welch and Forbes


Law School National Chairman Thomas M. Joyce, J.D. '41 Attorney Joyce, Capeless, Kilroy, McNulty & Roddy

Law School Executive Vice Chairman
Robert T. Capeless, J.D. '41
Attorney
Joyce, Capeless, Kilroy, McNulty & Roddy

Parents Co-Chairmen
James F. Stanton, '42
Partner
Coleman & Sons
Helen M. Stanton, M.S.W. '43
Trustee, Boston College

Theater Chairman
John M. Cataldo, '41
President
National Freight Traffic Services

Source: Office of Development University Relations

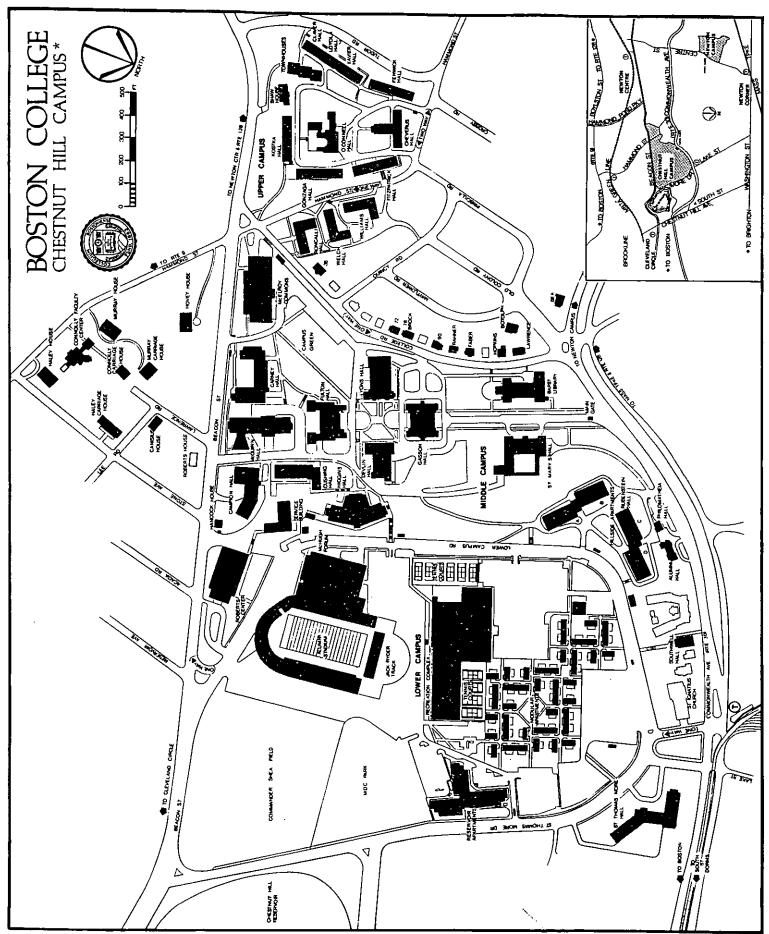


October 1976 aerial.

### Boston College Properties Fall 1978

	-ali 1978			
UPPER CAMPUS		Square Feet	Acres	
Roncalli-Welch-Williams		137,466	3.1	
O'Connell & Upper Dorms		472,838	10.9	
Total Upper Campus		609,730		14.0
MIDDLE CAMPUS				
Area bounded by Beacon St.,				
Lower Campus Rd., College Rd.,				
Commonwealth Avenue - including Hillside, Alumni,				
Philomatheia, Southwell		1,677,845	38.5	
18 Old Colony Rd. (Botolph)		17,346	.4	
122 College Řd. (Lawrence)		9,579		
116 College Rd. (Hopkins)		7,349	.2 .2 .2	
102 College Rd. (Faber)		7,191		
96 College Rd. (Rahner) 90 College Rd.		6,463 7,960	.1 .2	
78 College Rd. (Brock)		6,308	.z .1	
72 College Rd.		7,100	.2	
36 College Rd.		9,126	.2	
176 Commonwealth (Bea)		<u> 18,184</u>	4	
Total Middle Campus		1,774,451		40.7
LOWER CAMPUS				
Area bounded by Lower Campus Rd.,				
Beacon St., & St. Thomas More Drive (excluding MDC property)		2,279,266	52.3	
2150 Commonwealth Ave.		2,275,200	<b>JL</b> .0	
(St. Thomas More Hall)		156,575	3.6	
Total Lower Campus		2,435,841		55.9
Total Upper, Middle & Lower Campus	es	4,820,022		110.6
NEWTON CAMPUS		1,751,112		40.2
Total Chestnut Hill & Newton Campus	es	6,571,134		150.8
OUTLYING PROPERTIES Newton:				
258 Beacon St. (Hovey)		178,390	4.1	
292 Hammond St. (Murray)		50,554	1.2	
300 Hammond St. (Connolly)		70,767	1.6	
314 Hammond St. (Haley)		55,710 10,436	1.3 .2	
67 Lee Rd. (Canisius) 55 Lee Rd.		16,032	.2 .37	
00 200 v.a.		381,889		8.77
Boston:		361,009		0.77
210 Chestnut Hill Ave. (Chestnut)		4,833	.1	
2051 Commonwealth (Greycliff)		4,623	.1	
5 South St. (Linden) 9 South St. (Radnor)		2,407 3,164	.1 .1	
15 South St. (Pine)		3,759	.1	
19 South St. (Kirkwood)		9,365	.2	
25 South St. (Phelps)		4,711	.1	
39-41 South St. (South)		7,760	2	
TOTAL BROBERTIES OWNED BY	•	40,622		1.0
TOTAL PROPERTIES OWNED BY BOSTON COLLEGE		6,993,645		160.57
Source: Director of Physical Plant		0,000,010		, 55,67
NOTE TO A COLUMN T				

NOTE: The above statistics do not include rented properties used in University operations.



These maps do not include Weston Observatory, South Street Properties or the temporary rentals — Pine Manor and St. Gabriel's.

These maps do not include Weston Observatory, South Street Properties or the temporary rentals — Pine Manor and St. Gabriel's.

# Buildings Related To Boston College Operation Location and Primary Use

	•	•	D-4-
			Date Constructed
	•		or
Name	Location	Primary Use	Acquired
Alumni Hall	74 Commonwealth Ave.	Administrative	1948
Alumni Stadium	Beacon St.	Sports	1957
Bapst Library	Main Campus	Library	1928
Barat House	Newton Campus	Jesuit Res. & Admin.	1974
Barry Fine Arts Pavilion	885 Centre St.	Academic & Admin.	1974
Bea House <sup>1</sup>	176 Commonwealth Ave.	Jesuit Residence	1965
Botolph House	18 Old Colony Road	Administrative	1967
Brock House	78 College Road	Administrative	1972
Campion Hall	Main Campus	Academic & Admin.	1955
Canisius House <sup>1</sup>	67 Lee Road	Jesuit Residence	1966
Cottage & Garage	885 Centre St.	Residence	1974
Carney Hall	Main Campus	Academic & Admin.	1962
Trinity Chapel (Newton)	885 Centre St.	Chapel	1974
Chestnut Hall	210 Chestnut Hill Ave.	Student Residence	1969
Cheverus Hall	127 Hammond St.	Student Residence	1960
Claver Hall Bourneuf _	40 Tudor Road	Student Residence	1956
	36 College Rd.	Administrative	1974
<del></del>	72 College Rd.	Jesuit Residence	1970 1075 /
Carpelly Faculty Captas	90 College Rd.	Administrative	1975 <sup>-</sup>
Connolly Faculty Center	300 Hammond St.	Academic	1975
Cushing Hall	Main Campus	Academic & Admin.	1960 1974
Cushing House Devlin Hall	885 Centre St.	Student Residence Academic & Admin.	1974
Duchesne East	Main Campus 885 Centre St.	Student Residence	1974
Duchesne West	885 Centre St.	Student Residence	1974
Faber House <sup>1</sup>	102 College Road	Jesuit Residence	1938
Faculty Wing	885 Centre St.	Academic & Admin.	1974
Fenwick Hall	46 Tudor Road	Student Residence	1960
Fitzpatrick Hall	137 Hammond St.	Student Residence	1960
Fulton Hall	Main Campus	Academic & Admin.	1948
Gasson Hall	Main Campus	Academic & Admin.	1913
Gonzaga Hall	149 Hammond St.	Student Residence	1958
Greycliff Hall	2051 Commonwealth Ave.	Student Residence	1969
Haley House	314 Hammond St.	Residence	1969
Hancock House	223 Beacon St.	Residence	1907
Hardey House	885 Centre St.	Student Residence	1974
Higgins Hall <sup>2</sup>	Main Campus	Academic & Admin.*	1966
Hillside A	100 Commonwealth Ave.	Student Residence	1973
Hillside B	100 Commonwealth Ave.	Student Residence	1973
Hillside C (Renamed Ru		Student Res. & Admin.	1973
Hillside D	90 Commonwealth Ave.	Student Residence	1973
Hopkins House	116 College Road	Administrative	1968
Hovey House	258 Beacon St.	Academic	1971
Kenny-Cottle Library	885 Centre St.	Library	1974
Keyes North	885 Centre St.	Student Residence	1974
Keyes South	885 Centre St.	Student Residence	1974
Kirkwood Hall	19 South St.	Student Residence	1969
Kostka Hali	149 Hammond St.	Student Residence	1958
Lawrence House	122 College Rd.	Administrative	1968
<del></del>	55 Lee Rd.	Residence	1978
Linden Hall	5 South St.	Student Residence	1969
Loyola Hall	42 Tudor Rd.	Student Residence	1956
Lyons Hall	Main Campus	Academic & Admin.	1951

McElroy Commons McGuinn Hall	Main Campus Main Campus	Student Services & Admin. Academic & Admin.	1955 1968
McHugh Forum	Lower Campus	Ice Skating rink	1958
Mill St. Cottage	Newton Campus	Residence Student Residence	1974 1971
Modular Apartments Murray House	Lower Campus 292 Hammond St.	Commuter Center	1971
O'Connell Hall	185 Hammond St.	Student Union	1938
Phelps Hall	25 South St.	Student Onion Student Residence	1969
Philomatheia Hall	86 Commonwealth Ave.	Administrative	1909
Pine Hall	15 South St.	Student Residence	1920
Pine Manor <sup>4</sup>	15 50dil1 5t.	Student Residence	
Putnam Center	885 Centre St.	Academic	1974
Gym (Newton)	885 Centre St.	Gymnasium	1974
Radnor Hall	9 South St.	Student Residence	1969
Rahner House	96 College Road	Residence	1952
Recreation Complex	Lower Campus	Sports	1972
Reservoir Apartments	200 St. Thomas More Dr.	Student Residence	1975
Roberts Center	Main Campus	Academic & Admin. & Gym.	1958
Roncalli Hall	182 Hammond St.	Student Residence	1965
Rubenstein Hall	90 Commonwealth Ave.	Student Residence	1973
Service Building	Main Campus	Admin. & Trade Shops	1948
Shaw House	377 Beacon St.	Student Residence	1962
Commander Shea Field		Baseball Diamond	1960
South Hall	39-41 South St.	Student Residence	1969
Southwell Hall	38 Commonwealth Ave.	Administrative	1937
St. Gabriel's <sup>4</sup>	Washington St.	Student Residence	_
St. Mary's Hall <sup>5</sup>	Main Campus	Jesuit Residence	1917
St. Mary's House	885 Centre St.	Academic & Admin.	1974
St. Thomas More Hall	St. Thomas More Drive	Administrative	1955
Stuart House (Law School)	885 Centre St.	Academic & Admin.	1974
Townhouse	60 Tudor Rd.	Student Residence	1971
Welch Hall	200 Hammond St.	Student Residence	1965
Weston Observatory <sup>6</sup>	Weston, Ma.	Research & Admin.	1948
Williams Hall	143 Hammond St.	Student Residence	1965
Xavier Hall	44 Tudor Rd.	Student Residence	1956

<sup>&</sup>lt;sup>1</sup> Rented to Jesuit Community of Boston College.

# Summary of Building Use 1977-78

Building Use	Number of Buildings
Student Residences <sup>1</sup>	31
Administrative <sup>1</sup>	11
Administrative & Academic <sup>2</sup>	18
Jesuit Residences	7
Miscellaneous use <sup>3</sup>	13
TOTAL	80

<sup>&</sup>lt;sup>1</sup> Keyes North & South = 1 Duchesne East & West = 1 Hillside A & B = 1 Hillside C & D = 1 Modulars = 1

<sup>&</sup>lt;sup>2</sup> Academic & Administrative = classrooms and offices.

<sup>&</sup>lt;sup>3</sup> Student Services in McElroy Commons include bookstore, dining halls, mail room, U.S. Post Office.

<sup>&</sup>lt;sup>4</sup> Temporary Rentals for dormitory purposes in 1978-79.

<sup>&</sup>lt;sup>5</sup> Owned by the Jesuit Community of Boston College.

<sup>&</sup>lt;sup>6</sup> Land rented from the New England Province of the Society of Jesus. Building owned by Boston College.

<sup>&</sup>lt;sup>2</sup> Administrative and Academic = offices and classrooms Also includes Weston Observatory.

<sup>&</sup>lt;sup>3</sup> Includes gymnasiums, libraries, student union, etc.

1978 — 1979 Dormitory Statistics

CHESTNUT HILL:		Living Units	Students	Staff	Total
Upper Campus					
Cheverus	127 Hammond St.	68	138	3	141
Claver	40 Tudor Road	40	75	3	78
Fenwick	46 Tudor Road	74	139	4	143
Fitzpatrick	137 Hammond Road	73	141	3	144
Gonzaga	149 Hammond Street	80	157	3	160
Kostka	149 Hammond Street	81	159	3	162
Loyola Roncalli	42 Tudor Road 182 Hammond Street	52 69	101	3 2 3	103
Shaw	377 Beacon Street	8	134 18	1	137 19
Townhouse	60 Tudor Road	51	98	3	101
Welch	200 Hammond Street	72	150	3	153
Williams	142 Hammond Street	72	138	3	141
Xavier	44 Tudor Road	40	<u>78</u> _	_2	80_
		780	1,526	36	1,562
Lawar Campus					
Lower Campus Hillside A	100 Commonwealth Avenue	108	210	2	010
Hillside B	100 Commonwealth Avenue	80	152	3 2	213 154
Hillside C (Rubenstein)		90	174	3	177
Hillside D `	90 Commonwealth Avenue	96	192	ŏ	192
Modulars	St. Thomas More Drive	258	498	9	507
Reservoir	200 St. Thomas More Drive	408	792	9	801
		1,040	2,018	26	2,044
NEWTON CAMPUO		·			. ,
NEWTON CAMPUS: Cushing	99E Contra Street	C4	101	•	404
Duchesne East	885 Centre Street 885 Centre Street	64 64	121 128	3 3	124 131
Duchesne West	885 Centre Street	72	127	2	129
Hardey	885 Centre Street	97	176	3	179
Keyes North	885 Centre Street	74	137	4	141
Keyes South	885 Centre Street	55	105	3	108
OFF CAMPUS:		426	794	18	812
OIT OAIII 03.		120	704		012
South Street					
Chestnut Hall	210 Chestnut Hill Avenue	19	34	1	35
Greycliff Linden	2051 Commonwealth Avenue	29	40	2 1	42
Kirkwood	5 South Street 19 South Street	12 36	19 60	1	20 62
Phelps	25 South Street	12	20	2 2	22
Pine	15 South Street	12	24	1	25
Radnor	9 South Street	12	20	i	21
South	39-41 South Street	30	50	2	52
		162	267	12	279
<b>-</b>					
Temporary Rentals					
Pine Manor	on Ct. Duimbte	41	80	2	82
St. Gabriel's, Washingto	on St., Brighton	98	93	5	98
TOTALS		2,547	4,778	99	4,877

Source: Housing Office

### Classrooms 1977-78

Building	Number of Classrooms	Stations
Barry	5	490
Campion	14	793
Carney	25	1,042
Cushing	11	768
Devlin	2	298
Fulton	14	1,140
Gasson	18	1,037
Higgins	9	603
Kenny-Cottle Lib.	1	125
Lyons	-10	555
McGuinn	17	597
Stuart	9	704
Totals	135	8,152

Source: Director of Space Management

## **Dining Facilities**

Name	Location	Capacity
Eagle's Nest Snack Bar	McElroy Commons	500
Faculty Dining Room	McElroy Commons	175
Kirkwood Cafeteria	Kirkwood Hall	125
Lyons Cafeteria	Lyons Hall	550
McElroy Dining Hall	McElroy Commons	1,000
Newton Campus Cafeteria	Stuart House	300
Newton Campus Snack Bar	Stuart House	200
Snake 'n' Apple	Lower Campus	90
Trustees' Room	McElroy Commons	40
Total Capacity		2,980


Source: Dining Department

# Offices 1977-78

Chestnut Hill:				Newton Campus:	
Building	No. of Offices	Building	No. of Offices	Building	No. of Offices
Alumni Hall	8	Lawrence House	10	Barat House	9
Bapst Library	8	36 College Rd.	9	Barry Fine Arts Pav.	25
Botolph House	10	Lyons Hall	75	Law Faculty Wing	21
Brock House	7	McElroy Commons	32	Kenny-Cottle Library	8
Campion Hall	56	McGuinn Hall	184	Stuart House	61
Carney Hall	222	Philomatheia Hall	12	St. Mary's House	5
Cushing Hall	55	Roberts Center	24	Subtotal	100
Devlin Hall	40	Rubenstein Hall	12		129
Fulton Hall	70	Service Building	17	Weston Observatory	' <sup>*</sup> 17
Gasson Hall	36	Southwell Hall	26		
Higgins Hall	53	St. Thomas More Hall	65	Total Offices	1,203
Hovey House	8	Subtotal	1,057	-	
Hopkins House	11	Gubiolai	1,007		
90 College Rd.	7				

<sup>\*</sup>In addition to 17 offices, Weston Observatory houses 12 laboratories.

Source: Director of Space Management



### Highlights of Financial Operations For The Five Years Ended June 30, 1978 (Dollars in Millions)

	1974	1975	1976	1977	1978
Revenues:					
Tuition and Fees	\$27.4	\$30.2	\$33.2	\$36.1	\$39.6
Contracts and Grants	7.1	7.6	8.7	9.4	9.5
Organized Activities	1.2	1.3	2.1	1.5	1.8
Gifts, Investments and Other	1.7	2.1	2.1	2.4	2.6
Auxiliary Enterprises	5.7	7.8	8.7	9.6	10.7
Total Revenue	\$43.1	\$49.0	\$54.8	\$59.0	\$64.2
Expenditures and Transfers:*					
Instruction	\$15.9	\$17.8	\$19.2	\$22.2	\$23.4
Libraries	1.3	1.4	1.6	2.1	2.3
Sponsored Research	2.2	2.3	2.5	3.2	3.1
Student Services	1.7	1.9	2.2	2.6	2.7
Organized Activities	2.1	2.4	2.8	3.0	3.3
Plant Maintenance	2.4	2.9	3.9	4.1	4.8
General Administration	3.6	4.3	5.2	5.5	5.9
Student Aid	4.0	3.9	5.1	5.0	5.4
Auxiliary Enterprises	6.5	8.3	8.9	10.7	11.4
Other Transfers (Net)	3.2	3.5	3.1	.4	1.8
Total Expenditures and Transfers	\$42.9	\$48.7	\$54.5	\$58.8	\$64.1

<sup>\*</sup> Beginning with the fiscal year 1977, a facilities use charge consisting of depreciation and interest on long-term debt was allocated to functional expenditures on the basis of building usage.

Source: Office of the Controller

Tuition and Fees For The Seven Years Ended June 30, 1979

	···- <del></del>		7			<del></del>	<del>                                     </del>
	1979	1978	1977	1976	1975	1974	1973
Undergraduate Schools	<del></del>						
Arts & Sciences, Education, Management, Nursing Evening College (per course) Summer Session (per credit	\$3,645 230	\$3,420 220	\$3,175 210	\$2,950 200	\$2,800 190	\$2,650 180	\$2,600 180
hour)	80	75	75	70	70	70	70
Graduate Schools							,
Law School Social Work Arts & Sciences (per credit	3,810 3,645	3,500 3,380	3,200 3,125	2,950 2,900	2,750 · 2,750	2,550 2,600	2,450 2,500
hour) Management (per credit hour)	113 113	105 100	100 86	95 80	90 75	85 70	75 60
Room Charge Per Student							
Upper Campus, South Street Modulars Hillside — 3 bedroom Hillside — 2 bedroom Reservoir Newton Kilsyth Cleveland Circle Pine Manor St. Gabriel	950 1,150 1,150 1,200 1,200 950 — — 950 950	850 1,050 1,050 1,100 1,100 850 —	775 950 975 1,025 1,025 775 — 775	750 900 950 1,000 1,000 750 850 750	750 850 950 1,000 — — 850 750 —	650 750 800 850 — 650 650 —	650 750 —————————————————————————————————
Board Per Student	875	825	750	700	650	600	600
Representative Fees							
Laboratory (Science) Undergraduate Government Graduate Student Association Health Recreation	100 24 5 70 32	100 24 5 70 32	100 24 5 70 32	100 20 5 60 25	100 20 5 60 25	100 20 5 60 25	100 20 5 130 25

Source: Office of the Controller

Boston College Tuition Restated in 1967 Dollars

	Consumer	Tuition in	Tuition in
Fiscal	Price	Absolute	1967
Year	Index*	Dollars	Dollars
1967	98.6	\$1,400	\$1,420
1968	101.9	1,600	1,570
1969	107.0	1,600	1,495
1970	113.1	2,000	1,768
1971	119.0	2,240	1,882
1972	123.3	2,500	2,028
1973	128.2	2,600	2,028
1974	139.7	2,650	1,897
1975	155.2	2,800	1,804
1976	166.2	2,950	1,775
1977	175.8	3,175	1,806
1978	187.6	3,420	1,823
1979	201.0**	3,645	1,813

<sup>\*</sup>Fiscal Year Average \*\*Estimate

Source: Office of the Controller

# **Contracts and Grants** Source and Application of Funding (thousands of dollars)


	1973-74	1974-75	1975-76	1976-77	1977-78
SOURCE			:		
Federal Gov't.	\$6,087	\$6,413	\$7,524	\$7,997	\$8,409
State Gov't.	252	418	366	379	432
Local Gov't.	147	137	134	199	127
Non-Gov't.	596	682	657	837	555
TOTALS	7,082	7,650	8,681	9,412	9,523
APPLICATION Sponsored Research	2,885	3,409	3,355	4,113	4,052
Other Sponsored Programs	2,265	2,483	2,379	2,221	2,287
Student Aid	1,932	1,758	2,947	3,078	3,184
TOTALS	\$7,082	\$7,650	\$8,681	\$9,412	\$9,523

Source: Office of the Controller

# Summary of Contract and Grant Awards July 1, 1977 — June 30, 1978

	No. of Award	s	Award Total
Biology	4		\$167 <u>,</u> 800
Chemistry	11		434,600
Economics	5		97,800
School of Education Special Education Lab of Statistical and Policy Research	3 5 4	192,600 725,300 165,200	1,083,100
Geology Weston Observatory NECEP	1 10 7	38,900 1,408,000 159,700	1,606,600
History	2		39,700
Laboratory of Psychosocial Studies	1		9,000
Law School	4		247,400
Math Institute	2		26,70
School of Nursing	6		822,600
Philosophy	2		. 101,200
Physics	8		310,80
Psychology	3		190,70
School of Social Work	10		486,50
SWRRI	3		79,50
Sociology	4		24,000
Space Data Analysis Laboratory	6		1,031,70
Miscellaneous	6		212,00
	107		\$6,911,70

Source: Office of Research Administration



September 1976 — Bapst interior.

Boston	Coll	ege	L	ik	rc	a	r	ie	S	
								٠.		

Bapst Library	.Main Library, Middle Campus
Audiovisual Services	
Geophysics Library	
	Weston, Ma.
Law Library	Kenny-Cottle Library
•	Newton Campus
Resource Center	Kenny-Cottle Library
(Undergraduate)	Newton Campus
School of Management Library	Fulton Hall, 2nd Floor
School of Nursing Library	Cushing Hall, 4th Floor
School of Social Work Library	
Science Library	

# **Expenditures for Books**

Library	1974-75	1975-76	1976-77	1977-78
Bapst	\$315,246	\$350,150	\$371,927	\$344,521
Law	85,000	92,704	108,801	112,084
Management	28,850	29,757	30,710	44,324
Nursing	19,900	19,500	25,090	24,380
Science	58,000	68,080	81,010	104,144
Social Work	5,500	6,300	7,650	10,142
TOTALS	\$512,496	\$566,491	\$625,188	\$639,595

Holdings	by Individual	Libraries
	1978	
		Periodica

	1978		
Library	Volumes	Periodical Subscriptions	Microform Units
Bapst	640,555	2,219	405,635
Law	122,179	710	75,391
School of Mgmt.	60,456	7 <del>9</del> 8	13,776
School of Nursing	31,420	601	2,776
Science	55,787	540	9,345
Weston	10,847	45	63
Social Work	20,861	280	118
Resource Center	29,500	0	0
TOTALS	971,605	5,193	507,104

# Volume Acquisitions (all libraries)

		-
	Year	Number
	1969-70	. 34,206
	1970-71	36,262
	1971-72	34,758
	1972-73	40,835
	1973-74	29,945
	1974-75	25,770
i	1975-76	31,091
	1976-77	29,095
	1977-78	26,095
		•

Source: University Librarian

### **Circulation Statistics**

			Inter-		
Year	Student	Faculty	library Ioans	Reserve	Total
1971-72	132,368	14,307	1,520	17,848	166,043
1972-73	141,230	10,199	951	19,688	172,068
1973-74	171,321	11,052	2,451	38,137	222,961
1974-75	114,688	10,030	2,576	36,976	164,270
1975-76	113,395	11,577	2,887	96,906	224,765
1976-77	108,364	11,453	3,646	98,118	221,581
1977-78	78,609	12,406	3,420	113,107	207,542

Source: University Librarian

### Audiovisual Services Statistics 1977-1978

Equipment Utilization* TV Studio Productions** Film Rental Requests	5,616 1,654 600
Equipment Purchases	\$10,215

<sup>\*</sup>This represents the number of times audio-visual equipment was borrowed.

Source: University Librarian

<sup>\*\*</sup>This represents the number of times the studio was used for productions throughout the year.

# Boston College Libraries Special Collections

Many rare and valuable materials are included in Special Collections, ranging from medieval manuscripts to modern limited editions, fine bindings, autographed copies, and letters of established authors. Because of their scarcity, value, or fragile nature, access is limited. Below are brief notes on some of the more outstanding collections. Contact Special Collections Librarian for further information.

### FRANCIS THOMPSON COLLECTION

This, the most complete collection of Thompsoniana in existence, includes first and rare editions, manuscripts, notebooks, letters, and other material relating to the poet, his times, and his work.

### MEYNELL COLLECTION

The most extensive collection in the Western Hemisphere of the works of Wilfrid and Alice Meynell and three of their children — Everard, Viola, and Sir Francis — providing a well-rounded view of this remarkable family of poets, biographers, novelists, essayists, editors and publishers.

### PATMORE COLLECTION

Coventry Patmore, poet, essayist, critic, contemporary and close friend of Francis Thompson, is represented here by numerous first editions, manuscripts, articles, book reviews and letters. Among the correspondents are Arnold, Browning, Carlyle, Emerson, Hawthorne, Rossetti, Tennyson and Thackeray.

### SPECIAL IRISH COLLECTION

Nearly every aspect of Irish history and literature is covered in this collection. Of special interest are the many papers of Patrick Andrew Collins, president of the Irish Land League, and letters of Jeremiah O'Donovan Rossa, poet, editor and leader of the Fenian and related organizations. Included also is a facsimile, in color, of the famous *Book of Kells*, and complete editions of Malton's *Views of Dublin*, 1792-1799; *The Ordinance Surveys*, *The Irish Bulletin*, and the *Acta Sanctorum Hiberniae*.

### **JESUITANA**

A collection of early and rare works by and about Jesuits. It includes *Lettere e Relazione Orientale*, a series of annual letters from Jesuit missionaries in Indo-China, Tibet, Japan, etc., published in Italy between 1590 and 1661. Most treasured is an original letter of St. Francis Xavier to John III, King of Portugal, dated January 31, 1552.

### MERTON COLLECTION

The original typescript and galleys of *The Seven Storey Mountain* are gifts of the author, along with galleys of *The Waters of Siloe*, and his own copy of *The Poetry and Prose of William Blake*. There is an autographed copy of each book published by Merton, and numerous periodicals containing the first printing of poems and essays, many of them uncollected.

#### WILLIAMS COLLECTION

Approximately 10,000 books and pamphlets are contained in this collection, which provides valuable source material on the ethnology, social and natural history of the West Indies, with special emphasis on Jamaica. Some unusual items of Africana and Judaica are also included.

### MORRISSEY COLLECTION OF JAPANESE PRINTS

Of particular value to those interested in the history of Japanese art, this collection contains over 100 prints, paintings and reproductions, Japanese artifacts, and several books. Especially noteworthy are landscape designs of Hiroshige (1797-1858) and Hokusai (1760-1849).

### THE BOSTON COLLEGE GUILD OF ST. LUKE OF BOSTON HEALTH ETHICS COLLECTION

Initiated in 1974, this contains books, pamphlets, periodicals, reprints and tapes which concern the ethics of medicine and health care.

### RITA P. KELLEHER COLLECTION

In recognition of her twenty-five years of service to the School of Nursing, including twenty years as Dean, this collection contains archival, historical, research, and other significant materials in nursing.

### **Boston College Libraries** Computer Searches

The following data bases are available to the Boston College Community for customized computer searching of the literature in the science and social studies areas. The computer search is an alternative to manual literature search. It is recommended when a literature search involves several concepts or groups of concepts, or when limiting factors are introduced. Request forms and further information is available from the reference staff in each library.

## SOCIAL SCIENCES AND HUMANITIES

ASI (American Statistics Index) America: History and Life Art Bibliographies Modern CIS (Congressional Information Service) CRECORD (Congressional Record Index) Child Abuse and Neglect ERIC ( (RIE, CIJE, ĂIM/ARM, ECEA) Historical Abstracts Language and Language Behavior Abstracts PAIS (Public Affairs Information Service) Psychological Abstracts SOCIAL SCISEARCH (Social Sciences Citation Index) Sociological Abstracts

### **BUSINESS, ECONOMICS**

CIN (Chemical Industry Notes) Federal Index INFORM (Abstracted Business Information) MANAGEMENT PREDICASTS (Bibliographic) (Market Abstracts, F & S Index, Domestic and International Statistics, EIS Plants) PREDICASTS (Computational)

### **BIOMEDICINE**

MEDLINE (AVLINE, CANCERLINE, CANCERPROJ, CATLINE, CHEMLINE, CLINPROT, EPILEPSY, MEDLINE and BACKFILES, TOXLINE) PNI (Pharmaceutical News Index)

#### **SCIENCES**

AGRICOLA (Bibliography of Agriculture) ASFA (Aquatic Sciences & Fisheries Abstracts) **BIOSIS** (Biological Abstracts) CAB (Commonwealth Agricultural Bureau) CA Condensates (Chemical Abstracts) CA Patent Concordance

CHEMNAME

CRIS (Current Research Information Service — USDA)

GEOREF (Bibliography and Index of Geology) INSPEC — PHYSICS (Physics Abstracts)

MGA (Meteorological and Geoastrophysical Abstracts)

Oceanic Abstracts

Pollution Abstracts

SCISEARCH (Science Citation Index)

SPIN (Searchable Physics Information Notices)

## **TECHNOLOGY, ENGINEERING**

APTIC (Air Pollution Technical Information Center) COMPENDEX (Engineering Index) ENERGYLINE (Energy Information Abstracts) **ENVIROBIB** (Environmental Periodicals Bibliography) ENVIROLINE (Environment Abstracts)

Food Science and Technology Abstracts INSPEC - ELEC/COMP (Electrical and

Electronics Abstracts, Computer and Control Abstracts)

ISMEC (Mechanical Engineering)

METADEX (Metals Abstracts, Alloys Index) PAPERCHEM (Institute of Paper Chemistry) World Aluminum Abstracts

### MULTIDISCIPLINARY

CDI (Comprehensive Dissertation Index) Foundation Directory Foundation Grants Index **GRANTS** INFORMATION BANK (N.Y. Times) LISA (Library and Information Science Abstracts) NTIS (National Technical Information Service) SSIE (Smithsonian Science Information)

### **Special Library Services**

### **INTERLIBRARY LOAN**

Interlibrary loan is a service offered to graduate students, faculty and administrators to obtain research materials not available in the Boston College libraries. Request forms and further information is available from the reference staff in each library.

### **BOSTON LIBRARY CONSORTIUM**

The library is a member of the Boston Library Consortium, a group of area libraries which includes Brandeis, Boston University, Tufts, Wellesley, Northeastern, MIT, Massachusetts State Library, Boston Public Library, and University of Massachusetts. Faculty and graduate students may apply for a Consortium borrowers card at the reference department in Bapst. The Consortium maintains a central office at the Boston Public Library, publishes a newsletter, and maintains the following committees: Directors, Acquisitions, Serials, Readers Services, and Cataloging. Further information may be found in the User Guide and the Consortium Handbook, available in all libraries.

The property and the state of t

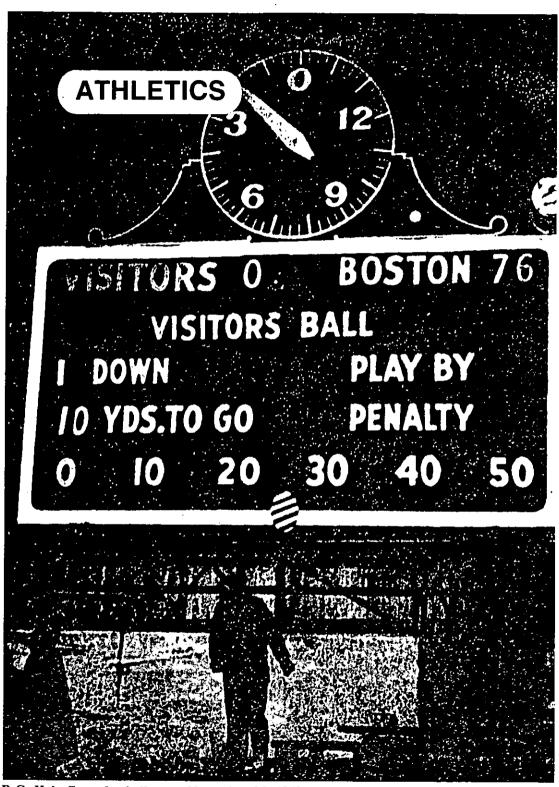
### **UNITED STATES GOVERNMENT DOCUMENTS**

The Boston College Libraries have been a partial federal depository since 1963 and therefore automatically receive United States government publications in specified subject areas. Many of these materials are listed in either the Union Card Catalog located in Bapst Library, or in the annual *Boston College Libraries Periodical List*. A complete record of holdings is kept in the Serials Office in Bapst Library. U.S. government materials not owned by the Boston College Libraries may be found at the Boston Public Library.

Inquiries related to the retrieval and use of these documents should be directed to librarians in the Reference Departments.

#### **NEW ENGLAND LIBRARY INFORMATION NETWORK**

Through membership in the New England Library Information Network (NELINET), there is on-line access to publishing, cataloging, and inter-library loan location information from the data bank of the Ohio College Library Center (OCLC), which contains over one million records from the Library of Congress and more than 500 contributing institutions. Other special subject data bases may be accessed through referral service by the reference librarians.



B.C.-Holy Cross football game November 26, 1949.

. ,

### Sports at Boston College

### Men's Varsity

Football Ice Hockey Basketball

Baseball

Track Soccer

Lacrosse

Golf

Tennis Wrestling

Skiing

Sailing

Swimming

### Men's Intramurals

Touch Football

**Tennis Doubles** 

**Tennis Singles** 

Racquetball Doubles

Racquetball Singles

Handball

Ice Hockey

Volleyball

Cross Country

Basketball Squash

Water Basketball

Track

Swimming

### Women's Varsity

Volleyball Basketball

Field Hockey Swimming

Tennis

**Fencing** 

Golf

Track

Sailing Skiing

Women's Intramurals

Tennis Singles

Tennis Doubles

Basketball

Racquetball Doubles

Racquetball Singles Table Tennis

Squash Doubles

Squash Singles

Volleybali

### **Coed Intramurals**

Volleyball

Swimming

Track

Softball

Racquetball Doubles

Squash Doubles

Tennis Doubles

### Lessons

**Tennis** 

Fencing

Figure Skating

**Gymnastics** 

Modern Dance

Exercise

Golf Squash

Swimming

# Clubs

Men's Water Polo Women's Water Polo

Women's Ice Hockey

Women's Lacrosse Women's Soccer

### **Unstructured Recreation**

Badminton

Handball

Baseball

Jogging

Basketball

Lacrosse

Dance Divina

Racquetball Soccer

Softball

Physical Exercise

Figure Skating

Squash Swimming

Football Golf

Tennis

**Gymnastics** 

Volleyball

Weightlifting

# **Varsity Sports Records**

	1973-1974	1974-1975	1975-1976	1976-1977	1977-78
Men's Records	W-L-T*	W-L-T	W-L-T	W-L-T	W-L-T
Football	7-4	8-3	7-4	8-3	6-5
Basketball	11-14	21-9	9-17	8-18	15-11
Ice Hockey	22-7-1	16-12	15-13-1	18-11-2	24-10
Wrestling	2-6	8-8	5-5	3-7	5-5
Soccer	3-9-1	6-8-1	4-11-1	6-7-1	6-9-1
Lacrosse	10-1	8-2	7-4	7-4	2-9
Tennis	17-1	4-1	10-5	11-1	11-1
Baseball	17-9-1	13-12	10-13	14-8	14-10-1
Swimming	4-6	8-0	11-0	4-6	7-4
Golf	8-6	7-7	10-4	5-7	7-7
Women's Records		•			
Basketball	4-6	9-2	7-5	7-6	4-10
Field Hockey	2-2	4-0	7-1	6-3-1	7-3-2
Swimming	8-3	6-2	11-0	12-0	10-0
Tennis	3-3	4-2	11-2	5-1	7-2
Volleyball	0-8	2-8	6-5	7-5	12-7
Lacrosse	!				5-3

### Football Schedules

	1978	
Sept. 16	Air Force	6:00 p.m. E.D.T.
Sept. 23	Texas A&M	6:00 p.m. E.D.T.
Sept. 30	Navy	6:00 p.m. E.D.T.
Oct. 7	Pittsburgh	1:30 p.m. E.D.T.
Oct. 14	at Tulane	7:30 p.m. C.D.T.
Nov. 4	at Villanova	1:30 p.m. E.S.T.
Nov. 11	at Army	1:30 p.m. E.S.T.
Nov. 18	Syracuse	1:30 p.m. E.S.T.
Nov. 25	at Massachusetts	1:00 p.m. E.S.T.
Dec. 2	Holy Cross	1:30 p.m. E.S.T.
Dec. 10	Temple at Japan	2:00 p.m. J.S.T.

1979			1980	1981	
Sept. 15 Sept. 22 Sept. 29 Oct. 6 Oct. 13 Oct. 20 Oct. 27 Nov. 3 Nov. 17 Nov. 24 Dec. 1	Tennessee Villanova at Stanford at Pittsburgh West Virginia at Miami at Army Tulane at Syracuse Massachusetts at Holy Cross	Sept. 13 Sept. 20 Sept. 27 Oct. 4 Oct. 18 Oct. 25 Nov. 1 Nov. 15 Nov. 22 Nov. 29	at Pittsburgh Stanford at Villanova at Navy at Florida State Army at Air Force Syracuse at Mass Holy Cross	Sept. 26 Oct. 3 Oct. 10 Oct. 17 Oct. 24 Oct. 31 Nov. 7 Nov. 14 Nov. 21 Nov. 28	at North Carolina West Virginia at Penn State Navy at Army Pittsburgh Villanova at Syracuse Massachusetts at Holy Cross

				_ <del></del>	. <u> </u>	
	1978-79 Varsity Hockey Schedule					
		November	20	Saturday	at Boston University	
21	Tuesday	St. Anselm's			(TV-2 pm)	
27	Monday	at Brown	24	Wednesday	Yale ' '	
		December	25	Thursday	at Providence	
1	Friday	at Vermont	28	Sunday	St. Lawrence	
5	Tuesday	Northeastern		•		
8	Friday	Providence	1		bruary	
11	Monday	Lowell	1 5	Thursday	Dartmouth	
16	Saturday	at New Hampshire	5	Monday	at Beanpot Tourna-	
22	Friday	Notre Dame			ment	
30	Saturday	at Dartmouth Tourna-			(BC vs. Northeastern,	
		ment	0	ring and a constant	BU vs. Harvard)	
31	Sunday	(BC, Bowdoin,	9	Friday	at Army	
	Canaay		12	Monday	at Beanpot Finals	
		Clarkson, Dartmouth)	17	Saturday	Clarkson	
l _		January			(TV-2 pm)	
2	Tuesday	New Hampshire	20	Tuesday	Bowdoin	
5	Friday	at Air Force	23	Friday	at Colgate	
6	Saturday	at Air Force	24	Saturday	at R.P.I.	
9	Tuesday	Harvard	27	Tuesday	Boston University	
13	Saturday	Cornell			/larch	
16	Tuesday	at Dartmouth	2	Friday	at Princeton	

1978-79 Basketball Schedule				
Monday	November 27	Stonehill		
Thursday	November 30	Bentley		
Sunday	December 3	at LeMoyne		
Sunday	December 10	New Hampshire		
Tuesday	December 12	Vermont		
Saturday	December 16	at Boston Garden (BC vs. Harvard,		
1		Holy Cross vs. Cincinnati)		
Thursday	December 21	at St. Mary's (CA)		
Saturday	December 23	at U.C.L.A.		
Tuesday-Sat.	December 26-30	at Rainbow Classic		
		(Arizona State, BC, Fordham,		
		Harvard, Hawaii, Purdue,		
		Tennessee, Utah)		
Saturday	January 6	Northeastern		
Wednesday	January 10	at Rhode Island		
Friday	January 12	Baltimore		
Monday	January 15	St. Anselm's		
Wednesday	January 17	Connecticut		
Saturday	January 20	Holy Cross		
Tuesday	January 23	Villanova		
Friday-Sat.	January 26-27	at Colonial Classic		
		(BC, Connecticut, Holy Cross,		
		Massachusetts)		
Wednesday	January 31	Providence		
•		Fordham		
,		at St. John's		
		at Holy Cross		
		Dartmouth		
		Merrimack		
	February 17	at Georgetown		
		Boston University		
Saturday	February 24	at Fairfield		
Saturday Tuesday Saturday Tuesday Thursday Saturday Wednesday Saturday	February 3 February 6 February 10 Februay 13 February 15	Fordham at St. John's at Holy Cross Dartmouth Merrimack at Georgetown Boston University		

### Community Use Of Boston College Recreational Facilities

### **Roberts Center**

CYO and Parochial League basketball tournaments
State high school cheerleading championships
Concerts and lectures sponsored by Boston College student groups
Locker room facilities for schoolboy football teams

**連続者が登録しておからないがた。ここ** 

### **Jack Ryder Track**

"Home" facility for St. Sebastian track team Practice track used almost daily by Boston State College "Home" facility for the Greater Boston Track Club

Open for general public use when specially authorized, at times not conflicting with Boston College team practices.

### Commander Shea Field

Eastern Massachusetts school boy baseball championships.

Open for university use at any time not conflicting with Boston College team practices.


### McHugh Forum

CYO League hockey games
"Home" facility for Boston College High, Catholic Memorial and Don
Bosco hockey teams
Greater Boston Bantam League games
Site of 1974 New England PeeWee championships
Chestnut Hill Figure Skating Club meets twice weekly
CYO Color Guard annual competition
Site of a weekend-long antique show and flea market run by local
group each fall

Open ice time daily from 12:00 to 6:00 a.m. General ice skating five nights per week. Open to students. Season memberships available at \$30 per person, \$75 per family, \$25 per family with a 50c fee for each use, or a straight fee collected from those not holding a membership.

### Alumni Stadium

Boston College High School Memorial Thanksgiving game Eastern Massachusetts Schoolboy Superbowl CYO Drum and Bugle Corps annual competition Open for university use at any time not conflicting with Boston College team practices.



May 1974 — sign at Comm. Ave. entrance.

### Types of Degrees Conferred at Boston College

Bachelor of Arts (A.B.)
Bachelor of Science (B.S.)
Master of Arts (A.M.)
Master of Arts in Teaching (M.A.T.)
Master of Business Administration (M.B.A.)
Master of Education (M.Ed.)
Master of Science (M.S.)
Master of Science in Teaching (M.S.T.)
Master of Social Planning (M.S.P.)
Master of Social Work (M.S.W.)
Master of Theology (Th.M.)
Certificate of Advanced Educational Specialization (C.A.E.S.)
Doctor of Philosophy (Ph.D.)
Doctor of Education (D.Ed.)

Source: Boston College Bulletin

### Accreditation and Memberships of the University

### **ACCREDITING AGENCIES**

American Assembly of Collegiate Schools of Business
American Bar Association
American Chemical Society
Association of American Law Schools
Board of Regents of the University of New York
Council on Social Work Education
National Association of State Directors of Teacher Education
Interstate Certification Compact
National Council of Accreditation of Teacher Education
National League of Nursing
New England Association of Schools and Colleges

### **ASSOCIATION MEMBERSHIPS\***

American Association of Colleges of Nursing
American Association of Colleges
for Teacher Education
American Association of Comparative Law
American Association for Higher Education
American Association of University Women
American Council on Education
American Public Welfare Association
Association of American Colleges
Association of Collegiate Schools of Planning
Association of Jesuit Colleges and Universities
Association of Urban Universities
Boston Library Consortium
Boston Theological Institute

International Association of Universities
International Association of Catholic Universities
National Association of College and
University Business Officers
National Association of Social Workers
National Catholic Education Association
National Conference of Catholic Charities
National Conference on Social Welfare
National League for Nursing
North American Association of Summer Sessions
Phi Beta Kappa\*\*
Order of the Coif\*\*

Conference of Deans of Schools of Social Work

College Entrance Examination Board

Council of Graduate Schools

<sup>\*</sup> The above listing is meant only to be representative of the major types of memberships to which the University belongs.

<sup>\*\*</sup> A complete listing of honor societies to which the University belongs may be found in the University Student Guide.

### Founder of Boston College

Rev. John McElroy, S.J. Pastor, Immaculate Conception Parish, Boston 1861-1863

### **Presidents of Boston College**

1.	John Bapst, S.J.	1863-1869	13.	Thomas I. Gasson, S.J.	1907-1914
2.	Robert W. Brady, S.J.	1869-1870	14,	Charles W. Lyons, S.J.	1914-1919
3.	Robert Fulton, S.J.	1870-1880	15.	William Devlin, S.J.	1919-1925
4.	Jeremiah O'Conner, S.J.	1880-1884	16.	James H. Dolan, S.J.	1925-1932
5.	Edward V. Boursaud, S.J.	1884-1887	17.	Louis J. Gallagher, S.J.	1932-1937
6.	Thomas H. Stack, S.J.	1887	18.	William J. McGarry, S.J.	1937-1939
7.	Nichotas Russo, S.J.	1887-1888	19.	William J. Murphy, S.J.	1939-1945
8.	Robert Fulton, S.J.	1888-1891	20.	William L. Keleher, S.J.	1945-1951
9.	Edward I. Devitt, S.J.	1891-1894	21.	Joseph R. N. Maxwell, S.J.	1951-1957
10.	Timothy Brosnahan, S.J.	1894-1898	22.	Michael P. Walsh, S.J.	1957-1968
11.	W. G. Read Mullan, S.J.	1898-1903	23.	W. Seavey Joyce, S.J.	1968-1972
12.	William F. Gannon, S.J.	1903-1907	24.	J. Donald Monan, S.J.	1972-

### Honorary Degrees Awarded by Boston College 1952-1977

#### 1952

Gregory Peter XV Cardinal Agagianian, LL.D. (January 14, 1952)
James B. Connolly, Litt.D.
James M. O'Neill, LL.D.
Most Rev. Thomas F. Markham, LL.D.\*
Rt. Rev. Thomas J. Riley, LL.D.

James J. Ronan, LL.D.

#### 1953

Dorothy L. Book, LL.D.
Most Rev. James L. Connolly, LL.D.
Clifford J. Laube, LL.D.
Francis J. O'Halloran, A.M.
Most Rev. Leonard J. Raymond, LL.D.\*
Alex Ross, A.M.

John C. H. Wu, LL.D.

#### 1954

Edward H. Chamberlin, LL.D.
John J. Hearne, LL.D.\*
James W. Manary, Sc.D.
Thomas A. Printon, LL.D.
Ven. Bro. William Sheehan, C.F.X., LL.D.
Most Rev. Christopher J. Weldon, LL.D.
Louis de Wohl, Litt.D.
William J. O'Keefe, LL.D. (November 21, 1954)

#### 1955

Fred J. Driscoll, LL.D.
Christian A. Herter, LL.D.
Edward A. Hogan, Jr., LL.D.\*
Rear Adm. Bartholomew W. Hogan, Sc.D.
John B. Hynes, LL.D.
His Beatitude Maximos IV, LL.D. (August 23, 1955)
Valerian Cardinal Gracias, LL.D.
Russel Kirk, Litt.D.
Edward A. Sullivan, LL.D.

### 1956

Bartholomew A. Brickley, LL.D.
Peter J. W. Debye, Sc.D.
Most Rev. Frederick A. Donaghy, LL.D.
John F. Kennedy, LL.D. \*
John W. King, LL.D.
Charles Munch, D.Mus.
Edward F. Williams, LL.D.

#### 1957

Wallace E. Carroll, LL.D.
Arthur J. Kelly, LL.D.
Augustus C. Long, LL.D. \*
Adrian O'Keeffe, LL.D.
Very Rev. Msgr. Patrick W. Skehan, LL.D.
Nils Y. Wessell, LL.D.

<sup>\*</sup> Commencement Speaker

#### 1958

Most Rev. Amleto G. Cicognani, LL.D. (April 21, 1958)
Carl J. Gilbert, LL.D.
Paul Horgan, Litt.D.
Barnaby C. Keeney, LL.D.\*
Henry M. Leen, LL.D.
Jacques Maritain, LL.D.
Raissa Maritain, LL.D.
Harold Marston Morse, D.Sc.
Rev. John B. Sheerin, C.S.P., LL.D.
Francis Cardinal Spellman, LL.D.

#### 1959

(December 8, 1958)

His Excellency Sean T. O'Kelly, LL.D. (March 22, 1959)
Ernest Henderson, LL.D.
Rev. John LaFarge, S.J., LL.D.
Henry Cabot Lodge, LL.D.
George Meany, LL.D.
Carlos P. Romulo, LL.D.\*
Helen C. White, Litt.D.

#### 1960

Marian Anderson, D.Mus.
J. Peter Grace, LL.D.
Caryl P. Haskins, LL.D.
Robert F. Kennedy, LL.D.
Charles Malik, LL.D.\*
Most. Rev. Russell J. McVinney, LL.D.
Samuel Eliot Morison, LL.D.
Rt. Rev. Matthew P. Stapleton, LL.D.
Rev. Henry M. Brock, S.J., D.Sc. (October 12, 1960)

#### 1961

Allen W. Dulles, LL.D.
Anthony Julian, LL.D.
Robert D. Murphy, LL.D.\*
Louis R. Perini, LL.D.
Abraham Ribicoff, LL.D.
Rt. Rev. Robert J. Sennott, LL.D.
Edward Teller, LL.D.

### 1962

Detlev W. Bronk, D.Sc.\*
Ralph J. Bunche, LL.D.
Christopher J. Duncan, LL.D.
Sir Alec Guinness, D.F.A.
Rt. Rev. Francis J. Lally, Litt.D.
Ralph Lowell, LL.D.
Phyllis McGinley, Litt.D.
Perry G. Miller, Litt.D.

### 1963

Augustin Cardinal Bea, S.J., J.U.D. (March 26, 1963)
Rev. Edward B. Bunn, S.J., LL.D. (April 20, 1963)

Rev. Edward B. Bunn, S.J., LL.D. (April 20, 1963) Lady Barbara Ward Jackson, Litt.D. (April 20, 1963)

Source: Secretary of the University

Nathan Marsh Pusey, L.H.D. (April 20, 1963) Bruce Catton, Litt.D.
Anthony Joseph Celebrezze, LL.D.\*
Arthur Joseph Goldberg, LL.D.
John Jay McCloy, LL.D.
James Barrett Reston, LL.D.
Rt. Rev. John Joseph Ryan, L.H.D.
Jose Luis Sert, Litt.D.
Joseph Leo Sweeney, LL.D.
Robert Clifton Weaver, LL.D.
James Edwin Webb, D.Sc.

### 1964

John Coleman Bennett, LL.D.
Henri Maurice Peyre, LL.D.
Most Rev. Ernest John Primeau, LL.D.
Sidney R. Rabb, L.H.D.
Paul Anthony Samuelson, LL.D.
Rev. Joseph L. Shea, S.J., LL.D.
Robert Sargent Shriver, Jr., LL.D.\*
Mary Sullivan Stanton, LL.D.

#### 1965

John P. Birmingham, LL.D.
Robert McAfee Brown, LL.D.
J. N. Douglas Bush, Litt.D.
Victor L. Butterfield, L.H.D.
John T. Connor, LL.D.
Edith Green, LL.D.
Rev. John Courtney Murray, S.J., L.H.D.\*
Rt. Rev. Lawrence J. Riley, LL.D.
Alan T. Waterman, D.Sc.

Most Rev. John W. Comber, M.M., L.H.D.

Edward F. Gilday, L.H.D.

#### 1966

Edward M. Kennedy, LL.D.
Francis Keppel, LL.D.\*
Mother Eleanor M. O'Byrne, R.S.C.J., LL.D.
Stephen P. Mugar, LL.D.
Abram L. Sachar, L.H.D.
Rene Wellek, Litt.D.
George Wells Beadle, D.Sc. (November 12, 1966)
William Bosworth Castle, M.D., L.H.D. (November 12, 1966)
Donald Frederick Hornig, LL.D. (November 12, 1966)
James Alfred Van Allen, D.Sc. (November 12, 1966)

### 1967

Sarah Caldwell, Litt.D.
Richard Palmer Chapman, LL.D.
Very Rev. John Francis Fitzgerald, C.S.P., L.H.D.
John Kenneth Galbraith, LL.D.
John William Gardner, LL.D.\*
Everett Cherrington Hughes, LL.D.
John Anthony Volpe, LL.D.

<sup>\*</sup> Commencement Speaker

Kingman Brewster, Jr., LL.D.\*
Rev. Henri de Lubac, S.J., L.H.D.
Erwin N. Griswold, LL.D.
Rita P. Kelleher, D.Sc.
Most Rev. John J. McEleney, S.J., LL.D.
Cornelius W. Owens, LL.D.
James J. Shea, Sr., LL.D.
Roger J. Traynor, LL.D.

#### 1969

R. Buckminster Fuller, D.F.A.\* Katharine Graham, D.Journ. Philip J. McNiff, L.H.D. Talcott Parsons, D.S.S. A. Philip Randolph, LL.D. Henry Lee Shattuck, D.C.S. Terence Cardinal Cooke, LL.D.

#### 1970

James Edward Allen, Jr., D.Sc.Ed.
Rt. Rev. John Melville Burgess, LL.D.
Joan Ganz Cooney, D.Sc.Ed.
Sterling Dow, L.H.D.
Hartford Nelson Gunn, Jr., L.H.D.
Rev. Bernard Joseph Francis Lonergan, S.J.,
Hist.Phil.D.
Elliot Norton, L.H.D.
Perry Townsend Rathbone, D.F.A.
Earl Warren, D.Sc.L.\*

#### 1971

Walter Jackson Bate, H.D.
Andrew Felton Brimmer, S.S.D.
Rev. Msgr. George William Casey, Litt.D.
Mircea Eliade, R.D.
Eli Goldston, L.L.D.
Elma Lewis, D.F.A.
Michael Joseph Mansfield, LL.D.\*
William James McGill, S.S.D.
Most Rev. Humberto Sousa Medeiros, S.T.D.
Walter George Muelder, D.Sc.T.
Leverett Saltonstall, LL.D.

#### 1972

Mary Ingraham Bunting, D.Sc.
Arthur Fiedler, D.Mus.
Northrop Frye, L.H.D.
John James Griffin, D.C.S.
Sir William Arthur Lewis, L.H.D.
Louis Martin Lyons, D.Journ.
Rev. John Anthony McCarthy, S.J., Litt.D.
Hildegarde Elizabeth Peplau, D.N.S.
Adlai Ewing Stevenson, III, LL.D.\*
Walter Edward Washington, LL.D.

A. J. Antoon, L.H.D. Harold Bloom, L.H.D. Fred J. Borch, D.B.A. Vernon E. Jordan, Jr., LL.D. John George Kemeny, D.Sc.\* Daniel Linehan, S.J., D.Sc. Thomas Philip O'Neill, Jr., LL.D.

#### 1974

Soia Mentschikoff, LL.D.\*
Thomas L. Phillips, D.B.A.
Carl Thomas Rowan, L.H.D.
Thomas Paul Salmon, LL.D.
Sir Ronald Syme, L.H.D.
Henry Bradford Washburn, Jr., L.H.D.

#### 1975

Malnea A. Cass, L.H.D.
The Honorable Silvio O. Conte, LL.D.
John Thomas Dunlop, LL.D.
Rev. Francis J. Gilday, S.J., L.H.D.
Edward Lewis Hirsh, L.H.D.
Paul Ricoeur, L.H.D.\*
Vincent Charles Ziegler, D.B.A.

### Bicentennial Convocation Sept. 28, 1975

Thomas Joseph Galligan, Jr., D.B.A. Oscar Handlin, L.H.D. William J. Harrington, M.D., D.Sc. Edward Hirsch Levi, LL.D. Rev. Michael Patrick Walsh, S.J., L.H.D. Mary Lou Williams, D.A.

#### 1976

Abram Thurlow Collier, D.B.A.
John Hope Franklin, L.H.D.
Rev. Martin Patrick Harney, S.J., H.D.
Mildred Fay Jefferson, D.Sc.
Asa Smallidge Knowles, D.Sc.Ed.
Joseph Francis Maguire, LL.D.
Daniel Patrick Moynihan, LL.D.\*

#### 1977

Rev. Raymond Edward Brown, Litt.D.\* Gerhard D. Bleicken, LL.D. Alice Bourneuf, D.Sc. James F. McDonough, M.D., D.Sc. Maria Tallchief Paschen, D.A. Michael Joseph Walsh, Litt.D.

#### 1978

Bruno Bettelheim, Litt.D.
Rev. Charles F. Donovan, S.J., L.H.D.
Charles D. Ferris, LL.D.
Marvin E. Frankel, LL.D.
John William McDevitt, LL.D.
Leo Perlis, D.S.S.

<sup>\*</sup> Commencement Speaker Source: Secretary of the University

# **Academic Department Locations**

Accounting Department	Fulton 100
Administrative Sciences Department	Fulton 301
Arts and Sciences	Gasson 103
Biology Department	Higgins 321
Center for East Europe, Russia & Asia	Carney 201A
Chemistry Department	Devlin 223B
Classical Studies Department	Carney 122
Computer Sciences Department	Fulton 406
Counselor Education and Counseling	
Psychology Program	McGuinn 314
Early Childhood Program	Campion 200C
Counselors:	
Arts and Sciences	Gasson 108
Education	Campion 301
Management	Fulton 205
Nursing	Cushing 103
Curriculum and Instruction Program:	
Director	Campion 219
Elementary	Campion 307
Media Specialist	Campion 10
Reading Specialist	Campion 312
Science Education	Campion 219
Secondary Education	Campion 115
Economics Department	Carney 132
Education	Campion 100-104A
Educational Administration and Supervision Program	McGuinn 604
Educational Research, Measurement and Evaluation Program	Campion 311
English Department	Carney 446
Evening College	Fulton 317
Finance Department	Fulton 310
Fine Arts Department	Barry Pavilion, Newton Campus
General Management Program	Fulton 214B
Geology and Geophysics Department	Devlin 209
Germanic Studies Department	Carney 325
Graduate Arts and Sciences	McGuinn 221A
Higher Education Program	Campion 214
History Department	Carney 116
History and Philosophy of Education Program	Campion 313
Honor Programs:	•
Arts and Sciences	Gasson 111
Education	Campion 104A
Management	Fulton 100
Law School	Stuart, Newton Campus
Law Department	Fulton 403
Management Institute	Fulton 405
Marketing Department	Fulton 303
Mathematics Department	Carney 317
Music Program	St. Mary's Hall, Newton Campus
Nursing	Cushing 203
Organizational Studies Program	Fulton 216
Philosophy Department	Carney 272
Physics Department	Higgins 355
Political Science Department	McGuinn 200
Psychology Department	McGuinn 349
Institute of Religious Education and	Luana 045
Pastoral Ministry	Lyons 215
Romance Languages and Literatures Department	Carney 333

Slavic and Eastern Languages Department Social Work Graduate School Sociology Department Special Education and Rehabilitation Program Speech Communication and Theatre Summer Session Theology Department

Carney 236
McGuinn 132
McGuinn 416
McGuinn B15
McGuinn 500
McGuinn 401
Carney 418

Source: Registrar

### **Sources**

Admissions Office Alumni Association Controller's Office Dean of Faculties Deans' Offices **Development Office** Dining Department Director of Physical Plant Director of Space Management Director of Sports Information Financial Aid Office Health Services Office Housing Office Office of Research Administration Office of Student Programs and Resources Office of Student Loans and Student Accounts Personnel Office President's Office Registrar Secretary of the University Summer Session Office University Academic Senate University Librarian Vice President, Financial and Business Affairs

### **Bibliography**

AAUP Bulletin – August 1977

"A Guide to the Campus", 1976


Boston College Bulletin-Undergraduate Admissions Information, September, 1978
Boston College Bulletin-University General Catalog, 1977-78 and 1978-79
Boston College Information for New Students, 1977-78
Boston College Student Guide, 1978-79

N.B. Sources are responsible for the accuracy and completeness of data submitted for publication

## **ACADEMIC CALENDAR**

### First Semester

19	78-79		1979-80
Sept.	3-5	Freshman Orientation	Sept. 2-4
Sept.	5-6	Registration for students not pre-registered	Sept. 4-5
Sept.	7	Classes begin	Sept. 5
Sept.	8	Faculty Convocation	Sept. 7
Oct.	9	Columbus Day - No Classes	Oct. 8
		Veteran's Day - No Classes	Nov. 12
Nov.	22	Thanksgiving Holidays begin at noon	Nov. 21
Dec.	11-12	Study Days - No Classes	Dec. 11-12
Dec.	13-19	Term Examinations	Dec. 13-19
Dec.	20-		Dec. 20-
Jan.	15	Holidays	Jan. 11
		Second Semester	
Jan.	16	Classes Begin	Jan. 14
		Martin Luther King Day - No Classes	Jan. 15
Feb.	19-23	Winter Vacation	Feb. 18-22
April	12-16	Holy Thursday - Easter Monday: Easter Recess	April 3-7
April	16	Patriots' Day - No Classes	April 21
April	30- May 1	Study Days - No Classes	April 29-30
May	2-8	Term Examinations	May 1-7
May	21	Monday: Commencement	May 19



.